Network Working Group D. Nash
Request for Comments: 2204 ODETTE
Category: Informational September 1997

ODETTE File Transfer Protocol

Status of this Memo

This memo provides information for the Internet community. It does not specify an Internet standard of any kind. Distribution of this memo is unlimited.

Abstract

This memo describes a file transfer protocol to facilitate electronic data interchange between trading partners.

The protocol, denoted the ODETTE File Transfer Protocol, supports both direct communication between installations and indirect communication via a third party clearing centre. It was developed by the Organisation for Data Exchange by Tele Transmission in Europe to facilitate communication within the European motor industry and is presented here to allow for wider use within the Internet community.

Table of Contents

| 1. | Introduc | ction | 3 |
|----|----------|--|----|
| | 1.1 | - Background | 3 |
| | 1.2 | - Relationship to the original ODETTE Standard | 3 |
| | 1.3 | - General Principles | 3 |
| | 1.4 | - Structure | 4 |
| | 1.5 | - Virtual Files | 4 |
| | 1.6 | - Service Description | 7 |
| 2. | Network | Service (TCP Transport Service) | 7 |
| | 2.1 | - Introduction | 7 |
| | 2.2 | - Service Primitives | 7 |
| | 2.3 | - Port Assignment | 9 |
| 3. | File Tra | ansfer Service | 9 |
| | 3.1 | - Model | 10 |
| | 3.2 | - Session Setup | 11 |
| | 3.3 | - File Transfer | 13 |
| | 3.4 | - Session Take Down | 16 |
| | 3.5 | - Service State Automata | 19 |

Nash Informational [Page 1]

| 4. Protocol Specification 4.1 - Overview 4.2 - Start Session Phase 4.3 - Start File Phase 4.4 - Data Transfer Phase 4.5 - End File Phase 4.6 - End Session Phase 4.7 - Problem Handling | 22 22 22 23 26 27 27 28 | |
|--|--|--|
| 5. Commands and Formats | 28 | |
| 5.1 - Conventions | 28 | |
| 5.2 - Commands | 29 | |
| 5.3 - Command Formats | 29 | |
| 5.4 - Identification Code | 45 | |
| 6. ODETTE-FTP Data Exchange Buffer | 46 | |
| 6.1 - Overview | 46 | |
| 6.2 - Data Exchange Buffer Format | 46 | |
| 6.3 - Buffer Filling Rules | 47 | |
| 0.0 242102 122223 1.4200 | - ' | |
| 7. Stream Transmission Buffer (TCP only) | 47 | |
| 7.1 - Introduction | 47 | |
| 7.2 - Stream Transmission Header Format | 49 | |
| 8. Protocol State Machine | 50 | |
| 8.1 - ODETTE-FTP State Machine | 50 | |
| 8.2 - Error Handling | 50 | |
| 8.3 - States | 51 | |
| 8.4 - Input Events | 53 | |
| 8.5 - Output Events | 54 | |
| 8.6 - Local Variables | 55 | |
| 8.7 - Local Constants | 55 | |
| 8.8 - Session Connection State Table | 56 | |
| 8.9 - Error and Abort State Table | 58 | |
| 8.10 - Speaker State Table 1 | 59 | |
| 8.11 - Speaker State Table 2 | 63 | |
| 8.12 - Listener State Table | 65 | |
| 8.13 - Example | 68 | |
| 9. Security Considerations | 68 | |
| Appendix A Virtual File Mapping Example | 69 | |
| Appendix B ISO 646 Character Subset | 72 | |
| Acknowledgements | 73 | |
| References | 73 | |
| ODETTE Address | | |
| Author's Address | 74 74 | |

1. Introduction

1.1 Background

The ODETTE File Transfer Protocol (ODETTE-FTP) was defined in 1986 by working group four of the Organisation for Data Exchange by Tele Transmission in Europe (ODETTE) to address the electronic data interchange (EDI) requirements of the European automotive industry. It was designed in the spirit of the Open System Interconnection (OSI) model utilising the Network Service provided by the CCITT X25 recommendation.

Over the last ten years ODETTE-FTP has been widely deployed on systems of all sizes from personal computers to large mainframes. As a result of the wide scale deployment of internet technology and the trend towards global business practices, ODETTE has decided to extend the scope of it's file transfer protocol to allow the use of TCP/IP and to make the protocol available to the Internet community.

This memo describes the ODETTE-FTP protocol using the Transmission Control Protocol for it's network service.

1.2 Relationship to the original ODETTE Standard

This memo is an interpretation of version 1.3 of the ODETTE File Transfer Protocol [OFTP]. In the event of any ambiguity between this document and the original ODETTE-FTP, the original shall take precedence.

For ODETTE-FTP on TCP/IP the following sections have been added with respect to the original document.

Section 2 - Network Service

Section 7 - Stream Transmission Buffer Appendix A - Virtual File mapping example

1.3 General Principles

The aim of the ODETTE-FTP is to facilitate the transmission of a file between one or more locations in a way that is independent of the data communication network, system hardware and software environment.

In designing and specifying the protocol, the following factors were considered.

1. The possible differences of size and sophistication (file storage, small and large systems).

- 2. The necessity to work with existing systems (reduce changes to existing products and allow easy implementation).
- 3. Systems of different ages.
- 4. Systems of different manufactures.
- 5. The potential for growth in sophistication (limit impact and avoid changes at other locations).

1.4 Structure

ODETTE-FTP is modelled on the OSI reference model. It is designed to use the Network Service provided by level 3 of the model and provide a File Service to the users. Thus the protocol spans levels 4 to 7 of model.

The description of the ODETTE-FTP contained in this memo is closely related to the original 'X.25' specification of the protocol and in the spirit of the OSI model describes:

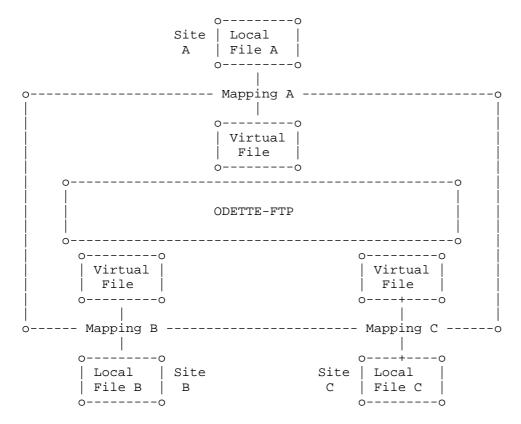
- 1. A File Service provided to a user monitor.
- 2. A protocol for the exchange of information between peer ODETTE-FTP entities.

A major consideration in adapting the protocol to use the Transmission Control Protocol (TCP) was the desire to make no changes to the existing protocol by adding the functionality required to allow implementors to support internet communication with only minor changes to existing ODETTE-FTP engines. To this end an additional header has been added to the start of each exchange buffer to allow the TCP byte stream to be broken up into the discrete exchange buffers expected by the ODETTE-FTP protocol.

1.5 Virtual Files

Information is always exchanged between ODETTE-FTP entities in a standard representation called a Virtual File. This allows data transfer without regard for the nature of the communicating systems.

The mapping of a file between a local and virtual representation will vary from system to system and is not defined here.



A Virtual File is described by a set of attributes identifying and defining the data to be transferred. The main attributes are:

1.5.1 Organisation:

Sequential

Logical records are presented one after another. The ODETTE-FTP must be aware of the record boundaries.

1.5.2 Identification

Dataset Name

Dataset name of the Virtual File being transfered, assigned by bilateral agreement.

Time stamp (HHMMSS)

A file qualifier indicating the time the Virtual File was made available for transmission.

Date stamp (YYMMDD)

A file qualifier indicating the date the Virtual File was made available for transmission.

The Dataset Name, Date and Time attributes are assigned by a Virtual File's Originator and are used to uniquely identify the file. They must not be changed by intermediate locations.

The Date attribute represents the decade and year in a two digit field. Since the ODETTE-FTP only uses this information to identify a particular Virtual File it will continue to operate correctly in the year 2000 and beyond.

The User Monitor may use the Virtual File Date attribute in local processes involving date comparisons and calculations. Any such use falls outside the scope of this protocol and year 2000 handling is a local implementation issue.

1.5.3 Record Format

Four record formats are defined.

Fixed (F)

Each record in the file has the same length.

Variable (V)

The records in the file can have different lengths.

Unstructured (U)

The file contains a stream of data. No structure is defined.

Text File (T)

A Text File is defined as a sequence of ASCII characters, containing no control characters except CR/LF which delimits lines. A line will not have more than 2048 characters.

1.5.4 Restart

ODETTE-FTP can negotiate the restart of an interrupted Virtual File transmission. Fixed and Variable format files are restarted on record boundaries. For Unstructured and Text files the restart position is expressed as a file offset in 1K (1024 octet) blocks. The restart position is always calculated relative to the Virtual File.

1.6 Service Description

ODETTE-FTP provides a file transfer service to a user monitor and in turn uses the Internet transport layer stream service to communicate between peers.

These services are specified in this memo using service primitives grouped into four classes as follows:

Request (RQ) An entity asks the service to do some work.

Indication (IND) A service informs an entity of an event.

Response (RS) An entity responds to an event.

Confirm (CF) A service informs an entity of the response.

Services may be confirmed, using the request, indication, response and confirm primitives, or unconfirmed using just the request and indication primitives.

2. Network Service (TCP Transport Service)

2.1 Introduction

ODETTE-FTP peer entities communicate with each other via the OSI Network Service or the Transmission Control Protocol Transport Service [TCP]. This is described by service primitives representing request, indication, response and confirmation actions.

For the internet environment, the service primitives mentioned below for the Network Service have to be mapped to the respective Transport Service primitives. This section describes the network service primitives used by ODETTE-FTP and their relationship to the TCP interface. In practice the local transport service application programming interface will be used to access the TCP service.

2.2 Service Primitives

All Network primitives can be directly mapped to the respective Transport primitives when using TCP.

2.2.1 Network Connection

N_CON_RQ -----> N_CON_IND N_CON_CF <----- N_CON_RS

This describes the setup of a connection. The requesting ODETTE-FTP peer uses the N_CON_RQ primitive to request an active OPEN of a connection to a peer ODETTE-FTP, the Responder, which has previously requested a passive OPEN. The Responder is notified of the incoming connection via N_CON_IND and accepts it with N_CON_RS. The requester is notified of the completion of it's OPEN request upon receipt of _CON_CF.

Parameters

| Request | Indication | Response | Confirmation |
|------------|------------|----------|--------------|
| | | | |
| Dest addr> | same | same | same |

2.2.2 Network Data

N_DATA_RQ ----> N_DATA_IND

Data exchange is an unconfirmed service. The Requester passes data for transmission to the network service via the N_DATA_RQ primitive. The Responder is notified of the availability of data via N_DATA_IND. In practice the notification and receipt of data may be combined, such as by the return from a blocking read from the network socket.

Parameters

| Request | Indication |
|---------|------------|
| | |
| Data> | same |

2.2.3 Network Disconnection

N_DISC_RQ -----> N_DISC_IND

An ODETTE-FTP requests the termination of a connection with the N_DISC_RQ service primitive. It's peer is notified of the CLOSE by a N_DISC_IND event. It is recognised that each peer must issue a N_DISC_RQ primitive to complete the TCP symmetric close procedure.

2.2.4 Network Reset

----> N_RST_IND

An ODETTE-FTP entity is notified of a network error by a N_RST_IND event. It should be noted that N_RST_IND would also be generated by a peer RESETTING the connection, but this is ignored here as N_RST_RQ is never sent to the Network Service by ODETTE-FTP.

2.3 Port Assignment

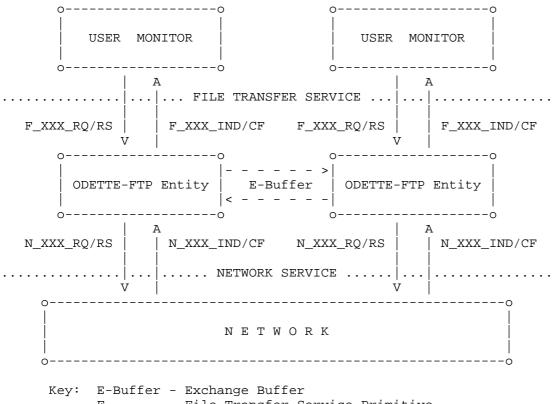
A ODETTE-FTP requester will select a suitable local port.

The responding ODETTE-FTP will listen for connections on Registered Port 3305, the service name is 'odette-ftp'.

3. File Transfer Service

The File Transfer Service describes the services offered by an ODETTE-FTP Entity to it's User Monitor. The implementation of the service primitives is a local matter.

3.1 Model



F_ - File Transfer Service Primitive
N_ - Network Service Primitive

3.2 Session Setup

3.2.1 Session Connection Service



Parameters

| Request | Indication | Response | Confirm |
|-------------------|------------|-----------|---------|
| | | | |
| called-address -> | same | | |
| calling-address-> | same | | |
| ID1> | same | ID2> | same |
| PSW1> | same | PSW2> | same |
| mode1> | mode2> | mode3> | same |
| restart1> | same> | restart2> | same |
| | | | |

Mode

Specifies the file transfer capabilities of the entity sending or receiving a F_CONNECT primitive for the duration of the session.

Value:

Sender-Only The entity can only send files. Receiver-Only The entity can only receive files.

Both The entity can both send and receive files.

Both

Negotiation:

Sender-Only Not negotiable. Receiver-Only Not negotiable.

Can be negotiated down to Sender-Only or

Receiver-Only by the User Monitor or the

ODETTE-FTP entity.

| Request | Indication | Response | Confirm |
|----------------|-----------------------------|-----------------------------------|---------------|
| Sender-only> | Receiver-only> | Receiver-only> | Sender-only |
| Receiver-only> | Sender-only> | Sender-only> | Receiver-only |
| Both> | | Both> Receiver-only> Sender-only> | Sender-only |
| | Receiver-only> Sender-only> | - | _ |

Restart

Specifies the file transfer restart capabilities of the User Monitor.

Value:

Negotiation:

```
Indication Response Confirm
Request
______
restart = Y ----> restart = Y --+-> restart = Y ----> restart = Y
              or +-> restart = N ----> restart = N
restart = N ----> restart = N ----> restart = N
_____
```

3.3 File Transfer

3.3.1 File Opening

Parameters:

| Request | Ind. | RS(+) | CF(+) | RS(-) | CF(-) |
|---------------|--------|----------------|-------|---------------|-------|
| | | | | | |
| file-name> | same | | | | |
| date-time> | same | | | | |
| destination> | same | | | | |
| originator> | same | | | | |
| rec-format> | same | | | | |
| rec-size> | same | | | | |
| file-size> | same | | | | |
| restart-pos1> | same-> | restart-pos2-> | same | | |
| | | | | cause> | same |
| | | | | retry-later-> | same |
| | | | | | |

Notes:

- 1. Retry-later has values "Y" or "N". 2. Cause is the reason for refusing the transfer (1, ..., 13, 99). 3. Restart-posl not equal 0 is only valid if restart has been agreed
 - during initial negotiation.
- 4. Restart-pos2 is less than or equal to restart-pos1.

3.3.2 Data Regime

Notes:

- 1. The data format within a F_DATA primitive is locally defined.
- 2. The File Transfer service may have to provide a flow control $\$ mechanism to regulate the flow of F_DATA primitives.

3.3.3 File Closing

Parameters

| Request | Ind | RS(+) | CF(+) | RS(-) | CF(-) |
|-------------|------|------------|-----------|--------|-------|
| | | | | | |
| rec-count> | same | | | | |
| unit-count> | same | | | | |
| | | Speaker=Y> | - | | |
| | | Speaker=N> | Speaker=Y | | |
| | | | | cause> | same |
| | | | | | |

In a positive Close File response (F_CLOSE_FILE_RS(+)) the current Speaker may either:

1. Set Speaker to "Yes" and become the Speaker. 2. Set Speaker to "No" and remain the Listener.

The File Transfer service will ensure that the setting of the speaker parameter is consistent with the capabilities of the peer user.

The turn is never exchanged in the case of a negative response or confirmation.

Only the Speaker is allowed to issue F_XXX_FILE_RQ primitives.

3.3.4 Exchanging the Turn

3.3.4.1 Initial Turn (First Speaker)

The Initiator becomes the first Speaker at the end of the Session Setup (F_CONNECT_CF received by Initiator and F_CONNECT_RS sent by Responder).

3.3.4.2 Following Turns

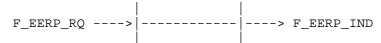
Rules:

- 1. At each unsuccessful End of File the turn is not exchanged.
- 2. At each successful End of File the turn is exchanged if requested by the Listener:

- The current Listener receives F_CLOSE_FILE_IND
 (Speaker = choice).
- If the Listener answers F_CLOSE_FILE_RS(Speaker = YES), it becomes Speaker, the Speaker receives F_CLOSE_FILE_CF (Speaker = NO) and becomes Listener.
- If the Listener answers F_CLOSE_FILE_RS(Speaker = NO), it remains Listener, and the Speaker receives F_CLOSE_FILE_CF (Speaker = YES) and remains Speaker.
- 3. The Speaker can issue a Change Direction request (F_CD_RQ) to become the Listener. The Listener receives a Change Direction indication (F_CD_IND) and becomes the Speaker.
- 4. In order to prevent loops of F_CD_RQ/IND, it is an error to send F_CD_RQ immediately after having received a F_CD_IND.

3.3.5 End to End Response

This service is initiated by the current Speaker (if there is no file transfer in progress) to send an End-to-End response from the final destination to the originator of a file.



Parameters

| Request | Indication |
|--------------|------------|
| | |
| filename> | same |
| date> | same |
| time> | same |
| destination> | same |
| originator> | same |
| | |

Relationship with Turn:

- Only the Speaker may send an End to End Response request.
- Invoking the EERP service does not change the turn.
- If a F_CD_IND has been received just before F_EERP_RQ is issued, this results in leaving the special condition created by the reception of F_CD_IND; i.e. while it was possible to issue F_RELEASE_RQ and not possible to issue F_CD_RQ just after the

reception of F_CD_IND, after having issued F_EERP_RQ the normal Speaker status is entered again (F_CD_RQ valid, but F_RELEASE_RQ not valid).

3.4 Session Take Down

3.4.1 Normal Close

Parameters

Request Indication
-----reason = normal -----> ----

The Release service can only be initiated by the Speaker.

The Speaker can only issue a Release request ($F_RELEASE_RQ$) just after receiving an unsolicited Change Direction indication (F_CD_IND). This ensures that the other partner doesn't want to send any more files in this session.

Peer ODETTE-FTP entities action a normal session release by specifying Reason = Normal in an End Session (ESID) command.

3.4.2 Abnormal close

Parameters

Request Indication

reason = error value --> same (or equivalent)

AO (Abort Origin) = (L)ocal or (D)istant

Abnormal session release can be initiated by either the Speaker or the Listener and also by the user or provider.

Abnormal session release can occur at any time within the session.


Peer ODETTE-FTP entities action an abnormal session release by specifying Reason = Error-value in an End Session (ESID) command.

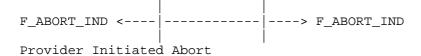
The abnormal session release deals with the following types of error:

- 1. The service provider will initiate an abnormal release in the following cases:
 - 1. Protocol error, 2. Failure of the Start Session (SSID) negotiation, 3. Command not recognised, 4. Exchange buffer size error, 5. Resources not available, 6. Other unspecified abort code (with "REASON" = unspecified).
- 2. The User Monitor will initiate an abnormal release in the following cases:
 - 1. Local site emergency close down, 2. Resources not available, 3. Other unspecified abort code (with "REASON" = unspecified).

Other error types may be handled by an abort of the connection.

3.4.3 Abort





Parameters

| Request | Indication |
|---------|---|
| | R (Reason): specified or unspecified AO (Abort Origin): (L)ocal or (D)istant |
| | |

The Abort service may be invoked by either entity at any time.

The service provider may initiate an abort in case of error detection.

3.4.4 Explanation of Session Take Down Services

| User | OFTP | Network | OFTP | User |
|------|------|---------|------|------|
| | | | | |

1. Normal Release

| F_RELEASE_RQ | | ESID(R=normal) | | F_RELEASE_IND |
|--------------|-------|---|----|---------------|
| * | -> == | ======================================= | => | > |
| (R=normal) | | | İ | |

2. User Initiated Abnormal Release

| F_RELEASE_RQ | | ESID(R=error) | | F_ABORT_IND |
|-----------------|-------|---|------|----------------|
| * | -> == | ======================================= | => - | > |
| (R=error value) | | | | (R=error,AO=D) |

| User | OFTP | Network | OFTP | User |
|------|------|---------|------|------|
| | | | | |
| | | | | |

3. Provider Initiated Abnormal Release

4. User Initiated Connection Abort

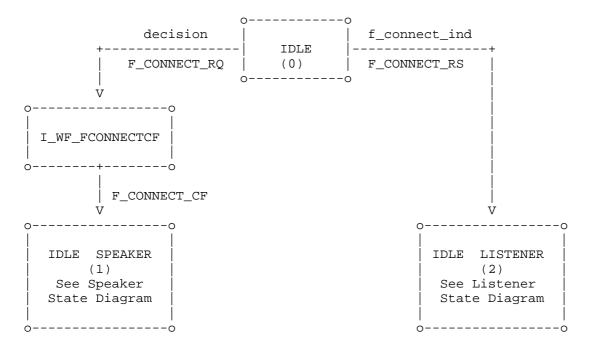
5. Provider Initiated Connection Abort

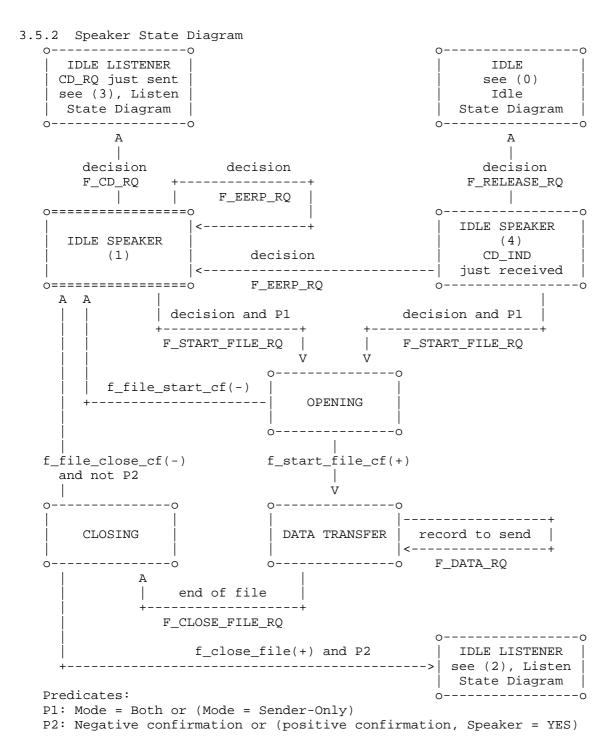
Key: * Origin of command flow
F_ ---> File Transfer Service primitive
N_ ---> Network Service primitive
===> ODETTE-FTP (OFTP) protocol message

3.5 Service State Automata

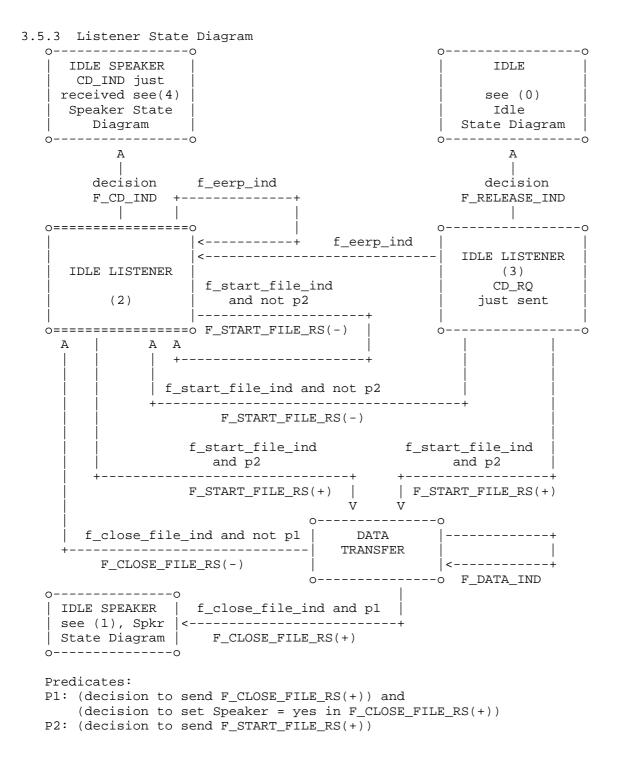
This state automata defines the service as viewed by the User Monitor. Events causing a state transition are shown in lower case and the resulting action in upper case where appropriate.

3.5.1 Idle State Diagram





Nash Informational [Page 20]



4. Protocol Specification

4.1 Overview

The ODETTE-FTP protocol is divided into five operating phases.

Start Session Start File Data Transfer End File End Session

After the End File phase an ODETTE-FTP entity may enter a new Start File phase or terminate the session via the End Session phase.

ODETTE-FTP peers communicate by sending and receiving messages in Exchange Buffers via the Network Service. Each Exchange Buffer contains one of the following commands.

```
SSRM Start Session Ready Message
SSID Start Session
SFID Start File
SFPA Start File Positive Answer
SFNA Start File Negative Answer
DATA Data
CDT Set Credit
EFID End File
EFPA End File Positive Answer
EFNA End File Negative Answer
EFNA End File Negative Answer
ESID End Session
CD Change Direction
EERP End to End Response
RTR Ready To Receive
```

The remainder of this section describes the protocol flows. Section five details the command formats.

4.2 Start Session Phase

The Start Session phase is entered immediately after the network connection has been established.

4.2.1 Entity Definition

The ODETTE-FTP entity that took the initiative to establish the network connection becomes the Initiator. It's peer becomes the Responder.

4.2.2 Protocol Sequence

The first message must be sent by the Responder.

| 1. | Initiator | <ssrm respond<="" th=""><th>er Ready Message</th></ssrm> | er Ready Message |
|----|-----------|--|------------------|
| | | SSID> | Identification |
| | | < | Identification |

4.3 Start File Phase

4.3.1 Entity Definition

The Initiator from the Start Session phase is designated the Speaker while the Responder becomes the Listener. The roles are reversed by the Speaker sending a Change Direction command to the Listener.

4.3.2 Protocol Sequence

Note: The User Monitor should take steps to prevent a loop situation occurring.

4.3.3 Restart Facilities

The Start File command includes a count allowing the restart of an interrupted transmission to be negotiated. If restart facilities are not available the restart count must be set to zero. The sender will start with the lowest record count + 1.

4.3.4 Broadcast Facilities

The destination in a Start File command can be specified as follows.

1. An explicitly defined destination.

2. A group destination that allows an intermediate location to broadcast the Virtual File to multiple destinations.

The Listener will send a negative answer to the Speaker when the destination is not known.

4.3.5 Priority

The prioritisation of files for transmission is left to the local implementation. To allow some flexibility, a change direction mechanism is available in the End File phase.

4.3.6 End To End Response (EERP)

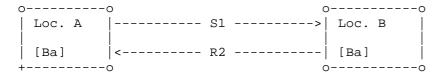
The End to End Response (EERP) command notifies the originator of a Virtual File that it has been successfully delivered to it's final destination. This allows the originator to perform house keeping tasks such as deleting copies of the delivered data.

A Response Command must be sent from the location performing the final processing or distribution of the data to the originator. The Response is mandatory and may be sent in the same or in any subsequent session.

When an intermediate location broadcasts or distributes a Virtual File it must receive a Response command from all the locations to which it forwarded the data before sending it's own Response. This ensures that the Response received by the Virtual File's originator accounts for all the destination locations. An intermediate location therefore needs to track the status of files it processes over time.

Example: Point to Point

Location A sends file Ba to Location B which will send an EERP to location A after it successfully receives the file.



Key:

S - File Transfer R - Response EERP [Ba] - File for B from A

Example: Data distribution

Location A sends a Virtual File containing data for distribution to locations B and C via clearing centres E1 and E2. Clearing centre E1 must wait for a response from E2 (for file Ba) and location C before it sends it's response, R8, to location A. Clearing centre E2 can only send response R7 to E1 when location B acknowledges file Ba with response R6.

Example: Data collection

Locations A and B send files Ca and Cb to clearing centre El which forwards both files to location C in a single Virtual File. When it receives response R4 from C, clearing centre El sends response R5 to location A and R6 to location B.

4.3.7 Ready To Receive Command (RTR)

In order to avoid congestion between two adjacent nodes caused by a continuous flow of EERP's, a Ready To Receive (RTR) command is provided. The RTR acts as an EERP acknowledgement for flow control but has no end-to-end significance.

| Speaker | EERP> Listener | End to End Response |
|---------|----------------|---------------------|
| | < RTR | Ready to Receive |
| | EERP> | End to End Response |
| | < RTR | Ready to Receive |
| | SFID> | Start File |
| | or | |
| | CD> | Exchange the turn |

After sending an EERP, the Speaker must wait for an RTR before sending any other commands.

4.4 Data Transfer Phase

Virtual File data flows from the Speaker to the Listener during the Data Transfer phase which is entered after the Start File phase.

4.4.1 Protocol Sequence

To avoid congestion at the protocol level a flow control mechanism is provided via the Credit (CDT) command.

A Credit limit is negotiated in the Start Session phase, this represents the number of Data Exchange Buffers that the Speaker may send before it is obliged to wait for a Credit command from the Listener.

The available credit is initially set to the negotiated value by the Start File positive answer, which acts as an implicit Credit command. The Speaker decreases the available credit count by one for each data buffer sent to the Listener.

When the available credit is exhausted, the Speaker must wait for a Credit command from the Listener otherwise a protocol error will occur and the session will be aborted.

The Listener should endeavour to send the Credit command without delay to prevent the Speaker blocking.

2. If the Credit Value is set to 2

| Speaker | Data> Listener | Start File |
|---------|----------------|------------|
| | Data> | |
| | < CDT | Set Credit |
| | Data> | |
| | EFTD> | End File |

4.5 End File Phase

4.5.1 Protocol Sequence

The Speaker notifies the Listener that it has finished sending a Virtual File by sending an End File (EFID) command. The Listener replies with a positive or negative End File command and has the option to request a Change Direction command from the Speaker.

| 1. Speaker | EFID> Listener | End File |
|------------|----------------|------------|
| | < EFPA | Answer YES |

| 2. | Speaker | EFID> | Listener | End File |
|----|----------|------------------------|----------|---------------------|
| | | < EFPA | | Answer YES + CD |
| | | CD> | | Change Direction |
| | Listener | < EERP | Speaker | End to End Response |
| | | RTR -> | | Ready to Receive |
| | | Go to Start File Phase | 9 | |

| 3. | Speaker | EFID> Listener | End File |
|----|---------|----------------|-----------|
| | | < EFNA | Answer NO |

4.6 End Session Phase

4.6.1 Protocol Sequence

The Speaker terminates the session by sending an End Session (ESID) command.

| 1. | Speaker | EFID> | Listener | End File |
|----|----------|--------|----------|------------------|
| | | < EFPA | | Answer YES |
| | | CD> | | Change Direction |
| | Listener | < ESID | Speaker | End Session |

4.7 Problem Handling

Error detection and handling should be done as close as possible to the problem. This aids problem determination and correction. Each layer of the reference model is responsible for it's own error handling.

ODETTE-FTP can detect protocol errors through the construction of it's state machine, and uses activity timers to detect session hang conditions. These mechanisms are separate from the End to End controls.

4.7.1 Protocol Errors

If a protocol error occurs the session will be terminated and application activity aborted. Both locations enter the IDLE state.

4.7.2 Timers

To protect against application and network hang conditions ODETTE-FTP uses activity timers for all situations where a response is required. The timers and actions to be taken if they expire are described in section 8, the Protocol State Machine.

4.7.3 Clearing Centres

The use of clearing centres introduces the possibility of errors occurring as a result of data processing activities within the centre. Such errors are not directly related to ODETTE-FTP or the communication network and are therefore outside the scope of this specification.

5. Commands and Formats

ODETTE-FTP entities communicate via Exchange Buffers. The Command Exchange Buffers are described below. Virtual File data is carried in Data Exchange Buffers which are described in Section 6.

5.1 Conventions

5.1.1 Representation unit:

The basic unit of information is an octet, containing eight bits.

5.1.2 Values and Characters:

The ISO 646 IRV 7-bit coded character set [ISO-646] is used to encode constants and strings within command exchange buffers.

5.2 Commands

A Command Exchange Buffer contains a single command starting at the beginning of the buffer. Commands and data are never mixed within an Exchange Buffer. Each command has a fixed length and can not be compressed.

Components:

1. Command identifier:

The first octet of an Exchange Buffer is the Command Identifier and defines the format of the buffer.

2. Parameter(s):

Command parameters are stored in fixed fields within a Command Exchange Buffer. All values are required.

5.3 Command Formats

The ODETTE-FTP commands are described below using the following definitions.

Position (Pos.)

Field offset within the command exchange buffer, relative to a zero origin.

Field

The name of the field.

Description

A description of the field.

Format

- F A field containing fixed values. All allowable values for the field are enumerated in the command definition.
- A field with variable values within a defined range. For example the SFIDFSIZ field may contain any integer value between 0000000 and 99999999.
- X(n) An alphanumeric field of length n octets.

9(n) - A numeric field of length n octets.

All attributes are in character format.

A String contains alphanumeric characters from the following set:

The numerals: The upper case letters: A to Z

The following special set: / - . & () space.

Space is not allowed as an embedded character.

Numeric fields are always right justified and left padding with zeros must be done when needed.

5.3.1 SSRM - Start Session Ready Message

| |) | SSRM | Start Session Ready Message | |
|--|------------------|------------------------------|--|-------------------------------------|
| | | Start Sess | ion Phase Initiator < Responder | |
| | Pos | Field | Description | Format |
| | 0 1 18 | SSRMCMD SSRMMSG SSRMCR | SSRM Command, 'I' Ready Message, 'ODETTE FTP READY ' Carriage Return | F X(1) F X(17) F X(1) |

SSRMCMD Command Code Character

Value: 'I' SSRM Command identifier.

SSRMMSG Ready Message String(17)

Value: 'ODETTE FTP READY '

SSRMCR Carriage Return Character

Value: Character with hex value 'OD' or '8D'.

5.3.2 SSID - Start Session

| 0 | SSID | Start Session | 0 |
|---|--|---|---|
| | Start Sessi | ion Phase Initiator <> Responder | |
| Pos | Field | Description | Format |
| 0 1 2 27 35 40 41 42 43 44 47 52 | SSIDCMD SSIDLEV SSIDCODE SSIDPSWD SSIDSDEB SSIDSR SSIDCMPR SSIDREST SSIDSPEC SSIDCRED SSIDCRED SSIDRSV1 SSIDUSER | SSID Command 'X' Protocol Release Level Initiator's Identification Code Initiator's Password Exchange Buffer Size Send / Receive Capabilities (S/R/B) Compression Indicator (Y/N) Restart Indicator (Y/N) Special Logic Indicator (N) Credit Reserved User Data | F X(1) F 9(1) V X(25) V X(8) V 9(5) F X(1) F X(1) F X(1) F X(1) F X(1) V 9(3) F X(5) V X(8) |
| 60 | SSIDCR | Carriage Return | F X(1) |

SSIDCMD Command Code Character

Value: 'X' SSID Command identifier.

SSIDLEV Protocol Release Level Numeric(1)

Value: '1' ODETTE-FTP protocol release level 1.

Future release levels will have higher numbers. The protocol release level is negotiable, with the lowest level being selected.

SSIDCODE Initiator's Identification Code String(25)

Format: See Identification Code (Section 5.4)

Uniquely identifies the Initiator (sender) participating in the ODETTE-FTP session.

SSIDPSWD Password String(8)

> Key to authenticate the sender. Assigned by bilateral agreement.

Informational [Page 31] Nash

SSIDSDEB Exchange Buffer Size

Numeric(5)

Minimum: 128
Maximum: 99999

The length, in octets, of the largest Exchange Buffer that can be accepted by the location. The length includes the command octet but does not include the Stream Transmission Header.

After negotiation the smallest size will be selected.

SSIDSR Send / Receive Capabilities

Character

Value: 'S' Location can only send files.

'R' Location can only receive files.

'B' Location can both send and receive files.

Sending and receiving will be serialised during the session, so parallel sessions will not take place.

An error occurs if adjacent locations both specify the send or receive capability.

SSIDCMPR Compression Indication

Character

Value: 'Y' The location can handle compressed data.

 ${\rm 'N'}\,{\rm }$ The location can not handle compressed data.

Compression is only used if supported by both locations. The compression mechanism is described in Section 6.2

SSIDREST Restart Indication

Character

Value: 'Y' The location can handle the restart of a partially transmitted file.

'N' The location can not restart a file.

SSIDSPEC Special Logic Indication

Character

Value: 'N' Only valid value for TCP.

The Special Logic extensions are only useful in an $\rm X.25$ environment and are not supported for TCP/IP.

SSIDCRED Credit Numeric(3)

Maximum: 999

The number of consecutive Data Exchange Buffers sent by the Speaker before it must wait for a Credit (CDT) command from the Listener.

The credit value is only applied to Data flow in the Data Transfer phase.

The Speaker's available credit is initialised to SSIDCRED when it receives a Start File Positive Answer (SFPA) command from the Listener. It is zeroed by the End File (EFID) command.

After negotiation, the smallest size must be selected in the answer of the Responder, otherwise a protocol error will abort the session.

Negotiation of the "credit-window-size" parameter.

Window Size m -- SSID ------> <----- SSID -- Window Size n (n less or equal m)

Note: negotiated value will be "n".

SSIDRSV1 Reserved String(5)

This field is reserved for future use.

SSIDUSER User Data String(8)

May be used by the ODETTE-FTP in any way. If unused it should be initialised to spaces. It is expected that a bilateral agreement exists as to the meaning of the data.

SSIDCR Carriage Return Character

Value: Character with hex value 'OD' or '8D'.

Nash Informational [Page 33]

5.3.3 SFID - Start File

|) | SFID | Start File | c |
|------------|------------|-----------------------------------|---------|
| | Start File | Phase Speaker> Listener | |
| Pos | Field | Description | Format |
| | SFIDCMD | SFID Command, 'H' | F X(1) |
| 1 | SFIDDSN | Virtual File Dataset Name | V X(26) |
| 27 | SFIDRSV1 | Reserved | F X(9) |
| 36 | SFIDDATE | Virtual File Date stamp, (YYMMDD) | V X(6) |
| 42 | SFIDTIME | Virtual File Time stamp, (HHMMSS) | V X(6) |
| 48 | SFIDUSER | User Data | V X(8) |
| 56 | SFIDDEST | Destination | V X(25) |
| 81 | SFIDORIG | Originator | V X(25) |
| 106 | SFIDFMT | File Format, (F/V/U/T) | F X(1) |
| 107 | SFIDLRECL | Maximum Record Size | V 9(5) |
| 112 | SFIDFSIZ | File Size, 1K blocks | V 9(7) |
| 119 | SFIDREST | Restart Position | V 9(9) |
|) | | | · |

SFIDCMD Command Code Character

Value: 'H' SFID Command identifier.

SFIDDSN Virtual File Dataset Name

String(26)

Dataset name of the Virtual File being transferred, assigned by bilateral agreement.

No general structure is defined for this attribute.

See Virtual Files - Identification (Section 1.5.2)

SFIDRSV1 Reserved

String(9)

This field is reserved for future use.

SFIDDATE Virtual File Date stamp

String(6)

Format: 'YYMMDD' 6 decimal digits representing the year, month and day respectively [ISO-8601].

Date stamp assigned by the Virtual File's Originator indicating when the file was made available for transmission.

See Virtual Files - Identification (Section 1.5.2)

Nash Informational [Page 34]

SFIDTIME Virtual File Time stamp

String(6)

Format: 'HHMMSS' 6 decimal digits representing hours, minutes and seconds respectively [ISO-8601].

Time stamp assigned by the Virtual File's Originator indicating when the file was made available for transmission.

See Virtual Files - Identification (Section 1.5.2)

SFIDUSER User Data

String(8)

May be used by the ODETTE-FTP in any way. If unused it should be initialised to spaces. It is expected that a bilateral agreement exists as to the meaning of the data.

SFIDDEST Destination

String(25)

Format: See Identification Code (Section 5.4)

The Final Recipient of the Virtual File.

This is the location that will look into the Virtual File content and perform mapping functions. It is also the location that creates the End to End Response (EERP) command for the received file.

SFIDORIG Originator

String(25)

Format: See Identification Code (Section 5.4)

Originator of the Virtual File.

It is the location that created (mapped) the data for

transmission.

SFIDFMT File Format

Character

Value: 'F' Fixed format binary file.

'V' Variable format binary file.

'U' Unstructured binary file.

'T' Text

Virtual File format. Used to calculate the restart position. (Section 1.5.3)

Nash Informational [Page 35]

SFIDLRECL Maximum Record Size

Numeric(5)

Maximum: 99999

Length in octets of the longest logical record which may be transferred to a location. Only user data is included.

If SFIDFMT is 'T' or 'U' then this attribute must be set to '00000'.

SFIDFSIZ File Size Numeric(7)

Maximum: 9999999

Space in 1K (1024 octet) blocks required at the Originator location to store the Virtual File.

This parameter is intended to provide only a good estimate of the Virtual File size.

SFIDREST Restart Position Numeric(9)

Maximum: 999999999

Virtual File restart position.

The count represents the:

- Record Number if SSIDFMT is 'F' or 'V'.
- File offset in 1K (1024 octet) blocks if SSIDFMT is 'U' or 'T'.

The count will express the transmitted user data (i.e. before compression, header not included).

After negotiation between adjacent locations, retransmission will start at the lowest value.

5.3.4 SFPA - Start File Positive Answer

| 0 | , — — — — — | SFPA | Start File Pos | itive Answer | o |
|---|----------------------------|---------------------|-------------------------------|--------------------|--------------------|
| | Start File Phase | | Phase | Speaker < Listener | |
| | Pos | Field | Description | | Format |
| | 0 | SFPACMD SFPAACNT | SFPA Command, Answer Count | '2' | F X(1) V 9(9) |

SFPACMD Command Code

Character

Value: '2' SFPA Command identifier.

SFPAACNT Answer Count

Numeric(9)

The Listener must enter a count lower or equal to the restart count specified by the Speaker in the Start File (SFID) command. The count expresses the received user data. If restart facilities are not available, a count of zero must be specified.

5.3.5 SFNA - Start File Negative Answer

| | S: | SFNA Start File Negative Answer | | | | |
|-----|------------------------------|---------------------------------|---|--------------------|--------------------------------|--|
| | Start File Phase | | | Speaker < Listener | | |
| Pos | 1 SFNAREAS Answer Reason | | Description | | Format | |
| | | | SFNA Command, Answer Reason Retry Indicator | | F X(1) F 9(2) F X(1) | |

SFNACMD Command Code

Character

Value: '3' SFNA Command identifier.

SFNAREAS Answer Reason

Numeric(2)

Value: '01' Invalid filename.

- '02' Invalid destination.
- '03' Invalid origin.
- '04' Storage record format not supported.
- '05' Maximum record length not supported.
- '06' File size is too big.
- '10' Invalid record count.
- '11' Invalid byte count.
- '12' Access method failure.
- '13' Duplicate file.
- '99' Unspecified reason.

Reason why transmission can not proceed.

SFNARRTR Retry Indicator

Character

Value: 'N' Transmission should not be retried.

'Y' The transmission may be retried latter.

This parameter is used to advise the Speaker if it should retry at a latter point in time due to a temporary condition at the Listener site, such as a lack of storage space. It should be used in conjunction with the Answer Reason code (SFNAREAS).

An invalid file name error code may be the consequence of a problem in the mapping of the Virtual File on to a real file. Such problems cannot always be resolved immediately. It it therefore recommended that when a SFNA with Retry = Y is received the User Monitor attempts to retransmit the relevant file in a subsequent session.

5.3.6 DATA - Data Exchange Buffer

| |) | DATA | | |
|--|-------|----------------------|---|----------------------|
| | | Data Transf | | |
| | Pos | Field | Description | Format |
| | 0 1 | DATACMD DATABUF | DATA Command, 'D' Data Exchange Buffer payload | F X(1) V X(n) |

DATACMD Command Code

Character

Value: 'D' DATA Command identifier.

DATABUF Data Exchange Buffer payload

String(n)

Variable length buffer containing the data payload. The Data Exchange Buffer is described in Section 6.

5.3.7 CDT - Set Credit

|) | CDT | Set Credit | 0 |
|-------------------|-------------------|------------------------------|-----------------|
| | Data Transf | er Phase Speaker < Listener | |
| Pos + | Field | Description | Format |
| 0 | CDTCMD CDTRSV1 | CDT Command, 'C' Reserved | F X(1) F X(2) |

CDTCMD Command Code

Character

Value: 'C' CDT Command identifier.

CDTRSV1 Reserved

String(2)

This field is reserved for future use.

5.3.8 EFID - End File

| ' | EFID | End File | | |
|------------------|---------------------------------|---|-------------------|---------------------------------|
| | End File Phase | | Speaker> Listener | |
| Pos | Field | Description | | Format |
| 0 1 10 | EFIDCMD EFIDRCNT EFIDUCNT | EFID Command, Record Count Unit Count | 'T' | F X(1) V 9(9) V 9(12) |

EFIDCMD Command Code

Character

Value: 'T' EFID Command identifier.

EFIDRCNT Record Count

Numeric(9)

Maximum: 999999999

For SSIDFMT $^{\prime}\text{F}^{\prime}$ or $^{\prime}\text{V}^{\prime}$ the exact record count.

For SSIDFMT 'U' or 'T' zeros.

The count will express the real size of the file (before compression, header not included). The total count is always used, even during restart processing.

EFIDUCNT Unit Count Numeric(12)

Maximum: 999999999999

Exact number of units (octets) transmitted.

The count will express the real size of the file. The total count is always used, even during restart processing.

5.3.9 EFPA - End File Positive Answer

| |) | | | | | |
|--|----------|-----------------------------------|---|----------------------|--|--|
| | | End File Phase Speaker < Listener | | | | |
| | Pos | Field | Description | Format | | |
| | 0 1 | EFPACMD EFPACD | EFPA Command, '4' Change Direction Indicator, (Y/N) | F X(1) F X(1) | | |

EFPACMD Command Code

Character

Value: '4' EFPA Command identifier.

EFPACD Change Direction Indicator

Character

Value: 'N' Change direction not requested.

'Y' Change direction requested.

This parameter allows the Listener to request a Change Direction (CD) command from the Speaker.

5.3.10 EFNA - End File Negative Answer

| EFNA End File Negative Answer | | | | | 0 | 1 |
|-------------------------------|----------------|---------------------|--------------------------------|--------------------|--------------|---|
| | | End File Phase | | Speaker < Listener | | |
| | Pos | Field | Description | | Format | |
| | 0 1 | EFNACMD EFNAREAS | EFNA Command, Answer Reason | ·5· | F X(1) |) |

Informational [Page 40] Nash

EFNACMD Command Code Character

Value: '5' EFNA Command identifier.

EFNAREAS Answer Reason Numeric(2)

Value: '01' Invalid filename.

- '02' Invalid destination.
- '03' Invalid origin.
- '04' Storage record format not supported.
- '05' Maximum record length not supported.
- '06' File size is too big.
- '10' Invalid record count.
- '11' Invalid byte count.
- '12' Access method failure.
- '13' Duplicate file.
- '99' Unspecified reason.

Reason why transmission can not proceed.

5.3.11 ESID - End Session

| 0 | | ESID | End Session | |
|---|-----------|-----------------------------------|---|------------------------------------|
| | | End Session | Phase Speaker> I | Listener |
| | Pos | Field | Description | Format |
| | 0 1 3 | ESIDCMD ESIDREAS ESIDCR | ESID Command, 'F' Reason Code Carriage Return | F X(1) F 9(2) F X(1) |

ESIDCMD Command Code

Character

Value: 'F' ESID Command identifier.

ESIDREAS Reason Code

Numeric(2)

Value '00' Normal session termination

'01' Command not recognised

An Exchange Buffer contains an invalid command code (1st octet of the buffer).

Informational [Page 41] Nash

'02' Protocol violation

An Exchange Buffer contains an invalid command for the current state of the receiver.

'03' User code not known

A Start Session (SSID) command contains an unknown or invalid Identification Code.

'04' Invalid password

A Start Session (SSID) command contained an invalid password.

'05' Local site emergency close down

The local site has entered an emergency close down mode. Communications are being forcibly terminated.

'06' Command contained invalid data

A field within a Command Exchange buffer contains invalid data.

'07' Exchange Buffer size error

The length of the Exchange Buffer as determined by the Stream Transmission Header is different to the length implied by the Command Code.

'08' Resources not available

The request for connection has been denied due to a resource shortage. The connection attempt should be retried later.

- '09' Time out
- '10' Mode or capabilities incompatible
- '99' Unspecified Abort code

An error was detected for which no specific code is defined.

ESIDCR Carriage Return

Character

Value: Character with hex value 'OD' or '8D'.

5.3.12 CD - Change Direction

|) | CD | Change Direc | tion | | | | -0 |
|-----|--|--------------|---------|---|-----------------------------------|--------|----|
| | Start File End File Ph End Session | nase | Speaker | > | Listener Listener Responder | | |
| Pos | Field | Description | | | | Format | - |
| 0 | CDCMD | CD Command, | 'R' | | | F X(1) | - |

CDCMD Command Code

Character

Value: 'R' CD Command identifier.

5.3.13 EERP - End to End Response

| | EERP | End to End Response | |
|-----|--------------------------|-----------------------------------|---------|
| | Start File End File P | | |
| Pos | Field | Description | Format |
| 0 | EERPCMD | EERP Command, 'E' | F X(1) |
| 1 | EERPDSN | Virtual File Dataset Name | V X(26) |
| 27 | EERPRSV1 | Reserved | F X(9) |
| 36 | EERPDATE | Virtual File Date stamp, (YYMMDD) | V X(6) |
| 42 | EERPTIME | Virtual File Time stamp, (HHMMSS) | V X(6) |
| 48 | EERPUSER | User Data | V X(8) |
| : | EERPDEST | Destination | V X(25) |
| 56 | | | |

EERPCMD Command Code

Character

Value: 'E' EERP Command identifier.

[Page 43] Nash Informational

EERPDSN Virtual File Dataset Name

String(26)

Dataset name of the Virtual File being transferred, assigned by bilateral agreement.

No general structure is defined for this attribute. See Virtual Files - Identification (Section 1.5.2)

EERPRSV1 Reserved

String(9)

This field is reserved for future use.

EERPDATE Virtual File Date stamp

String(6)

Format: 'YYMMDD' 6 decimal digits representing the year, month and day respectively [ISO-8601].

Date stamp assigned by the Virtual File's Originator indicating when the file was made available for transmission.

See Virtual Files - Identification (Section 1.5.2)

EERPTIME Virtual File Time stamp

String(6)

Format: 'HHMMSS' 6 decimal digits representing hours, minutes and seconds respectively [ISO-8601].

Time stamp assigned by the Virtual File's Originator indicating when the file was made available for transmission.

See Virtual Files - Identification (Section 1.5.2)

EERPUSER User Data

String(8)

May be used by the ODETTE-FTP in any way. If unused it should be initialised to spaces. It is expected that a bilateral agreement exists as to the meaning of the data.

EERPDEST Destination

String(25)

Format: See Identification Code (Section 5.4)

Originator of the Virtual File.

This is the location that created (mapped) the data for transmission.

Nash Informational

[Page 44]

EERPORIG Originator

String(25)

Format: See Identification Code (Section 5.4)

Final Recipient of the Virtual File.

This is the location that will look into the Virtual File content and perform mapping functions. It is also the location that creates the EERP for the received file.

5.3.14 RTR - Ready To Receive

|) | RTR | Ready To Rece | eive | |
|-----|------------------------------------|---------------|---|--------|
| | Start File Phase End File Phase | | Initiator < Responder Initiator < Responder | |
| Pos | Field | Description | | Format |
| 0 | RTRCMD | RTR Command, | 'P' | F X(1) |

RTRCMD Command Code

Character

Value: 'P' RTR Command identifier.

5.4 Identification Code

The Initiator (sender) and Responder (receiver) participating in an ODETTE-FTP session are uniquely identified by an Identification Code based on [ISO 6523], Structure for the Identification of Organisations (SIO). The locations are considered to be adjacent for the duration of the transmission.

The SIO has the following format.

| 0 | | | | |
|--------|-------------------------|--------------------------------------|---|---------------------------------------|
| ļ | Pos | Field | Description | Format |
| | 0 1 5 19 | SIOOID SIOICD SIOORG SIOCSA | ODETTE Identifier International Code Designator Organisation Code Computer Sub-Address | F X(1) V 9(4) V X(14) V X(6) |
| o S | IOOID | ODETTE I | dentifier | Character |

Value: 'O' Indicates ODETTE assigned Organisation Identifier. Other values may be used for non-ODETTE codes.

Informational [Page 45] Nash

SIOICD International Code Designator

String(4)

A code forming part of the Organisation Identifier.

SIOORG Organisation Code

String(14)

A code forming part of the Organisation Identifier. This field may contain the letters A to Z, the digits 0 to 9, apace and hyphen characters.

SIOCSA Computer Sub-Address

String(6)

A locally assigned address which uniquely identifies a system within an organisation (defined by an Organisation Identifier).

6. ODETTE-FTP Data Exchange Buffer

6.1 Overview

Virtual Files are transmitted by mapping the Virtual File records into Data Exchange Buffers, the maximum length of which was negotiated between the ODETTE-FTP entities via the Start Session (SSID) commands exchanged during the Start Session Phase of the protocol. The format is based on the Network Independent File Transfer Protocol [NIFTP].

Virtual File records may be of arbitrary length. A simple compression scheme is defined for strings of repeated characters.

An example of the use of the Data Exchange Buffer can be found in Appendix A.

6.2 Data Exchange Buffer Format

For transmission of Virtual File records, data is divided into Subrecords, each of which is preceded by a one octet Subrecord Header.

The Data Exchange Buffer is made up of the initial Command character,

| 0 | | | | | | | |
|---|---|-----------|---|-----------|---|-----------|----|
| C | Н | | Н | | Н | | / |
| M | D | SUBRECORD | D | SUBRECORD | D | SUBRECORD | /_ |
| D | R | | R | | R | | / |
| 0 | | | | | | · | |

CMD

The Data Exchange Buffer Command Character, 'D'.

HDR

A one octet Subrecord Header defined as follows:

| 0 | 1 | 2 | 3 | 4 | 5 | 6 | 7 | |
|---|---|----|---|-----|---|---|---|---|
| 0 | | | | | | | c |) |
| E | C | | | | | | I | |
| 0 | F | CC | U | I I | | | ĺ | |
| R | İ | | | | | | j | |
| 0 | | | | | | | c |) |

Bits

0 End of Record Flag

Set to indicate that the next subrecord is the last subrecord of the current record.

Unstructured files are transmitted as a single record, in this case the flag acts as an end of file marker.

1 Compression Flag

Set to indicate that the next subrecord is compressed.

2-7 Subrecord Count

The number of octets in the Virtual File represented by the next subrecord expressed as a binary value.

For uncompressed data this is simply the length of the subrecord.

For compressed data this is the number of times that the single octet in the following subrecord must be inserted in the Virtual File.

As six bits are available, the next subrecord may represent between 0 and 63 octets of the Virtual File.

6.3 Buffer Filling Rules

An Exchange Buffer may be any length up to the value negotiated in the Start Session exchange.

Virtual File records may be concatenated within one Exchange Buffer or split across a number of buffers.

A subrecord is never split between two Exchange Buffers. If the remaining space in the current Exchange Buffer is insufficient to contain the next 'complete' subrecord one of the following strategies should be used:

- 1. Truncate the Exchange Buffer, and put the complete subrecord (preceded by its header octet) in a new Exchange Buffer.
- 2. Split the subrecord into two, filling the remainder of the Exchange Buffer with the first new subrecord and starting a new Exchange Buffer with the second.

A record of length zero may appear anywhere in the Exchange Buffer.

A subrecord of length zero may appear anywhere in the record and/or the Exchange Buffer.

7. Stream Transmission Buffer (TCP only)

7.1 Introduction

The ODETTE-FTP was originally designed to utilise the ISO Network Service, specifically the X.25 specification. It relies on the fact that the network service will preserve the sequence and boundaries of data units transmitted through the network and that the network service will pass the length of the data unit to the receiving ODETTE-FTP. The TCP offers a stream based connection which does not provide these functions.

In order to utilise the TCP stream without disruption to the existing ODETTE-FTP a Stream Transmission Buffer (STB) is created by adding a Stream Transmission Header (STH) to the start of all Command and Data Exchange Buffers before they are passed to the TCP transport service. This allows the receiving ODETTE-FTP to recover the original Exchange Buffers.

STH - Stream Transmission Header OEB - ODETTE-FTP Exchange Buffer

The Stream Transmission Buffer comprises of a STH and OEB.

| 0+ | -++ | | + | |
|-----------|-----|-----|-----|------|
| STH OEB | STH | OEB | STH | OEB/ |
| 0+ | -+ | | + | |

7.2 Stream Transmission Header Format

The Stream Transmission Header is shown below. The fields are transmitted from left to right.

```
2
\begin{smallmatrix} 0 & 1 & 2 & 3 & 4 & 5 & 6 & 7 & 8 & 9 & 0 & 1 & 2 & 3 & 4 & 5 & 6 & 7 & 8 & 9 & 0 & 1 & 2 & 3 & 4 & 5 & 6 & 7 & 8 & 9 & 0 & 1 \\ \end{smallmatrix}
|Version| Flags | Length
```

Version

Value: 0001 (binary)

Stream Transmission Header version number.

Flags

Value: 0000 (binary)

Reserved for future use.

Length

Range: 5 - 100003 (decimal)

The length of the Stream Transmission Buffer (STH+OEB).

The smallest STB is 5 octets consisting of a 4 octet header followed by a 1 octet Exchange Buffer such as a Change Direction (CD) command.

The maximum Exchange Buffer length that can be negotiated is 99999 octets (Section 5.3.2) giving a STB length of 100003.

The length is expressed as a binary number with the most significant bit on the left.

It is expected that implementations of this protocol will follow the Internet robustness principle of being conservative in what is sent and liberal in what is accepted.

8. Protocol State Machine

8.1 ODETTE-FTP State Machine

The operation of an ODETTE-FTP entity is formally defined by the State Machine presented below. There are five State and Transition tables and for each table additional information is given in the associated Predicate and Action lists.

The response of an ODETTE-FTP entity to the receipt of an event is defined by a Transition table entry indexed by the Event/State intersection within the appropriate State table.

Each Transition table entry defines the actions taken, events generated and new state entered. Predicates may be used within a table entry to select the correct response on the basis of local information held by the entity.

A transition table contains the following fields:

Index(I) State transition index.

Predicate A list of predicates used to select between different possible transitions. The predicates are defined in the Predicate and Action list.

Actions A list of actions taken by the entity. The actions are defined in the Predicate and Action list.

Events Output events generated by the entity

Next State The new state of the entity.

8.2 Error Handling

The receipt of an event in a given state may be invalid for three reasons.

- 1. The case is impossible by construction of the state automata, denoted 'X' in the State tables. For example a timer which has not been set cannot run out.
- 2. The event is the result of an error in the Network Service implementation, also denoted 'X' in the state tables. The Network Service implementation is considered to be correct.
- For all other cases the event is considered to be a User Error, denoted "U" in the state tables.

The State tables define the conditions under which a User event is valid, thus preventing the generation of a protocol error by the ODETTE-FTP entity as a result of a User Monitor error. The reaction of the entity to such errors is undefined and regarded as a local implementation issue.

The State tables also allow protocol errors due to the receipt of invalid Exchange Buffers, to be detected. In such cases the reaction of the entity to the error is defined.

8.3 States

The Command Mode is strictly a Half Duplex Flip-Flop Mode.

A_NC_ONLY Responder, Network Connection opened

The Responder has sent it's Ready Message (SSRM) and is waiting for Start Session (SSID) from the Initiator.

A_WF_CONRS Responder Waiting for F_CONNECT_RS

The Responder has received the Initiator's Start Session (SSID) and is waiting for a response ($F_CONNECT_RS$) from it's User Monitor.

CDSTWFCD CD_RQ stored in WF_CD state

Since the User Monitor doesn't see the WF_CD state it may send a Change Direction request (F_CD_RQ) before the ODETTE-FTP receives a Change Direction (CD) command.

CLIP Close Input Pending

The Listener has received an End File (EFID) command and is waiting for the Close File response (F_CLOSE_FILE_RS) from it's User Monitor.

CLOP Close Out Pending

The Speaker has sent an End File (EFID) command and is waiting for an End File Answer (EFPA or EFNA).

ERSTWFCD End to End Response stored in WF_CD state

Since the User Monitor doesn't see the WF_CD state it may send F_EERP_RQ, before the ODETTE-FTP receives a Change Direction (CD) command.

IDLE Connection IDLE

IDLELI Idle Listener

Idle Listener, F_CD_RQ Received IDLELICD

> The ODETTE-FTP entity has become the Listener after receiving a Change Direction request (F_CD_RQ) from the User Monitor. The receipt of an End Session (ESID) is

valid in this state.

IDLESP Idle Speaker

IDLESPCD Idle Speaker, F_CD_IND Sent

> The ODETTE-FTP entity has sent a Change Direction indication (F_CD_IND) to the User Monitor. A Change Direction request (F_CD_RQ) is invalid in this state.

I_WF_NC Initiator Waiting for Network Connection

> The Initiator has requested a new network connection and is waiting for a Connection confirmation (N_CON_CF) from

the Network Service.

Initiator Waiting for Ready Message I_WF_RM

> Before sending Start Session (SSID), the Initiator must wait for a Ready Message (SSRM) from the Responder.

I_WF_SSID Initiator Waiting for SSID

The Initiator has sent a Start Session (SSID) command and

is waiting for Start Session from the Responder.

OPI Open Input (Data Transfer Phase)

The Listener is waiting for the Speaker to send a Data

Exchange buffer.

OPIP Open Input Pending

> The Listener has received a Start File (SFID) command and is waiting for the Start File response (F_START_FILE_RS)

from it's User Monitor.

OPO Open Out (Data Transfer Phase)

The Speaker has received a Start File Positive Answer (SFPA) and is waiting for a Data (F_DATA_RQ) or Close File (F_CLOSE_FILE) request from it's User Monitor.

OPOP Open Out Pending

The Speaker has sent a Start File (SFID) command and is waiting for a Start File Answer (SFPA or SFNA).

OPOWFC Open Out Wait for Credit

The Speaker is waiting for a Set Credit (CDT) command before sending further Data Exchange buffers.

SFSTWFCD Start File Request stored in WF_CD state.

Since the User Monitor doesn't see the WF_CD state it may send a Start File request (F_START_FILE_RQ) before the ODETTE-FTP receives a Change Direction (CD) command.

WF_CD Wait for Change Direction

The Listener wishes to become the Speaker and is waiting for a Change Direction (CD) command after sending an End File Positive Answer (EFPA) requesting change direction.

WF_RTR Wait for Ready To Receive

The Initiator has sent an End to End Response (EERP) command and must wait for Ready To Receive (RTR) from the Responder.

WF_NDISC Wait for N_DISC_IND

ODETTE-FTP has sent an End Session (ESID) command and is waiting for a Disconnection indication (N_DISC_IND) from the Network Service.

8.4 Input Events

User Monitor Input Events (Section 3)

| F_DATA_RQ | F_CONNECT_RQ | F_START_FILE_RQ | F_CLOSE_FILE_RQ |
|-----------|--------------|--------------------|--------------------|
| F_EERP_RQ | F_CONNECT_RS | F_START_FILE_RS(+) | F_CLOSE_FILE_RS(+) |
| F_CD_RQ | F_ABORT_RQ | F_START_FILE_RS(-) | F_CLOSE_FILE_RS(-) |
| | F_RELEASE_RQ | | |

Network Input Events (Section 2.2)

N_CON_IND N_CON_CF N_DATA_IND N_DISC_IND N_RST_IND

Peer ODETTE-FTP Input Events (Section 4)

SSID SFID SFPA SFNA EFID EFPA EFNA DATA ESID EERP RTR CD CDT SSRM

Internal Input Events

TIME-OUT - Internal ODETTE-FTP timer expires.

Input event parameters are denoted I.Event-name.Parameter-name within the state table action and predicate lists. Their value can be examined but not changed by the ODETTE-FTP entity.

8.5 Output Events

User Monitor Output Events (Section 3)

```
F_DATA_IND F_CONNECT_IND F_START_FILE_IND F_CLOSE_FILE_IND
F_EERP_IND F_CONNECT_CF F_START_FILE_CF(+) F_CLOSE_FILE_CF(+)
F_CD_IND F_ABORT_IND F_START_FILE_CF(-) F_CLOSE_FILE_CF(-)
F_RELEASE_IND
```

Network Output Events (Section 2.2)

N_CON_RQ N_CON_RS N_DATA_RQ N_DISC_RQ

Peer ODETTE-FTP Output Events (Section 4)

SSID SFID SFPA SFNA EFID EFPA EFNA DATA ESID EERP RTR CD CDT SSRM

Output event parameters are denoted O.Event-name.Parameter-name within the state table action and predicate lists. Their values can be examined and changed by the ODETTE-FTP entity.

8.6 Local Variables

The following variables are maintained by the ODETTE-FTP entity to assist the operation of the protocol. They are denoted V. Variablename within the state table action and predicate lists. Their value can be examined and changed by the ODETTE-FTP entity. The initial value of each variable is undefined.

| Variable | Type | Comments |
|--|--------------------|---|
| Buf-size Called-addr Calling-addr Compression Credit_L Credit_S Id Mode Pswd Req-buf Restart Restart-pos | Integer Address | Negotiated Exchange Buffer size. Used to build O.F_CONNECT_IND.Called-addr To build O.F_CONNECT_IND.Calling-addr Compression in used as agreed. Listeners credit counter. Speaker's credit counter. Used to build O.SSID.Id Sender-only, Receiver-only, Both. Password, used to build O.SSID.Pswd Input event (F_XXX_RQ) stored in WF_CD state. Restart in used as agreed. Used only during file opening. |
| Window | Integer | The Credit value negotiated for the session. |

8.7 Local Constants

The following constants define the capabilities of a given ODETTE-FTP entity. They are denoted C.Constant-name within the state table action and predicate lists. Their value can be examined but not changed by the ODETTE-FTP entity.

| Constant | Value | Comments |
|-----------------------------|--|---|
| Cap-compression Cap-init | Yes/No Initiator Responder Both | Compression supported? Must be Initiator. Must be Responder. Can be Initiator or Responder. |
| Cap-mode | Sender-only Receiver-only Both | Must be sender. Must be receiver. Can be sender or receiver. |
| Max-buf-size Max-window | 127 < Int < 100000 Int < 1000 | Maximum buffer size supported. Local maximum credit value. |

8.8 Session Connection State Table

8.8.1 State Table

| S | o A_WF_CONRS | | | | | | | | | |
|-------------|--------------------|--------|--------|-----------|---------------|---------------|---------------|----------|--|--|
| T | A_NC_ONLY | | | | | (|) | | | |
| A | | | | | (|) | | | | |
| T | | | | (|) | | | | | |
| E | I_WF_NC | | | | | | | | | |
| | 0 | | | | | | | | | |
| | F_CONNECT_RQ | | X + | X + | X | X | X | x | | |
| E | N_CON_CF | X + | C + | X + | X + | X + | X + | x + | | |
| V | SSRM | x | x + | H + | X | X | x | x | | |
| E | SSID | | | | | | F + | F + | | |
| N | N_CON_IND | | | | | | x | | | |
| Т | F_CONNECT_RS | X | U + | U + | , U + | , U + | ' G + | U + | | |
| 0 | ESID(R=10) | x | x | x | F | x | x | x | | |

8.8.2 Transition Table

| I | Predicate | Actions | Output Events | Next State |
|-----------|----------------------|--------------|---|--------------------|
| ===0 A | P1: not P1: | 1 | F_ABORT_IND N_CON_RQ | IDLE I_WF_NC |
| В | P3: not P3: | | N_DISC_RQ N_CON_RS | IDLE |
| | + | | SSRM | A_NC_ONLY |
| C | + | 2 | | I_WF_RM |
| D | P2: not P2: | 4,2,5 4,2 | F_CONNECT_CF ESID(R=10) | IDLESP |
| | + | | F_ABORT_IND(R,AO=L) | WF_NDISC |
| E | P4: not P4: | 4 | N_DISC_RQ F_CONNECT_IND | IDLE A_WF_CONRS |
| F | | | F_ABORT_IND N_DISC_RQ | IDLE |
| G | P2: not P2: | 4,2,5 4,2 | SSID ESID(R=10) F_ABORT_IND(R,AO=L) | IDLELI WF NDISC |
| | | | | |
| H | | 4,2,3 | SSID | I_WF_SSID |

8.8.3 Predicates and Actions.

Predicate P1: (No resources available) OR

(C.Cap-init = Responder) OR

(C.Cap-mode = Sender-only AND

I.F_CONNECT_RQ.Mode = Receiver-only) OR

(C.Cap-mode = Receiver-only AND

I.F_CONNECT_RQ.Mode = Sender-only)

Predicate P2: Negotiation of (Buf-size, Restart, Compression,

Mode, Credit) is OK.

Predicate P3: C.Cap-init = Initiator

Predicate P4: Mode in SSID incompatible with C.Cap-mode

Action 1: Set V.Mode from (C.Cap-mode, I.F_CONNECT_RQ.Mode) Set V.Pswd, V.Id, V.Restart from I.F_CONNECT_RQ

Set V.Buf-size = C.Max-buf-size

Set V.Compression = C.Cap-compression

Build O.N_CON_RQ

Action 2: Start inactivity timer

Action 3: Set parameters in O.SSID = from local variables

Action 4: Stop timer

Action 5: Set V.Mode, V.Restart, V.Compression, V.Buf-size, V.Window = from SSID

8.9 Error and Abort State Table

8.9.1 State Table

| 0 | | | | | c |) | | | | |
|----------|--------------------------------------|-----------|----------|-----------|-----------|---|--|--|--|--|
| s | Other States | | | | | | | | | |
| T | 0 | | | | | | | | | |
| A | | | |) | | | | | | |
| T | I_WF_NC | | | | | | | | | |
| E | | |) | | | | | | | |
| ĺ | IDLE | | | ĺ | | | | | | |
| ===: | ==================================== | o | | + | | | | | | |
| Ì | TIME-OUT | X | X | A | В | | | | | |
| E | F_ABORT_RQ | X | A | X | C | | | | | |
| V E | N_RST_IND | + X | + X | + A | + D | | | | | |
| N | | + – – – - | | + – – – - | | | | | | |
| T | N_DISC_IND | X | E | F | G | | | | | |
| | Invalid Buffer | + X | X | + Н | I | | | | | |
| 0 | | | | | c |) | | | | |

8.9.2 Transition Table

| I | Predicate | Actions | Output Events | Next State |
|-----------|------------|---------|-----------------------------------|------------|
| ===0 A | | | N_DISC_RQ | IDLE |
| В | | | F_ABORT_IND N_DISC_RQ | IDLE |
| С | ' | 1 | N_DISC_RQ | IDLE |
| D | | 1 | N_DISC_RQ F_ABORT_IND | IDLE |
| E | | | F_ABORT_IND | IDLE |
| F | | 1 | | IDLE |
| G | | 1 | F_ABORT_IND | IDLE |
| Н | | | | WF_NDISC |
| I | | 1,2 | ESID(R=01) F_ABORT_IND(R,AO=L) | WF_NDISC |

8.9.3 Predicates and Actions.

Action 1: Stop inactivity timer

Action 2: Start inactivity timer

8.10 Speaker State Table 1

8.10.1 State Table

The following abbreviations are used in the Speaker State table.

| 0 | Other State | | | | | | | | | | | | (|
|-------|-----------------------------|---|-------------|-------------|-------------|------------|-------------|------------|-------------|------------|-------------|-------------|-------------|
| | WF_NDISC | | | | | | | | | | | (|) |
| | OPOWFC | | | | | | | | | | |) | |
| | OPO | | | | | | | | | (|) | | |
| S | OPOP | | | | | | | | (|) | | | |
| T | CDSTWFCD | | | | | | | (|) | | | | |
| A | SFSTWFCD | | | | | | (|) | | | | | |
| T | ERSTWFCD | | | | | (|) | | | | | | |
| E | WF_CD | | | | (|) | | | | | | | |
| | WF_RTR | | | (|) | | | | | | | | |
| | IDLESPCD | (|) | | | | | | | | | | |
| | IDLESP +========== | (|) | - | - | | - | | - | | - | - | - |
| | F_EERP_RQ | A | A | W | F | W | U | U | U | U | U | U | U |
| | F_START_ | В | в | W | G | W | U | U | U | U | U | x | U |
| | SFPA | С | C | C | C | C | C | C | + к | C | C | S | C |
| E | SFNA | С | C | C | C | C | C | C | L | C | C | S | C |
| V | CD | С | C | C | Н | r R | I | т Ј | C | C | C | S | C |
| E | F_DATA_RQ | U | U | U | U | U | U | U | U | М | V | S | U |
| N | CDT | С | C | C | C | C | C | C | C | P | 0 | S | C |
| Т | F_CD_RQ | D | U | W | Т | W | U | U | U | U | U | X | U |
| | F_REL_RQ(Ok) | Ū | E | U | U | U | U | ט | U | U | U | X | U |
| | F_REL_RQ(Err) | Q | Q | Q | Q | Q | Q | Q | Q | Q | Q | S | Q |
| | RTR | С | C | N | C | C | C | C | C | C | C | S | C |

8.10.2 Transition Table

| I ===0 | Predicate | Actions | Output Events | Next State |
|-----------|----------------------------|------------------------|---|-------------------|
| A | | 1,2,3 | EERP | WF_RTR |
| В | P1: not P1: | 1,2,5 | SFID | UE OPOP |
| C | | 1,2 | ESID(R=02) F_ABORT_IND(R,AO=L) | WF_NDISC |
| D | | 1,2 | CD | IDLELICD |
| E | | 1,2 | ESID(R=00) | WF_NDISC |
| F | | 4 | | ERSTWFCD |
| G | P1: not P1: | 6 | | UE SFSTWFCD |
| Н | | 1,2 | | IDLESP |
| I | | 1,2,10 | SFID | ОРОР |
| J | | 1,2 | CD | IDLELICD |
| К | P2: not P2: | 1,2 | ESID(R=02) F_ABORT_IND(R,AO=L) F_START_FILE_CF(+) | WF_NDISC OPO |
| L | + | 1,2,8 | F_START_FILE_CF(-) | IDLESP |
| М | P3: not P3: | 1,2,11,13 1,2,11,13 | DATA DATA | OPOWFC OPO |
| N | | | Note 3 | IDLESP |
| 0 | | 12 | | OPO See Note 1 |
| P | Protocol Error | 1,2 | ESID(R=02) F_ABORT_IND(R,AO=L) | WF_NDISC |
| Q | | 1,2 | ESID(R) | WF_NDISC |
| | , | | | Continued> |

Informational [Page 61] Nash

| I | Predicate | | Output Events | Next State |
|-------|-----------|-------|---------------------|------------|
| R |)======= | 1,2,9 | EERP | WF_RTR |
| S | | | | WF_NDISC |
| Т | | | | CDSTWFCD |
| U | | | User Error | UE |
| V | | | User Error - Note 1 | UE |
| W | | | User Error - Note 2 | UE |
| X | | | Error | |

8.10.3 Predicates and Actions.

Note: Restart requested and not supported for this session.

Predicate P2: (I.SFPA.Restart-pos > V.Restart-pos)

Note: Protocol error due to the restart position in the SFPA acknowledgement being greater than the position requested in the SFID request.

Predicate P3: V.Credit_S - 1 = 0

Note: Speaker's Credit is exhausted.

Action 1: Stop inactivity timer

Action 2: Start inactivity timer

Action 3: Build an EERP from F_EERP_RQ

Action 4: Store F_EERP_RQ in V.Req-buf

Action 5: Build SFID from F_START_FILE_RQ

V.Restart-pos = I.F_START_FILE_RQ.Restart-pos

Action 6: Store F_START_FILE_RQ in V.Req-buf

Action 7: Build F_START_FILE_CF(+) from I.SFPA

- Action 8: Build F_START_FILE_CF(-) from I.SFNA
- Action 9: Build EERP from F_EERP_RQ stored in V.Req-buf
- Action 10: Build SFID from F_START_FILE_RQ stored in V.Req-buf Set V.Restart-pos
- Action 11: Build Exchange Buffer
- Action 12: V.Credit_S = V.Window
- Action 13: V.Credit_S = V.Credit_S 1
 - Note 1: The OPOWFC state prevents the Speaker from sending data buffers because it is waiting for credit. The ODETTE-FTP entity may need to control the flow of Data requests (F_DATA_RQ) from it's User Monitor to protect it's own buffers. Any such mechanism and the behaviour of the entity should a User Error occur are regarded as local implementation issues.
 - Note 2: The choice to accept this "Request/Event" while in this state is a matter of local implementation. The ODETTE state tables are based on the assumption that this event cannot occur in this state and is considered to be a user error (UE).
 - Note 3: It is a local matter to make the User Monitor aware that since the RTR is received, the protocol machine is now ready to accept the next request.

8.11 Speaker State Table 2

8.11.1 State Table

| 0 | | | | 0 |
|------|---|---|---|-----|
| S | CLOP | | | |
| T | | | | |
| A | OPOWFC | | | l İ |
| T | | | o | |
| E | OPO | | | į |
| ===: | ======================================= | o | + | |
| E | F_CLOSE_FILE_RQ | A | E | ן ט |
| V | | + | + | |
| E | EFPA | B | В | C |
| N | | + | + | |
| İΤ | EFNA | В | В | D |
| 0 | | | | 0 |

8.11.2 Transition Table

| I | Predicate | Actions | Output Events | Next State |
|-----------|--------------------|---------|---|------------------|
| ===0 A |)======== | 1,2,5,7 | EFID | CLOP |
| В | | 1,2 | ESID(R=02) F_ABORT_IND(R,AO=L) | WF_NDISC |
| С | P1: not P1: | 1,2,3 | F_CLOSE_FILE_CF(+,SP=No) CD F_CLOSE_FILE_CF(+,SP=Yes) | IDLELI IDLESP |
| D | + | 1,2,6 | F_CLOSE_FILE_CF(-) | IDLESP |
| E | | | See Note 1 | |
| U | | | User Error | UE |

8.11.3 Predicates and Actions.

Predicate P1: (I.EFPA.CD-Request = Yes) AND (V.Mode = Both)

Action 1: Stop inactivity timer

Action 2: Start inactivity timer

Action 3: O.F_CLOSE_FILE_CF(+).Speaker = No

Action 4: O.F_CLOSE_FILE_CF(+).Speaker = Yes

Action 5: Build EFID from F_CLOSE_FILE_RQ

Action 6: Build F_CLOSE_FILE_CF(-) from EFNA

Action 7: Set V.Credit_S = 0

Note 1: In order to respect the "half duplex" property of ODETTE-FTP it is forbidden to send EFID while in the OPOWFC state. EFID can be sent only in the OPO state.

> The ODETTE-FTP implementation must avoid sending EFID (or receiving F_CLOSE_FILE_RQ) while in the OPOWFC state.

8.12 Listener State Table

8.12.1 State Table

| 0 | CLIP | | | | | o I | | | | | | | |
|----------------|--|---------------|---------------|----------|-------------|--------------|--|--|--|--|--|--|--|
| | OPI | | | | | | | | | | | | |
| S | OP1 | | | | | | | | | | | | |
| T A | OPIP | OPIP | | | | | | | | | | | |
| T E | IDLELICD | | | | i i | | | | | | | | |
| | IDLELI | (| | | | | | | | | | | |
| ==== | ====================================== | o A | + A | + В | + В | + В | | | | | | | |
| E V | | + B + | + B + | B | I | B | | | | | | | |
| E N | EFID | В | B | В | Ј | B | | | | | | | |
| T | F_START_FILE_RS | U | U | Н | U | U | | | | | | | |
| | F_CLOSE_FILE_RS | U | U | U U | U | K | | | | | | | |
| | CD | C | В | В | ' В | ' в в | | | | | | | |
| | ESID R=Normal | D | F | D | D | D | | | | | | | |
| | ESID R=Error | D | D | D | D | D | | | | | | | |
| 0 | EERP | E | G | В | В | В | | | | | | | |

8.12.2 Transition Table

| P1: | I / | Predicate | Actions | Output Events | Next State |
|---|--------|-------------|--------------|--|------------|
| F_ABORT_IND(R,AO=L) WF_NDISC | (А | P1: | 1,2 | ESID(R=02) F_ABORT_IND(R,AO=L) | WF_NDISC |
| D | В | + | 1,2 | | WF_NDISC |
| ESID Reason, AO=D) IDLE | С | | 1,2 | F_CD_IND | IDLESPCD |
| 8 See Note 2 RTR | D | | 1 | ESID Reason, AO=D) | IDLE |
| N_DISC_RQ IDLE | E | | | See Note 2 | IDLELI |
| 8 See Note 2 RTR | F | | 1 | <u> </u> | IDLE |
| P2,not P4: 1,2 SFPA OPI not(P2,P4): 1,2 SFNA IDLELI | G | | 8 | See Note 2 | IDLELI |
| F_ABORT_IND(R,A0=L) WF_NDISC not(P5,P6): 1,2,5 F_DATA_IND OPI not P5,P6: 1,2 F_DATA_IND 6,7 See Note 1 CDT OPI J | Н | P2,not P4: | | SFPA | OPI |
| K P2,P3: 1,2 | I | not(P5,P6): | 1,2,5 1,2 | F_ABORT_IND(R,A0=L) F_DATA_IND F_DATA_IND See Note 1 | OPI |
| P2, not P3: 1,2 EFPA(no CD) IDLELI not P2: 1,2 EFNA IDLELI | J | + | 1,2 | F_CLOSE_FILE_IND | CLIP |
| U User Error UE | K | P2,not P3: | 1,2 | EFPA(no CD) | IDLELI |
| | U | | · | User Error | UE |

8.12.3 Predicates and Actions.

Predicate P1: (I.SFID.Restart-pos > 0) AND (V.Restart = No)

Note: Invalid Start File command

Predicate P2: Positive Response

Predicate P3: I.F_CLOSE_FILE_RS(+).Speaker = Yes

Predicate P4: I.F_START_FILE_RS(+).Restart-pos > V.Restart

Predicate P5: V.Credit_L - 1 < 0</pre>

Note: Protocol Error because the Speaker has exceeded it's

available transmission credit.

Predicate P6: V.Credit_L - 1 = 0

Note: The Speaker's credit must be reset before it can send

further Data Exchange buffers.

Action 1: Stop inactivity timer.

Action 2: Start inactivity timer

Action 3: Build F_START_FILE_IND from I.SFID

V.Restart-pos = I.SFID.Restart-pos

Action 4: Build F_EERP_IND from I.EERP

Action 5: V.Credit_L = V.Credit_L - 1

Action 6: Wait for sufficient resources to receive up to

V. Window Data Exchange Buffers.

Action 7: V.Credit_L = V.Window

Action 8: Wait for resources required to process a new EERP.

Note 1: Flow control in case of reception.

The ODETTE-FTP Listener must periodically send new credit to the Speaker. The timing of this operation

will depend on:

1. The User Monitor's capacity the receive data.

2. The number of buffers available to ODETTE-FTP.

- 3. The Speaker's available credit, which must be equal to zero.
- Note 2: Generally, the ODETTE-FTP Listener will send RTR immediately after receiving EERP. If required, it can delay the RTR until the resources required to process a new EERP are available.

8.13 Example

Consider an ODETTE-FTP entity that has sent a Start File (SFID) command and entered the Open Out Pending (OPOP) state. It's response on receiving a Positive Answer (SFPA) is documented in Speaker State Table 1 which shows that transition 'K' should be applied and is interpreted as follows:

```
if (I.SFPA.Restart-pos > V.Restart-pos) then
                                // invalid restart
begin
  Actions: Stop inactivity timer,
                                // reset timer
  Start inactivity timer;
Output: ESID(R=02),
                                // to peer ODETTE-FTP
          New State: WF_NDISC;
end
else begin
  Actions: Stop inactivity timer,
                             // reset timer
          Start inactivity timer;
          Build F_START_FILE_CF(+) from I.SFPA
  New State: OPO;
end
```

The ODETTE-FTP checks the restart position in the received Start File Positive Answer (SFPA) command. If it is invalid it aborts the session by sending an End Session (ESID) command to it's peer and an Abort indication (F_ABORT_IND) to it's User Monitor. If the restart position is valid a Start File confirmation (F_START_FILE_CF) is built and sent to the User Monitor, the credit window is initialised and the Open Out (OPO) state is entered.

9. Security Considerations

ODETTE-FTP exchanges user identity and password information in clear text. It is therefore recommended that a lower layer (session, network or linkage) security protocol is used to protect the session from casual identity collection.

Appendix A. Virtual File Mapping Example

This example demonstrates the mapping of a Virtual File into a sequence of ODETTE-FTP Data Exchange Buffers and shows how each Stream Transmission Buffer is built from an ODETTE-FTP Data Exchange Buffer prefixed by a Stream Transmission Header.

Each line in this extract from 'The Hunting of the Snark' by Lewis Carroll [SNARK] is considered to be a separate record in a file containing variable length records. Note that it does not represent a text file and CR/LF record separators are not used. The blank line is represented by a zero length record.

"It's a Snark!" was the sound that first came to their ears,
And seemed almost too good to be true.

Then followed a torrent of laughter and cheers:
Then the ominous words "It's a Boo-"

Then, silence. Some fancied they heard in the air A weary and wandering sigh
Then sounded like "-jum!" but the others declare
It was only a breeze that went by.

Assuming that the minimum exchange buffer length of 128 octets has been negotiated the result of mapping the text into Stream Transmission Buffers may be as follows.

Stream Transmission Buffer 1

| Hex-H Hex-L | : : | 10084B2472 00044C2947 | 7262566762 30103E12B1 | 2276727662 2071304850 | sound that 7676627667 3F5E404814 | 2667772666 069234031D |
|----------------|--------|--------------------------|--------------------------|--|----------------------------------|--------------------------|
| Hex-H Hex-L | : | 6276276667 504F048592 | 26677242A4 05123C5061 | 6627666662 E40355D540 | almost too 6666772766 1CDF3404FF | 2666627626 07FF404F02 |
| Hex-H Hex-L | : | 6277762156 504255E848 | 6626666676 5E06FCCF75 | d a torren 6262767766 40104F225E | 72 40 | |
| Hex-H Hex-L | : | 1007496626 000847F60C | 6766767266 157845201E | 6266667734 40385523A5 | .Then the 2A56662766 04485E0485 | 2666667727 0FD9EF5307 |

Stream Transmission Buffer 3

Hex-L: 8590851240 9E04850192 Key:

| Text : | :DA | weary and | wandering | sigh.Then | sounded li |
|---------|--------------|--------------|------------|---------------------------------|------------|
| Hex-H : | : 1007442942 | 7667726662 | 7666676662 | 7666B56662 | 7676666266 |
| Hex-L: | : 0008450A10 | 7512901E40 | 71E4529E70 | 39780485E0 | 3F5E4540C9 |
| Key : | :D!.!. | | | ! | |
| | | | | | |
| Text : | : ke "-jum!' | but the o | thers decl | areIt $\ensuremath{\mathbf{w}}$ | as only a |
| Hex-H: | : 6622267622 | 2677276626 | 7667726666 | 6761271727 | 6726667262 |
| | • 0022207022 | . 2011210020 | 7007720000 | 0/04ZA4/Z/ | 0/2000/202 |

Notes:

Hex-H High order bits of octet
Hex-L Low order bits of octet
Key: ---- Stream Transmission Header

D Data Exchange Buffer command code 'D'

! Subrecord header octet

Place holder

All headers are represented with a period in the Text line.

Each Data Exchange Buffer is preceded by a Stream Transmission Header.

In the above mapping the first Data Exchange Buffer is 128 octets in length. The last record has been continued in the second buffer.

The second Data Exchange Buffer has been truncated at 116 octets to finish at the end of a record. The following record being completely contained in the third buffer. This is an alternative to spanning the record as shown between the first and second Data Exchange Buffers.

The blank line has been encoded as a single header octet of '80' hex, indicating a zero length subrecord with the end of record flag set.

The indented lines have been compressed.

Appendix B. ISO 646 Character Subset

|) | | | | | 7 -+ | | | 0 | 0 | 1 | 1 | 1 | 1 |
|-------------|--------|-------|-----------|-------------------|--------------|--------|-----------------------|-----------------------|-----------------------|-----------------------|-----------------------|-----------------------|----------------|
| | | | | I | | 0 | 0 | 1 | 1 | 0 | 0 | 1 | 1 |
| | | | | <u>+</u> | | | 1 | 0 | 1 | 0 | 1 | 0 | 1 |
| | | | | | į | | | | | | | | |
| | BI | Т | | | ļ | 0 | 1 | 2 | 3 | 4 | 5 5 | 6 | 7 |
| : | 3 | 2 | 1 ===c | -== | |)====- | -====- | ==== |
| 0 0 | 0 | 0 | 0 | | | | | SP | 0 | | P + | | |
| 0 | 0 | 0 | 1 | 1 + | L | | ' | | 1 | A | Q | | |
| 0 | 0 | 1 | 0 | 1 | 2 | | | | 2 | В | R | | |
| 0 | 0 | 1 | 1 | | ļ | | | | ! | C | S | | |
| 0 | 1 | 0 | 0 | + 4 | 1 | | + | + | 4 | D | + Т | + | |
| | 1 | 0 | 1 | + 5 | 5 | | | | 5 | E | U | | |
| | 1 | 1 | 0 | + 6 | 5 | | + | & | 6 | F | V | + | + |
| 0 | 1 | 1 | 1 | + | - | | + | + | + 7 | + G | + W | + | + |
| 1 | 0 | 0 | 0 | + 8 | 3 | | + | + (| + 8 | + Н | x | + | + |
| 1 | 0 | 0 | 1 | + 9 | - | | + | +) | + 9 | + I | + Y | + | + |
| 1 | 0 | 1 | 0 | + 10 | - | | + | + | + | + Ј | + Z | + | + |
| 1 | 0 | 1 | 1 | + 11 | L | | + | + | + | + К | + | + | + |
| 1 | 1 | 0 | 0 | + 12 | - | | + | + | + | + L | + | + | + |
| 1 | 1 | 0 | 1 | + 13 | - | | + | + - | + | + M | + | + | + |
| 1 | 1 | 1 | 0 | + 14 | - | | + | + . | + | N | + | + | + |
| 1 | 1 | 1 | 1 | + 15 | - | | + | + / | + | + 0 | + | + | + |

Acknowledgements

This document draws extensively on revision 1.3 of the ODETTE File Transfer Specification [OFTP].

Numerous people have contributed to the development of this protocol and their work is hereby acknowledged. The extensions required to utilise the Transmission Control Protocol were formulated and agreed by the current members of ODETTE Working Group Four, who also provided helpful reviews and comments on this document.

References

[OFTP] Organisation for Data Exchange by Tele Transmission in Europe, Odette File Transfer Protocol, Revision 1.3:1993

[RFC-739] Postel, J., Transmission Control Protocol, STD 7, RFC 739, September 1981

[ISO-646] International Organisation for Standardisation, ISO Standard 646:1991, "Information technology -- ISO 7-bit coded character set for information interchange", 1991

[ISO-6523] International Organisation for Standardisation, ISO Standard 6523:1984, "Data interchange -- Structures for the identification of organisations", 1984

[ISO-8601] International Organisation for Standardisation, ISO Standard 8601:1988 "Data elements and interchange formats -- Information interchange -- Representation of dates and times", 1988

[NIFTP] High Level Protocol Group, "A Network Independent File Transfer Protocol", 1981

[SNARK] Carroll, Lewis "The Hunting of the Snark", 1876

ODETTE Address

The ODETTE File Transfer Protocol is a product of Working Group Four of the Organisation for Data Exchange by Tele Transmission in Europe. The working group can be contacted via the ODETTE Secretariat:

ODETTE Secretariat Forbes House Halkin Street London SW1X 7DS United Kingdom

Phone: +44 (0)171 344 9227 Fax: +44 (0)171 235 7112 EMail odette@odette.org keith.oxley@odette.org stephanie.bioux@odette.org

Author's Address

The author can be contacted at

David Nash Ford Motor Company Limited Room 1/148, Central Office Eagle Way Warley Brentwood Essex CM13 3BW

United Kingdom

Phone: +44 (0)1277 253043 EMail: dnash@ford.com