Network Working Group Request for Comments: 2571

Obsoletes: 2271

Category: Standards Track

D. Harrington
Cabletron Systems, Inc.
R. Presuhn
BMC Software, Inc.
B. Wijnen
IBM T. J. Watson Research
April 1999

An Architecture for Describing SNMP Management Frameworks

Status of this Memo

This document specifies an Internet standards track protocol for the Internet community, and requests discussion and suggestions for improvements. Please refer to the current edition of the "Internet Official Protocol Standards" (STD 1) for the standardization state and status of this protocol. Distribution of this memo is unlimited.

Copyright Notice

Copyright (C) The Internet Society (1999). All Rights Reserved.

Abstract

This document describes an architecture for describing SNMP Management Frameworks. The architecture is designed to be modular to allow the evolution of the SNMP protocol standards over time. The major portions of the architecture are an SNMP engine containing a Message Processing Subsystem, a Security Subsystem and an Access Control Subsystem, and possibly multiple SNMP applications which provide specific functional processing of management data.

Table of Contents

1. II	ntroduction	4
1.1.	Overview	4
1.2.	SNMP	4
1.3.	Goals of this Architecture	5
1.4.	Security Requirements of this Architecture	6
1.5.	Design Decisions	7
2. Do	ocumentation Overview	9
2.1.	Document Roadmap	10
2.2.	Applicability Statement	10
2.3.	Coexistence and Transition	10
2.4.	Transport Mappings	11
2.5.	Message Processing	11

2.6. Security	11
2.7. Access Control	12
2.8. Protocol Operations	12
2.9. Applications	13
2.10. Structure of Management Information	14
2.11. Textual Conventions	14
2.12. Conformance Statements	14
2.13. Management Information Base Modules	14
2.13.1. SNMP Instrumentation MIBs	14
2.14. SNMP Framework Documents	14
3. Elements of the Architecture	15
3.1. The Naming of Entities	16
3.1.1. SNMP engine	17
3.1.1.1. snmpEngineID	17
3.1.1.2. Dispatcher	17
3.1.1.3. Message Processing Subsystem	18
3.1.1.3.1. Message Processing Model	18
3.1.1.4. Security Subsystem	18
3.1.1.4.1. Security Model	19
3.1.1.4.2. Security Protocol	19
3.1.2. Access Control Subsystem	19
3.1.2.1. Access Control Model	20
3.1.3. Applications	20
3.1.3.1. SNMP Manager	20
3.1.3.2. SNMP Agent	22
3.2. The Naming of Identities	23
3.2.1. Principal	23
3.2.2. securityName	23
3.2.3. Model-dependent security ID	24
3.3. The Naming of Management Information	25
3.3.1. An SNMP Context	26
3.3.2. contextEngineID	26
3.3.3. contextName	27
3.3.4. scopedPDU	27
3.4. Other Constructs	27
3.4.1. maxSizeResponseScopedPDU	27
3.4.2. Local Configuration Datastore	27
3.4.3. securityLevel	27
4. Abstract Service Interfaces	28
4.1. Dispatcher Primitives	28
4.1.1. Generate Outgoing Request or Notification	28
4.1.2. Process Incoming Request or Notification PDU	29
4.1.3. Generate Outgoing Response	29
4.1.4. Process Incoming Response PDU	29
4.1.5. Registering Responsibility for Handling SNMP PDUs	30
4.2. Message Processing Subsystem Primitives	30
4.2.1. Prepare Outgoing SNMP Request or Notification Message	31
4.2.2. Prepare an Outgoing SNMP Response Message	31

4.2.3. Prepare Data Elements from an Incoming SNMP Message	32
4.3. Access Control Subsystem Primitives	32
4.4. Security Subsystem Primitives	33
4.4.1. Generate a Request or Notification Message	33
4.4.2. Process Incoming Message	33
4.4.3. Generate a Response Message	34
4.5. Common Primitives	34
4.5.1. Release State Reference Information	35
4.6. Scenario Diagrams	36
4.6.1. Command Generator or Notification Originator	36
4.6.2. Scenario Diagram for a Command Responder Application	37
5. Managed Object Definitions for SNMP Management Frameworks	38
6. IANA Considerations	48
6.1. Security Models	48
6.2. Message Processing Models	48
6.3. SnmpEngineID Formats	49
7. Intellectual Property	49
8. Acknowledgements	49
9. Security Considerations	51
10. References	52
11. Editor's Addresses	54
A. Guidelines for Model Designers	55
A.1. Security Model Design Requirements	55
A.1.1. Threats	55
A.1.2. Security Processing	56
A.1.3. Validate the security-stamp in a received message	56
A.1.4. Security MIBs	57
A.1.5. Cached Security Data	57
A.2. Message Processing Model Design Requirements	57
A.2.1. Receiving an SNMP Message from the Network	58
A.2.2. Sending an SNMP Message to the Network	58
A.3. Application Design Requirements	59
A.3.1. Applications that Initiate Messages	59
A.3.2. Applications that Receive Responses	59
A.3.3. Applications that Receive Asynchronous Messages	60
A.3.4. Applications that Send Responses	60
A.4. Access Control Model Design Requirements	60
B. Full Copyright Statement	62

1. Introduction

1.1. Overview

This document defines a vocabulary for describing SNMP Management Frameworks, and an architecture for describing the major portions of SNMP Management Frameworks.

This document does not provide a general introduction to SNMP. Other documents and books can provide a much better introduction to SNMP. Nor does this document provide a history of SNMP. That also can be found in books and other documents.

Section 1 describes the purpose, goals, and design decisions of this architecture.

Section 2 describes various types of documents which define (elements of) SNMP Frameworks, and how they fit into this architecture. It also provides a minimal road map to the documents which have previously defined SNMP frameworks.

Section 3 details the vocabulary of this architecture and its pieces. This section is important for understanding the remaining sections, and for understanding documents which are written to fit within this architecture.

Section 4 describes the primitives used for the abstract service interfaces between the various subsystems, models and applications within this architecture.

Section 5 defines a collection of managed objects used to instrument SNMP entities within this architecture.

Sections 6, 7, 8, 9, 10 and 11 are administrative in nature.

Appendix A contains guidelines for designers of Models which are expected to fit within this architecture.

The key words "MUST", "MUST NOT", "REQUIRED", "SHALL", "SHALL NOT", "SHOULD", "SHOULD NOT", "RECOMMENDED", "MAY", and "OPTIONAL" in this document are to be interpreted as described in [RFC2119].

1.2. SNMP

An SNMP management system contains:

- several (potentially many) nodes, each with an SNMP entity containing command responder and notification originator

applications, which have access to management instrumentation (traditionally called agents);

- at least one SNMP entity containing command generator and/or notification receiver applications (traditionally called a manager) and,
- a management protocol, used to convey management information between the SNMP entities.

SNMP entities executing command generator and notification receiver applications monitor and control managed elements. Managed elements are devices such as hosts, routers, terminal servers, etc., which are monitored and controlled via access to their management information.

It is the purpose of this document to define an architecture which can evolve to realize effective management in a variety of configurations and environments. The architecture has been designed to meet the needs of implementations of:

- minimal SNMP entities with command responder and/or notification originator applications (traditionally called SNMP agents),
- SNMP entities with proxy forwarder applications (traditionally called SNMP proxy agents),
- command line driven SNMP entities with command generator and/or notification receiver applications (traditionally called SNMP command line managers),
- SNMP entities with command generator and/or notification receiver, plus command responder and/or notification originator applications (traditionally called SNMP mid-level managers or dual-role entities),
- SNMP entities with command generator and/or notification receiver and possibly other types of applications for managing a potentially very large number of managed nodes (traditionally called (network) management stations).

1.3. Goals of this Architecture

This architecture was driven by the following goals:

- Use existing materials as much as possible. It is heavily based on previous work, informally known as SNMPv2u and SNMPv2*, based in turn on SNMPv2p.

- Address the need for secure SET support, which is considered the most important deficiency in SNMPv1 and SNMPv2c.
- Make it possible to move portions of the architecture forward in the standards track, even if consensus has not been reached on all pieces.
- Define an architecture that allows for longevity of the SNMP Frameworks that have been and will be defined.
- Keep SNMP as simple as possible.
- Make it relatively inexpensive to deploy a minimal conforming implementation.
- Make it possible to upgrade portions of SNMP as new approaches become available, without disrupting an entire SNMP framework.
- Make it possible to support features required in large networks, but make the expense of supporting a feature directly related to the support of the feature.

1.4. Security Requirements of this Architecture

Several of the classical threats to network protocols are applicable to the management problem and therefore would be applicable to any Security Model used in an SNMP Management Framework. Other threats are not applicable to the management problem. This section discusses principal threats, secondary threats, and threats which are of lesser importance.

The principal threats against which any Security Model used within this architecture SHOULD provide protection are:

Modification of Information

The modification threat is the danger that some unauthorized entity may alter in-transit SNMP messages generated on behalf of an authorized principal in such a way as to effect unauthorized management operations, including falsifying the value of an object.

Masquerade

The masquerade threat is the danger that management operations not authorized for some principal may be attempted by assuming the identity of another principal that has the appropriate authorizations.

Secondary threats against which any Security Model used within this architecture SHOULD provide protection are:

Message Stream Modification

The SNMP protocol is typically based upon a connectionless transport service which may operate over any subnetwork service. The re-ordering, delay or replay of messages can and does occur through the natural operation of many such subnetwork services. The message stream modification threat is the danger that messages may be maliciously re-ordered, delayed or replayed to an extent which is greater than can occur through the natural operation of a subnetwork service, in order to effect unauthorized management operations.

Disclosure

The disclosure threat is the danger of eavesdropping on the exchanges between SNMP engines. Protecting against this threat may be required as a matter of local policy.

There are at least two threats against which a Security Model within this architecture need not protect, since they are deemed to be of lesser importance in this context:

Denial of Service

A Security Model need not attempt to address the broad range of attacks by which service on behalf of authorized users is denied. Indeed, such denial-of-service attacks are in many cases indistinguishable from the type of network failures with which any viable management protocol must cope as a matter of course.

Traffic Analysis

A Security Model need not attempt to address traffic analysis attacks. Many traffic patterns are predictable - entities may be managed on a regular basis by a relatively small number of management stations - and therefore there is no significant advantage afforded by protecting against traffic analysis.

1.5. Design Decisions

Various design decisions were made in support of the goals of the architecture and the security requirements:

- Architecture

An architecture should be defined which identifies the conceptual boundaries between the documents. Subsystems should be defined which describe the abstract services provided by specific portions of an SNMP framework. Abstract service

interfaces, as described by service primitives, define the abstract boundaries between documents, and the abstract services that are provided by the conceptual subsystems of an SNMP framework.

- Self-contained Documents

Elements of procedure plus the MIB objects which are needed for processing for a specific portion of an SNMP framework should be defined in the same document, and as much as possible, should not be referenced in other documents. This allows pieces to be designed and documented as independent and self-contained parts, which is consistent with the general SNMP MIB module approach. As portions of SNMP change over time, the documents describing other portions of SNMP are not directly impacted. This modularity allows, for example, Security Models, authentication and privacy mechanisms, and message formats to be upgraded and supplemented as the need arises. The self-contained documents can move along the standards track on different time-lines.

This modularity of specification is not meant to be interpreted as imposing any specific requirements on implementation.

- Threats

The Security Models in the Security Subsystem SHOULD protect against the principal and secondary threats: modification of information, masquerade, message stream modification and disclosure. They do not need to protect against denial of service and traffic analysis.

- Remote Configuration

The Security and Access Control Subsystems add a whole new set of SNMP configuration parameters. The Security Subsystem also requires frequent changes of secrets at the various SNMP entities. To make this deployable in a large operational environment, these SNMP parameters must be remotely configurable.

- Controlled Complexity

It is recognized that producers of simple managed devices want to keep the resources used by SNMP to a minimum. At the same time, there is a need for more complex configurations which can spend more resources for SNMP and thus provide more functionality. The design tries to keep the competing requirements of these two environments in balance and allows the more complex environments to logically extend the simple environment.

2. Documentation Overview

The following figure shows the set of documents that fit within the SNMP Architecture.

Oocument Roadmap +	Applica Stateme +	ability * ent 	Coexistence	
 Message Handling				
Transport Mappings	+ +	and	Security	
PDU Handling				
Protocol Operations	+ +	+ + ns	Access Control	
Structure of Management Information	+ Textual Conventions 	0	conformance co	
 MIB Modules writt	en in various fo	ormats A	a :	
Standard v1 RFC 1157 format	Standard v1 RFC 1212 format	+ Historic RFC 14xx format	-+ ++ 	

Those marked with an asterisk (*) are expected to be written in the future. Each of these documents may be replaced or supplemented. This Architecture document specifically describes how new documents fit into the set of documents in the area of Message and PDU handling.

2.1. Document Roadmap

One or more documents may be written to describe how sets of documents taken together form specific Frameworks. The configuration of document sets might change over time, so the "road map" should be maintained in a document separate from the standards documents themselves.

An example of such a roadmap is "Introduction to Version 3 of the Internet-standard Network Management Framework" [RFC2570].

2.2. Applicability Statement

SNMP is used in networks that vary widely in size and complexity, by organizations that vary widely in their requirements of management. Some models will be designed to address specific problems of management, such as message security.

One or more documents may be written to describe the environments to which certain versions of SNMP or models within SNMP would be appropriately applied, and those to which a given model might be inappropriately applied.

2.3. Coexistence and Transition

The purpose of an evolutionary architecture is to permit new models to replace or supplement existing models. The interactions between models could result in incompatibilities, security "holes", and other undesirable effects.

The purpose of Coexistence documents is to detail recognized anomalies and to describe required and recommended behaviors for resolving the interactions between models within the architecture.

Coexistence documents may be prepared separately from model definition documents, to describe and resolve interaction anomalies between a model definition and one or more other model definitions.

Additionally, recommendations for transitions between models may also be described, either in a coexistence document or in a separate document.

One such coexistance document is [SNMP-COEX], "Coexistence between Version 1, Version 2, and Version 3 of the Internet-standard Network Management Framework".

2.4. Transport Mappings

SNMP messages are sent over various transports. It is the purpose of Transport Mapping documents to define how the mapping between SNMP and the transport is done.

2.5. Message Processing

A Message Processing Model document defines a message format, which is typically identified by a version field in an SNMP message header. The document may also define a MIB module for use in message processing and for instrumentation of version-specific interactions.

An SNMP engine includes one or more Message Processing Models, and thus may support sending and receiving multiple versions of SNMP messages.

2.6. Security

Some environments require secure protocol interactions. Security is normally applied at two different stages:

- in the transmission/receipt of messages, and
- in the processing of the contents of messages.

For purposes of this document, "security" refers to message-level security; "access control" refers to the security applied to protocol operations.

Authentication, encryption, and timeliness checking are common functions of message level security.

A security document describes a Security Model, the threats against which the model protects, the goals of the Security Model, the protocols which it uses to meet those goals, and it may define a MIB module to describe the data used during processing, and to allow the remote configuration of message-level security parameters, such as keys.

An SNMP engine may support multiple Security Models concurrently.

2.7. Access Control

During processing, it may be required to control access to managed objects for operations.

An Access Control Model defines mechanisms to determine whether access to a managed object should be allowed. An Access Control Model may define a MIB module used during processing and to allow the remote configuration of access control policies.

2.8. Protocol Operations

SNMP messages encapsulate an SNMP Protocol Data Unit (PDU). SNMP PDUs define the operations performed by the receiving SNMP engine. It is the purpose of a Protocol Operations document to define the operations of the protocol with respect to the processing of the PDUs. Every PDU belongs to one or more of the PDU classes defined below:

1) Read Class:

The Read Class contains protocol operations that retrieve management information. For example, RFC 1905 defines the following protocol operations for the Read Class: GetRequest-PDU, GetNextRequest-PDU, and GetBulkRequest-PDU.

2) Write Class:

The Write Class contains protocol operations which attempt to modify management information. For example, RFC 1905 defines the following protocol operation for the Write Class: SetRequest-PDU.

3) Response Class:

The Response Class contains protocol operations which are sent in response to a previous request. For example, RFC 1905 defines the following for the Response Class: Response-PDU, Report-PDU.

4) Notification Class:

The Notification Class contains protocol operations which send a notification to a notification receiver application. For example, RFC 1905 defines the following operations for the Notification Class: Trapv2-PDU, InformRequest-PDU.

5) Internal Class:

The Internal Class contains protocol operations which are exchanged internally between SNMP engines. For example, RFC 1905 defines the following operations for the Internal Class: Report-PDU.

The preceding five classifications are based on the functional properties of a PDU. It is also useful to classify PDUs based on whether a response is expected:

6) Confirmed Class:

The Confirmed Class contains all protocol operations which cause the receiving SNMP engine to send back a response. For example, RFC 1905 defines the following operations for the Confirmed Class: GetRequest-PDU, GetNextRequest-PDU, GetBulkRequest-PDU, SetRequest-PDU, and InformRequest-PDU.

7) Unconfirmed Class:

The Unconfirmed Class contains all protocol operations which are not acknowledged. For example, RFC 1905 defines the following operations for the Unconfirmed Class: Report-PDU, Trapv2-PDU, and GetResponse-PDU.

An application document defines which Protocol Operations are supported by the application.

2.9. Applications

An SNMP entity normally includes a number of applications. Applications use the services of an SNMP engine to accomplish specific tasks. They coordinate the processing of management information operations, and may use SNMP messages to communicate with other SNMP entities.

Applications documents describe the purpose of an application, the services required of the associated SNMP engine, and the protocol operations and informational model that the application uses to perform management operations.

An application document defines which set of documents are used to specifically define the structure of management information, textual conventions, conformance requirements, and operations supported by the application.

2.10. Structure of Management Information

Management information is viewed as a collection of managed objects, residing in a virtual information store, termed the Management Information Base (MIB). Collections of related objects are defined in MIB modules.

It is the purpose of a Structure of Management Information document to establish the notation for defining objects, modules, and other elements of managed information.

2.11. Textual Conventions

When designing a MIB module, it is often useful to define new types similar to those defined in the SMI, but with more precise semantics, or which have special semantics associated with them. These newly defined types are termed textual conventions, and may be defined in separate documents, or within a MIB module.

2.12. Conformance Statements

It may be useful to define the acceptable lower-bounds of implementation, along with the actual level of implementation achieved. It is the purpose of the Conformance Statements document to define the notation used for these purposes.

2.13. Management Information Base Modules

MIB documents describe collections of managed objects which instrument some aspect of a managed node.

2.13.1. SNMP Instrumentation MIBs

An SNMP MIB document may define a collection of managed objects which instrument the SNMP protocol itself. In addition, MIB modules may be defined within the documents which describe portions of the SNMP architecture, such as the documents for Message processing Models, Security Models, etc. for the purpose of instrumenting those Models, and for the purpose of allowing remote configuration of the Model.

2.14. SNMP Framework Documents

This architecture is designed to allow an orderly evolution of portions of SNMP Frameworks.

Throughout the rest of this document, the term "subsystem" refers to an abstract and incomplete specification of a portion of a Framework, that is further refined by a model specification.

A "model" describes a specific design of a subsystem, defining additional constraints and rules for conformance to the model. A model is sufficiently detailed to make it possible to implement the specification.

An "implementation" is an instantiation of a subsystem, conforming to one or more specific models.

SNMP version 1 (SNMPv1), is the original Internet-standard Network Management Framework, as described in RFCs 1155, 1157, and 1212.

SNMP version 2 (SNMPv2), is the SNMPv2 Framework as derived from the SNMPv1 Framework. It is described in STD 58, RFCs 2578, 2579, 2580, and RFCs 1905-1907. SNMPv2 has no message definition.

The Community-based SNMP version 2 (SNMPv2c), is an experimental SNMP Framework which supplements the SNMPv2 Framework, as described in RFC 1901. It adds the SNMPv2c message format, which is similar to the SNMPv1 message format.

SNMP version 3 (SNMPv3), is an extensible SNMP Framework which supplements the SNMPv2 Framework, by supporting the following:

- a new SNMP message format,
- Security for Messages,
- Access Control, and
- Remote configuration of SNMP parameters.

Other SNMP Frameworks, i.e., other configurations of implemented subsystems, are expected to also be consistent with this architecture.

3. Elements of the Architecture

This section describes the various elements of the architecture and how they are named. There are three kinds of naming:

- 1) the naming of entities,
- 2) the naming of identities, and
- 3) the naming of management information.

This architecture also defines some names for other constructs that are used in the documentation.

3.1. The Naming of Entities

An SNMP entity is an implementation of this architecture. Each such SNMP entity consists of an SNMP engine and one or more associated applications.

The following figure shows details about an SNMP entity and the components within it.

NMP engine (i	dentified by sn	mpEngineID)	+
Dispatcher	Message Processing Subsystem	Security Subsystem	Access Control Subsystem
+	++	++	+
· 	+		·
 pplication(s)		+ + on Proxy Forward	+ der

3.1.1. SNMP engine

An SNMP engine provides services for sending and receiving messages, authenticating and encrypting messages, and controlling access to managed objects. There is a one-to-one association between an SNMP engine and the SNMP entity which contains it.

The engine contains:

- 1) a Dispatcher,
- 2) a Message Processing Subsystem,
- 3) a Security Subsystem, and
- 4) an Access Control Subsystem.

3.1.1.1. snmpEngineID

Within an administrative domain, an snmpEngineID is the unique and unambiguous identifier of an SNMP engine. Since there is a one-to-one association between SNMP engines and SNMP entities, it also uniquely and unambiguously identifies the SNMP entity within that administrative domain. Note that it is possible for SNMP entities in different administrative domains to have the same value for snmpEngineID. Federation of administrative domains may necessitate assignment of new values.

3.1.1.2. Dispatcher

There is only one Dispatcher in an SNMP engine. It allows for concurrent support of multiple versions of SNMP messages in the SNMP engine. It does so by:

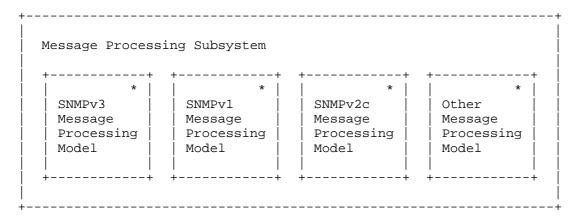
- sending and receiving SNMP messages to/from the network,
- determining the version of an SNMP message and interacting with the corresponding Message Processing Model,
- providing an abstract interface to SNMP applications for delivery of a PDU to an application.
- providing an abstract interface for SNMP applications that allows them to send a PDU to a remote SNMP entity.

3.1.1.3. Message Processing Subsystem

The Message Processing Subsystem is responsible for preparing messages for sending, and extracting data from received messages.

The Message Processing Subsystem potentially contains multiple Message Processing Models as shown in the next figure.

* One or more Message Processing Models may be present.



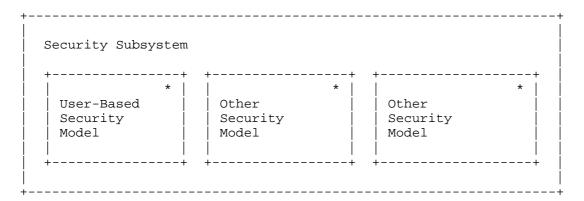
3.1.1.3.1. Message Processing Model

Each Message Processing Model defines the format of a particular version of an SNMP message and coordinates the preparation and extraction of each such version-specific message format.

3.1.1.4. Security Subsystem

The Security Subsystem provides security services such as the authentication and privacy of messages and potentially contains multiple Security Models as shown in the following figure

* One or more Security Models may be present.



3.1.1.4.1. Security Model

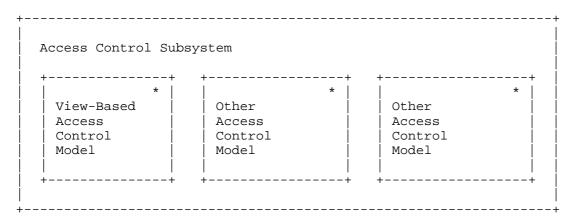
A Security Model specifies the threats against which it protects, the goals of its services, and the security protocols used to provide security services such as authentication and privacy.

3.1.1.4.2. Security Protocol

A Security Protocol specifies the mechanisms, procedures, and MIB objects used to provide a security service such as authentication or privacy.

3.1.2. Access Control Subsystem

The Access Control Subsystem provides authorization services by means of one or more (*) Access Control Models.



SNMPv3 Working Group Standards Track

[Page 19]

3.1.2.1. Access Control Model

An Access Control Model defines a particular access decision function in order to support decisions regarding access rights.

3.1.3. Applications

There are several types of applications, including:

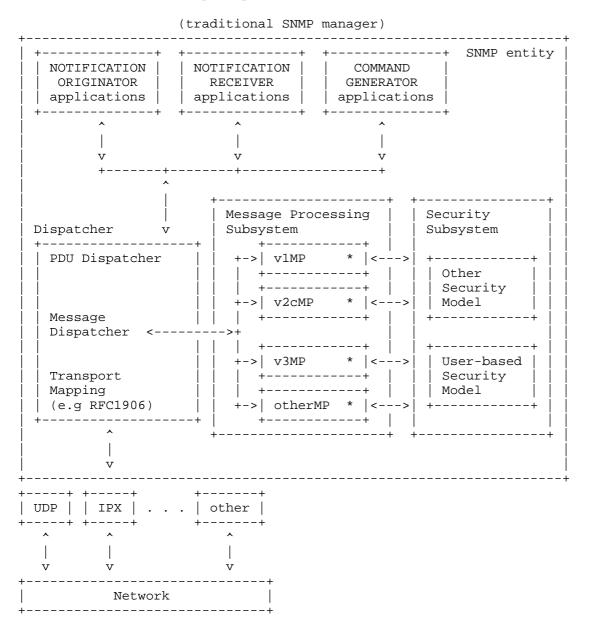
- command generators, which monitor and manipulate management data,
- command responders, which provide access to management data,
- notification originators, which initiate asynchronous messages,
- notification receivers, which process asynchronous messages,
- proxy forwarders, which forward messages between entities.

These applications make use of the services provided by the SNMP engine.

3.1.3.1. SNMP Manager

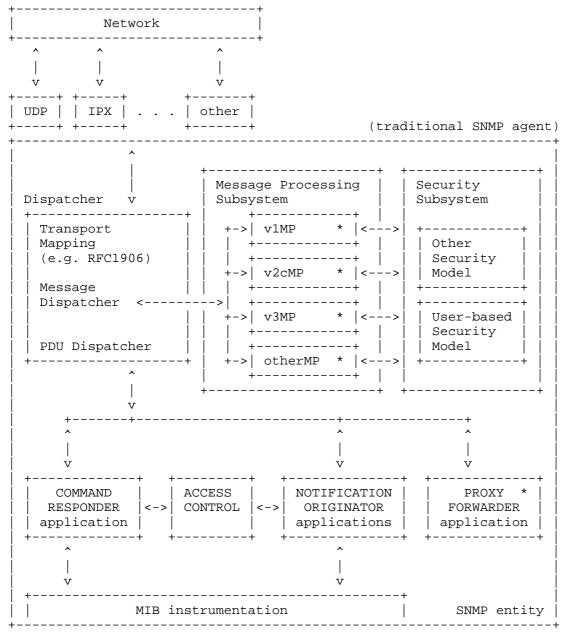
An SNMP entity containing one or more command generator and/or notification receiver applications (along with their associated SNMP engine) has traditionally been called an SNMP manager.

* One or more models may be present.



3.1.3.2. SNMP Agent

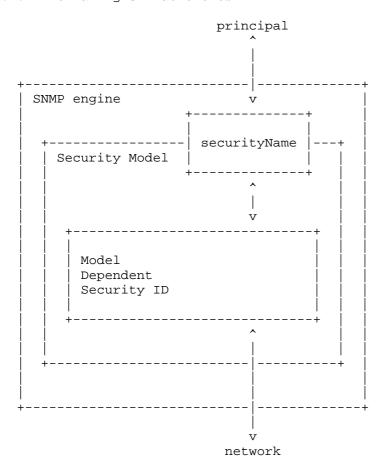
An SNMP entity containing one or more command responder and/or notification originator applications (along with their associated SNMP engine) has traditionally been called an SNMP agent.



SNMPv3 Working Group Standards Track

[Page 22]

3.2. The Naming of Identities



3.2.1. Principal

A principal is the "who" on whose behalf services are provided or processing takes place.

A principal can be, among other things, an individual acting in a particular role; a set of individuals, with each acting in a particular role; an application or a set of applications; and combinations thereof.

3.2.2. securityName

A securityName is a human readable string representing a principal. It has a model-independent format, and can be used outside a particular Security Model.

SNMPv3 Working Group Standards Track

[Page 23]

3.2.3. Model-dependent security ID

A model-dependent security ID is the model-specific representation of a securityName within a particular Security Model.

Model-dependent security IDs may or may not be human readable, and have a model-dependent syntax. Examples include community names, and user names.

The transformation of model-dependent security IDs into securityNames and vice versa is the responsibility of the relevant Security Model.

3.3. The Naming of Management Information

Management information resides at an SNMP entity where a Command Responder Application has local access to potentially multiple contexts. This application uses a contextEngineID equal to the snmpEngineID of its associated SNMP engine.

SNMP engine (ide			
Dispatcher	Message Processing Subsystem	 Security Subsystem	
Command Respond (contextEngine) example context "bridge1" +	ED, example: ab ENames: "bridge2"	cd) " -	" (default)
		+	 v+
MIB instrumer		 +	v+

3.3.1. An SNMP Context

An SNMP context, or just "context" for short, is a collection of management information accessible by an SNMP entity. An item of management information may exist in more than one context. An SNMP entity potentially has access to many contexts.

Typically, there are many instances of each managed object type within a management domain. For simplicity, the method for identifying instances specified by the MIB module does not allow each instance to be distinguished amongst the set of all instances within a management domain; rather, it allows each instance to be identified only within some scope or "context", where there are multiple such contexts within the management domain. Often, a context is a physical device, or perhaps, a logical device, although a context can also encompass multiple devices, or a subset of a single device, or even a subset of multiple devices, but a context is always defined as a subset of a single SNMP entity. Thus, in order to identify an individual item of management information within the management domain, its contextName and contextEngineID must be identified in addition to its object type and its instance.

For example, the managed object type ifDescr [RFC2233], is defined as the description of a network interface. To identify the description of device-X's first network interface, four pieces of information are needed: the snmpEngineID of the SNMP entity which provides access to the management information at device-X, the contextName (device-X), the managed object type (ifDescr), and the instance ("1").

Each context has (at least) one unique identification within the management domain. The same item of management information can exist in multiple contexts. An item of management information may have multiple unique identifications. This occurs when an item of management information exists in multiple contexts, and this also occurs when a context has multiple unique identifications.

The combination of a contextEngineID and a contextName unambiguously identifies a context within an administrative domain; note that there may be multiple unique combinations of contextEngineID and contextName that unambiguously identify the same context.

3.3.2. contextEngineID

Within an administrative domain, a contextEngineID uniquely identifies an SNMP entity that may realize an instance of a context with a particular contextName.

3.3.3. contextName

A contextName is used to name a context. Each contextName MUST be unique within an SNMP entity.

3.3.4. scopedPDU

A scopedPDU is a block of data containing a contextEngineID, a contextName, and a PDU.

The PDU is an SNMP Protocol Data Unit containing information named in the context which is unambiguously identified within an administrative domain by the combination of the contextEngineID and the contextName. See, for example, RFC1905 for more information about SNMP PDUs.

3.4. Other Constructs

3.4.1. maxSizeResponseScopedPDU

The maxSizeResponseScopedPDU is the maximum size of a scopedPDU that a PDU's sender would be willing to accept. Note that the size of a scopedPDU does not include the size of the SNMP message header.

3.4.2. Local Configuration Datastore

The subsystems, models, and applications within an SNMP entity may need to retain their own sets of configuration information.

Portions of the configuration information may be accessible as managed objects.

The collection of these sets of information is referred to as an entity's Local Configuration Datastore (LCD).

3.4.3. securityLevel

This architecture recognizes three levels of security:

- without authentication and without privacy (noAuthNoPriv)
- with authentication but without privacy (authNoPriv)
- with authentication and with privacy (authPriv)

These three values are ordered such that noAuthNoPriv is less than authNoPriv and authNoPriv is less than authPriv.

Every message has an associated securityLevel. All Subsystems (Message Processing, Security, Access Control) and applications are REQUIRED to either supply a value of securityLevel or to abide by the supplied value of securityLevel while processing the message and its contents.

4. Abstract Service Interfaces

Abstract service interfaces have been defined to describe the conceptual interfaces between the various subsystems within an SNMP entity. The abstract service interfaces are intended to help clarify the externally observable behavior of SNMP entities, and are not intended to constrain the structure or organization of implementations in any way. Most specifically, they should not be interpreted as APIs or as requirements statements for APIs.

These abstract service interfaces are defined by a set of primitives that define the services provided and the abstract data elements that are to be passed when the services are invoked. This section lists the primitives that have been defined for the various subsystems.

4.1. Dispatcher Primitives

The Dispatcher typically provides services to the SNMP applications via its PDU Dispatcher. This section describes the primitives provided by the PDU Dispatcher.

4.1.1. Generate Outgoing Request or Notification

The PDU Dispatcher provides the following primitive for an application to send an SNMP Request or Notification to another SNMP entity:

```
statusInformation =
                                                                                                                -- sendPduHandle if success
                                                                                                                 -- errorIndication if failure
      sendPdu(
     sendPdu(
IN transportDomain -- transport domain to be used
IN transportAddress -- transport address to be used
IN messageProcessingModel -- typically, SNMP version
IN securityModel -- Security Model to use
IN securityName -- on behalf of this principal
IN securityLevel -- Level of Security requested
IN contextEngineID -- data from/at this entity
IN contextName -- data from/in this context
IN pduVersion -- the version of the PDU
IN PDU -- SNMP Protocol Data Unit
IN expectResponse -- TRUE or FALSE
      IN
                       expectResponse
```

4.1.2. Process Incoming Request or Notification PDU

The PDU Dispatcher provides the following primitive to pass an incoming SNMP PDU to an application:

```
-- process Request/Notification PDU
processPdu(
  rocessPdu( -- process Request/Notification F
IN messageProcessingModel -- typically, SNMP version
IN securityModel -- Security Model in use
IN securityLevel -- on behalf of this principal
IN securityLevel -- Level of Security
IN contextEngineID -- data from/at this SNMP entity
IN contextName -- data from/in this context
   IN contextName
                                                  -- data from/in this context
                                          -- the version of the PDU
        pduVersion
   IN
                                                    -- SNMP Protocol Data Unit
   IN
         DDII
   IN maxSizeResponseScopedPDU -- maximum size of the Response PDU
   IN stateReference -- reference to state information
-- needed when sending a response
                                                   -- needed when sending a response
          )
```

4.1.3. Generate Outgoing Response

The PDU Dispatcher provides the following primitive for an application to return an SNMP Response PDU to the PDU Dispatcher:

```
result =
                                                                      -- SUCCESS or FAILURE
returnResponsePdu(
   IN messageProcessingModel -- typically, SNMP version
IN securityModel -- Security Model in use
IN securityName -- on behalf of this principal
IN securityLevel -- same as on incoming request
IN contextEngineID -- data from/at this SNMP entity
IN contextName -- data from/in this context
IN pduVersion -- the version of the PDU
IN PDU -- SNMP Protocol Data Unit
                                                                      -- SNMP Protocol Data Unit
    IN
    IN maxSizeResponseScopedPDU -- maximum size sender can accept
    IN stateReference -- reference to state information
-- as presented with the request
IN statusInformation -- success or errorIndication
                                                                     -- error counter OID/value if error
```

4.1.4. Process Incoming Response PDU

The PDU Dispatcher provides the following primitive to pass an incoming SNMP Response PDU to an application:

```
rocessResponsePdu( -- process Response FDU

IN messageProcessingModel -- typically, SNMP version

IN securityModel -- Security Model in use

IN securityName -- on behalf of this principal

IN securityLevel -- Level of Security

IN contextEngineID -- data from/at this SNMP entity

IN contextName -- data from/in this context

IN pduVersion -- the version of the PDU
processResponsePdu(
                                                                                                        -- process Response PDU
     IN PDU -- SNMP Protocol Data Unit
IN statusInformation -- success or errorIndication
IN sendPduHandle -- handle from sendPdu
```

4.1.5. Registering Responsibility for Handling SNMP PDUs

Applications can register/unregister responsibility for a specific contextEngineID, for specific pduTypes, with the PDU Dispatcher according to the following primitives. The list of particular pduTypes that an application can register for is determined by the Message Processing Model(s) supported by the SNMP entity that contains the PDU Dispatcher.

```
statusInformation =
                                 -- success or errorIndication
  registerContextEngineID(
  IN contextEngineID -- take responsibility for this one
  IN
       pduType
                                 -- the pduType(s) to be registered
       )
unregisterContextEngineID(
  IN contextEngineID -- give up responsibility for this one
IN pduType -- the pduType(s) to be unregistered
```

Note that realizations of the registerContextEngineID and unregisterContextEngineID abstract service interfaces may provide implementation-specific ways for applications to register/deregister responsibility for all possible values of the contextEngineID or pduType parameters.

4.2. Message Processing Subsystem Primitives

The Dispatcher interacts with a Message Processing Model to process a specific version of an SNMP Message. This section describes the primitives provided by the Message Processing Subsystem.

4.2.1. Prepare Outgoing SNMP Request or Notification Message

The Message Processing Subsystem provides this service primitive for preparing an outgoing SNMP Request or Notification Message:

status	Information =	success or errorIndication
prep	areOutgoingMessage(
IN	transportDomain	transport domain to be used
IN	transportAddress	transport address to be used
IN	messageProcessingModel	typically, SNMP version
IN	securityModel	Security Model to use
IN	securityName	on behalf of this principal
IN	securityLevel	Level of Security requested
IN	contextEngineID	data from/at this entity
IN	contextName	data from/in this context
IN	pduVersion	the version of the PDU
IN	PDU	SNMP Protocol Data Unit
IN	expectResponse	TRUE or FALSE
IN	sendPduHandle	the handle for matching
		incoming responses
OUT	destTransportDomain	destination transport domain
OUT	${\tt destTransportAddress}$	destination transport address
OUT	outgoingMessage	the message to send
OUT	outgoingMessageLength	its length
)	

4.2.2. Prepare an Outgoing SNMP Response Message

The Message Processing Subsystem provides this service primitive for preparing an outgoing SNMP Response Message:

```
result =
                                                         -- SUCCESS or FAILURE
  preparekesponseMessage(
IN messageProcessingModel -- typically, SNMP version
IN securityModel -- same as on incoming request
IN securityName -- same as on incoming request
IN securityLevel -- same as on incoming request
IN contextEngineID -- data from/at this SNMP entity
IN contextName -- data from/in this context
IN pduVersion -- the version of the PDU
IN PDU -- SNMP Protocol Data Unit
   prepareResponseMessage(
                                                         -- SNMP Protocol Data Unit
   IN maxSizeResponseScopedPDU -- maximum size able to accept
   IN stateReference -- reference to state information
                                                        -- as presented with the request
                                                         -- success or errorIndication
   IN statusInformation
                                                         -- error counter OID/value if error
   OUT destTransportDomain -- destination transport domain
OUT destTransportAddress -- destination transport address
```

```
OUT outgoingMessage
                           -- the message to send
OUT outgoingMessageLength -- its length
```

4.2.3. Prepare Data Elements from an Incoming SNMP Message

The Message Processing Subsystem provides this service primitive for preparing the abstract data elements from an incoming SNMP message:

```
prepareDataElements(
IN transportDomain -- origin transport domain
IN transportAddress -- origin transport address
IN wholeMsg -- as received from the network
IN wholeMsgLength -- as received from the network
OUT messageProcessingModel -- typically, SNMP version
OUT securityModel -- Security Model to use
OUT securityName -- on behalf of this principal
OUT securityLevel -- Level of Security requested
OUT contextEngineID -- data from/at this entity
OUT contextName -- data from/in this context
OUT pduVersion -- the version of the PDU
OUT PDU -- SNMP Protocol Data Unit
OUT pduType -- NamP PDU type
OUT sendPduHandle -- handle for matched request
OUT maxSizeResponseScopedPDU -- maximum size sender can accept
OUT statusInformation -- error counter OID/value if error
-- reference to state information
-- reference to state information
                                                                                                                                                                                                                                                                  -- to be used for possible Response
                                                       )
```

4.3. Access Control Subsystem Primitives

Applications are the typical clients of the service(s) of the Access Control Subsystem.

The following primitive is provided by the Access Control Subsystem to check if access is allowed:

```
statusInformation =
                                                                                     -- success or errorIndication
    isAccessAllowed(

IN securityModel -- Security Model in use

IN securityName -- principal who wants to access

IN securityLevel -- Level of Security

IN viewType -- read, write, or notify view

IN contextName -- context containing variableName

IN variableName -- OID for the managed object
     isAccessAllowed(
```

4.4. Security Subsystem Primitives

The Message Processing Subsystem is the typical client of the services of the Security Subsystem.

4.4.1. Generate a Request or Notification Message

The Security Subsystem provides the following primitive to generate a Request or Notification message:

```
statusInformation =
        generateRequestMsg(
IN messageProcessingModel -- typically, SNMP version
IN globalData -- message header, admin data
IN maxMessageSize -- of the sending SNMP entity
IN securityModel -- for the outgoing message
IN securityEngineID -- authoritative SNMP entity
IN securityName -- on behalf of this principal
IN securityLevel -- Level of Security requested
IN scopedPDU -- message (plaintext) payload
OUT securityParameters -- filled in by Security Module
OUT wholeMsg -- complete generated message
OUT wholeMsgLength -- length of the generated message
           generateRequestMsq(
```

4.4.2. Process Incoming Message

The Security Subsystem provides the following primitive to process an incoming message:

```
statusInformation =
                                                                                   -- errorIndication or success
                                                                                  -- error counter OID/value if error
    processIncomingMsg(
IN messageProcessingModel -- typically, SNMP version
IN maxMessageSize -- of the sending SNMP entity
IN securityParameters -- for the received message
IN securityLevel -- for the received message
IN securityLevel -- Level of Security
IN wholeMsg -- as received on the wire
IN wholeMsgLength -- length as received on the wire
OUT securityEngineID -- identification of the principal
OUT scopedPDU, -- message (plaintext) payload
OUT maxSizeResponseScopedPDU -- maximum size sender can handle
     processIncomingMsg(
     OUT maxSizeResponseScopedPDU -- maximum size sender can handle
     OUT securityStateReference -- reference to security state
-- information, needed for response
```

4.4.3. Generate a Response Message

The Security Subsystem provides the following primitive to generate a Response message:

```
statusInformation =
        generateResponseMsg(
       IN messageProcessingModel -- typically, SNMP version
IN globalData -- message header, admin data
     IN messageProcessingModel -- typically, SNMP version
IN globalData -- message header, admin data
IN maxMessageSize -- of the sending SNMP entity
IN securityModel -- for the outgoing message
IN securityEngineID -- authoritative SNMP entity
IN securityName -- on behalf of this principal
IN securityLevel -- for the outgoing message
IN scopedPDU -- message (plaintext) payload
IN securityStateReference -- information from original request
OUT securityParameters -- filled in by Security Module
OUT wholeMsg -- complete generated message
OUT wholeMsgLength -- length of the generated message
                           )
```

4.5. Common Primitives

These primitive(s) are provided by multiple Subsystems.

4.5.1. Release State Reference Information

All Subsystems which pass stateReference information also provide a primitive to release the memory that holds the referenced state information:

```
stateRelease(
 IN stateReference -- handle of reference to be released
```

4.6. Scenario Diagrams

4.6.1. Command Generator or Notification Originator

This diagram shows how a Command Generator or Notification Originator application requests that a PDU be sent, and how the response is returned (asynchronously) to that application.

Command	Disp	patcher	Mess	sage	Security
Generator	Ī			cessing	Model
	i		Mode		
sendPdu	i			[i
	> 			 	i
		prepareOutgoingMe	egage	 	i
:	i			 	i
:	ľ			 generateReq	nestMsa
•	l I				
:	ľ			 	
•				 <	
•	ļ			` 	
•		<		 	-
•				 	}
•	ļ			 	
•		Send SNMP	i	 	}
•		Request Message	İ	 	-
•	ļ	to Network		 	
•		CO NCCWOIN	77	 	-
•	 		•	! :	!
•			•	•	
:			:	• •	:
:	i		İ		Ī
•	i	Receive SNMP	1	 	i
:	i	Response Message	1	 	i
:	i	from Network	1	 	i
•	i	<	+	 	i
:	i		•	 	i
:	i	prepareDataElem	ents	 	
•	i			 	i
:	i		•	 processInco	minaMsa
:	ľ				>
•	l I			 	
:				 <	
:				`	
•	l I	<		 	ŀ
processRespon	sePdıı İ				
<					
	i				ŀ

SNMPv3 Working Group Standards Track

[Page 36]

4.6.2. Scenario Diagram for a Command Responder Application

This diagram shows how a Command Responder or Notification Receiver application registers for handling a pduType, how a PDU is dispatched to the application after a SNMP message is received, and how the Response is (asynchronously) send back to the network.

Command	Dispatcher	Message .	Security
Responder		Processing Model I	Model
registerContextEngi			
<	Receive SNME Message from Network < prepareDataE	 + lements	
:		process	IncomingMsg
: : processPdu <			
: returnResponsePd 		: : 	
: : : : : : : : : : : : : : : : : : : :		> generate 	ResponseMsg >
:			
: : : : : : : : : : : : : : : : : : : :	 Send SNMP Message to Network	+ 	

SNMPv3 Working Group Standards Track

[Page 37]

5. Managed Object Definitions for SNMP Management Frameworks

SNMP-FRAMEWORK-MIB DEFINITIONS ::= BEGIN

IMPORTS

MODULE-IDENTITY, OBJECT-TYPE,

OBJECT-IDENTITY,

FROM SNMPv2-SMI snmpModules TEXTUAL-CONVENTION FROM SNMPv2-TC MODULE-COMPLIANCE, OBJECT-GROUP FROM SNMPv2-CONF;

snmpFrameworkMIB MODULE-IDENTITY

-- 19 January 1999 LAST-UPDATED "9901190000Z"

ORGANIZATION "SNMPv3 Working Group"

CONTACT-INFO "WG-EMail: snmpv3@tis.com

Subscribe: majordomo@tis.com

In message body: subscribe snmpv3

Chair: Russ Mundy

TIS Labs at Network Associates

postal: 3060 Washington Rd

Glenwood MD 21738

USA

EMail: mundy@tis.com
phone: +1 301 05 +1 301-854-6889

Co-editor Dave Harrington

Cabletron Systems, Inc.

postal: Post Office Box 5005

Mail Stop: Durham 35 Industrial Way

Rochester, NH 03867-5005

USA

EMail: dbh@ctron.com phone: +1 603-337-7357

Co-editor Randy Presuhn

BMC Software, Inc.

postal: 965 Stewart Drive

Sunnyvale, CA 94086

USA

EMail: randy_presuhn@bmc.com

phone: +1 408-616-3100

Co-editor: Bert Wijnen

IBM T.J. Watson Research Schagen 33

postal:

3461 GL Linschoten

Netherlands

EMail: wijnen@vnet.ibm.com phone: +31 348-432-794

DESCRIPTION "The SNMP Management Architecture MIB" -- Revision History

REVISION "9901190000Z" -- 19 January 1999
DESCRIPTION "Updated editors' addresses, fixed typos.

Published as RFC2571.

REVISION "9711200000Z" -- 20 November 1997 DESCRIPTION "The initial version, published in RFC 2271.

::= { snmpModules 10 }

-- Textual Conventions used in the SNMP Management Architecture ***

SnmpEngineID ::= TEXTUAL-CONVENTION

STATUS current

DESCRIPTION "An SNMP engine's administratively-unique identifier.

Objects of this type are for identification, not for addressing, even though it is possible that an address may have been used in the generation of a specific value.

The value for this object may not be all zeros or all 'ff'H or the empty (zero length) string.

The initial value for this object may be configured via an operator console entry or via an algorithmic function. In the latter case, the following example algorithm is recommended.

In cases where there are multiple engines on the same system, the use of this algorithm is NOT appropriate, as it would result in all of those engines ending up with the same ID value.

- 1) The very first bit is used to indicate how the rest of the data is composed.
 - 0 as defined by enterprise using former methods that existed before SNMPv3. See item 2 below.
 - 1 as defined by this architecture, see item 3
 below.

Note that this allows existing uses of the engineID (also known as AgentID [RFC1910]) to co-exist with any new uses.

2) The snmpEngineID has a length of 12 octets.

The first four octets are set to the binary equivalent of the agent's SNMP management private enterprise number as assigned by the Internet Assigned Numbers Authority (IANA). For example, if Acme Networks has been assigned { enterprises 696 }, the first four octets would be assigned '000002b8'H.

The remaining eight octets are determined via one or more enterprise-specific methods. Such methods must be designed so as to maximize the possibility that the value of this object will be unique in the agent's administrative domain. For example, it may be the IP address of the SNMP entity, or the MAC address of one of the interfaces, with each address suitably padded with random octets. If multiple methods are defined, then it is recommended that the first octet indicate the method being used and the remaining octets be a function of the method.

3) The length of the octet strings varies.

The first four octets are set to the binary equivalent of the agent's SNMP management private enterprise number as assigned by the Internet Assigned Numbers Authority (IANA). For example, if Acme Networks has been assigned { enterprises 696 }, the first four octets would be assigned '000002b8'H.

The very first bit is set to 1. For example, the above value for Acme Networks now changes to be '800002b8'H.

The fifth octet indicates how the rest (6th and following octets) are formatted. The values for the fifth octet are:

- 0 reserved, unused.
- 1 IPv4 address (4 octets)

lowest non-special IP address

- 3 MAC address (6 octets)
 lowest IEEE MAC address, canonical
 order
- 4 Text, administratively assigned Maximum remaining length 27
- 5 Octets, administratively assigned Maximum remaining length 27

6-127 - reserved, unused

127-255 - as defined by the enterprise
Maximum remaining length 27

SYNTAX

OCTET STRING (SIZE(5..32))

 ${\tt SnmpSecurityModel} \ ::= \ {\tt TEXTUAL-CONVENTION}$

STATUS current

DESCRIPTION "An identifier that uniquely identifies a securityModel of the Security Subsystem within the SNMP Management Architecture.

The values for securityModel are allocated as follows:

- The zero value is reserved.
- Values between 1 and 255, inclusive, are reserved for standards-track Security Models and are managed by the Internet Assigned Numbers Authority (IANA).
- Values greater than 255 are allocated to enterprise-specific Security Models. An enterprise-specific securityModel value is defined to be:

enterpriseID * 256 + security model within enterprise

For example, the fourth Security Model defined by the enterprise whose enterpriseID is 1 would be 260.

This scheme for allocation of securityModel values allows for a maximum of 255 standards-based Security Models, and for a maximum of 255 Security Models per enterprise.

It is believed that the assignment of new securityModel values will be rare in practice because the larger the number of simultaneously utilized Security Models, the larger the chance that interoperability will suffer. Consequently, it is believed that such a range will be sufficient. In the unlikely event that the standards committee finds this number to be insufficient over time, an enterprise number can be allocated to obtain an additional 255 possible values.

Note that the most significant bit must be zero; hence, there are 23 bits allocated for various organizations to design and define non-standard securityModels. This limits the ability to define new proprietary implementations of Security Models to the first 8,388,608 enterprises.

It is worthwhile to note that, in its encoded form, the securityModel value will normally require only a single byte since, in practice, the leftmost bits will be zero for most messages and sign extension is suppressed by the encoding rules.

As of this writing, there are several values of securityModel defined for use with SNMP or reserved for use with supporting MIB objects. They are as follows:

- 0 reserved for 'any'
- 1 reserved for SNMPv1
- 2 reserved for SNMPv2c
- 3 User-Based Security Model (USM)

SYNTAX

INTEGER(0 .. 2147483647)

 $\begin{array}{lll} {\tt SnmpMessageProcessingModel} & ::= & {\tt TEXTUAL-CONVENTION} \\ & {\tt STATUS} & {\tt current} \end{array}$

DESCRIPTION "An identifier that uniquely identifies a Message Processing Model of the Message Processing Subsystem within a SNMP Management Architecture.

SNMPv3 Working Group

Standards Track

[Page 42]

The values for messageProcessingModel are allocated as follows:

- Values between 0 and 255, inclusive, are reserved for standards-track Message Processing Models and are managed by the Internet Assigned Numbers Authority (IANA).
- Values greater than 255 are allocated to enterprise-specific Message Processing Models. An enterprise messageProcessingModel value is defined to be:

enterpriseID * 256 +
 messageProcessingModel within enterprise

For example, the fourth Message Processing Model defined by the enterprise whose enterpriseID is 1 would be 260.

This scheme for allocating messageProcessingModel values allows for a maximum of 255 standards-based Message Processing Models, and for a maximum of 255 Message Processing Models per enterprise.

It is believed that the assignment of new messageProcessingModel values will be rare in practice because the larger the number of simultaneously utilized Message Processing Models, the larger the chance that interoperability will suffer. It is believed that such a range will be sufficient. In the unlikely event that the standards committee finds this number to be insufficient over time, an enterprise number can be allocated to obtain an additional 256 possible values.

Note that the most significant bit must be zero; hence, there are 23 bits allocated for various organizations to design and define non-standard messageProcessingModels. This limits the ability to define new proprietary implementations of Message Processing Models to the first 8,388,608 enterprises.

It is worthwhile to note that, in its encoded form, the messageProcessingModel value will

normally require only a single byte since, in practice, the leftmost bits will be zero for most messages and sign extension is suppressed by the encoding rules.

As of this writing, there are several values of messageProcessingModel defined for use with SNMP. They are as follows:

```
0 reserved for SNMPv1
```

- 1 reserved for SNMPv2c
- 2 reserved for SNMPv2u and SNMPv2*
- 3 reserved for SNMPv3

SYNTAX

INTEGER(0 .. 2147483647)

SnmpSecurityLevel ::= TEXTUAL-CONVENTION

STATUS current

DESCRIPTION "A Level of Security at which SNMP messages can be sent or with which operations are being processed; in particular, one of:

noAuthNoPriv - without authentication and

without privacy,

authNoPriv - with authentication but

without privacy,

authPriv - with authentication and

with privacy.

These three values are ordered such that noAuthNoPriv is less than authNoPriv and authNoPriv is less than authPriv.

SYNTAX

```
INTEGER { noAuthNoPriv(1),
            authNoPriv(2),
            authPriv(3)
        }
```

SnmpAdminString ::= TEXTUAL-CONVENTION

DISPLAY-HINT "255a" STATUS current

DESCRIPTION "An octet string containing administrative information, preferably in human-readable form.

To facilitate internationalization, this information is represented using the ISO/IEC IS 10646-1 character set, encoded as an octet string using the UTF-8 transformation format

described in [RFC2279].

Since additional code points are added by amendments to the 10646 standard from time to time, implementations must be prepared to encounter any code point from 0x00000000 to 0x7fffffff. Byte sequences that do not correspond to the valid UTF-8 encoding of a code point or are outside this range are prohibited.

The use of control codes should be avoided.

When it is necessary to represent a newline, the control code sequence CR LF should be used.

The use of leading or trailing white space should be avoided.

For code points not directly supported by user interface hardware or software, an alternative means of entry and display, such as hexadecimal, may be provided.

For information encoded in 7-bit US-ASCII, the UTF-8 encoding is identical to the US-ASCII encoding.

UTF-8 may require multiple bytes to represent a single character / code point; thus the length of this object in octets may be different from the number of characters encoded. Similarly, size constraints refer to the number of encoded octets, not the number of characters represented by an encoding.

Note that when this TC is used for an object that is used or envisioned to be used as an index, then a SIZE restriction MUST be specified so that the number of sub-identifiers for any object instance does not exceed the limit of 128, as defined by [RFC1905].

Note that the size of an SnmpAdminString object is measured in octets, not characters.

SYNTAX

OCTET STRING (SIZE (0..255))

```
-- Administrative assignments **************************
snmpFrameworkAdmin
   OBJECT IDENTIFIER ::= { snmpFrameworkMIB 1 }
snmpFrameworkMIBObjects
   OBJECT IDENTIFIER ::= { snmpFrameworkMIB 2 }
snmpFrameworkMIBConformance
   OBJECT IDENTIFIER ::= { snmpFrameworkMIB 3 }
-- the snmpEngine Group *****************************
snmpEngine OBJECT IDENTIFIER ::= { snmpFrameworkMIBObjects 1 }
snmpEngineID OBJECT-TYPE
   SYNTAX
               SnmpEngineID
   MAX-ACCESS read-only
   STATUS current
   DESCRIPTION "An SNMP engine's administratively-unique identifier.
    ::= { snmpEngine 1 }
snmpEngineBoots OBJECT-TYPE
   SYNTAX INTEGER (1..2147483647)
MAX-ACCESS read-only
   STATUS
                current
   DESCRIPTION "The number of times that the SNMP engine has
                (re-)initialized itself since snmpEngineID
                was last configured.
    ::= { snmpEngine 2 }
snmpEngineTime OBJECT-TYPE
   SYNTAX INTEGER (0..2147483647)
UNITS "seconds"
   MAX-ACCESS read-only
   STATUS current
   DESCRIPTION "The number of seconds since the value of
                the snmpEngineBoots object last changed.
                When incrementing this object's value would
                cause it to exceed its maximum,
                snmpEngineBoots is incremented as if a
                re-initialization had occurred, and this
                object's value consequently reverts to zero.
    ::= { snmpEngine 3 }
snmpEngineMaxMessageSize OBJECT-TYPE
             INTEGER (484..2147483647)
```

```
MAX-ACCESS read-only
   STATUS
                current
   DESCRIPTION "The maximum length in octets of an SNMP message
                which this {\tt SNMP} engine can send or receive and
                process, determined as the minimum of the maximum
                message size values supported among all of the
                transports available to and supported by the engine.
    ::= { snmpEngine 4 }
-- Registration Points for Authentication and Privacy Protocols **
snmpAuthProtocols OBJECT-IDENTITY
    STATUS
                current
   DESCRIPTION "Registration point for standards-track
                 authentication protocols used in SNMP Management
                 Frameworks.
    ::= { snmpFrameworkAdmin 1 }
snmpPrivProtocols OBJECT-IDENTITY
   STATUS
                 current
   DESCRIPTION "Registration point for standards-track privacy
                 protocols used in SNMP Management Frameworks.
    ::= { snmpFrameworkAdmin 2 }
-- Conformance information **********************************
snmpFrameworkMIBCompliances
              OBJECT IDENTIFIER ::= {snmpFrameworkMIBConformance 1}
snmpFrameworkMIBGroups
              OBJECT IDENTIFIER ::= {snmpFrameworkMIBConformance 2}
-- compliance statements
snmpFrameworkMIBCompliance MODULE-COMPLIANCE
    STATUS
           current
   DESCRIPTION "The compliance statement for SNMP engines which
                implement the SNMP Management Framework MIB.
   MODULE
             -- this module
       MANDATORY-GROUPS { snmpEngineGroup }
    ::= { snmpFrameworkMIBCompliances 1 }
-- units of conformance
```

END

6. IANA Considerations

This document defines three number spaces administered by IANA, one for security models, another for message processing models, and a third for SnmpEngineID formats.

6.1. Security Models

The SnmpSecurityModel TEXTUAL-CONVENTION values managed by IANA are in the range from 0 to 255 inclusive, and are reserved for standards-track Security Models. If this range should in the future prove insufficient, an enterprise number can be allocated to obtain an additional 255 possible values.

As of this writing, there are several values of securityModel defined for use with SNMP or reserved for use with supporting MIB objects. They are as follows:

```
0 reserved for 'any'
1 reserved for SNMPv1
2 reserved for SNMPv2c
3 User-Based Security Model (USM)
```

6.2. Message Processing Models

The SnmpMessageProcessingModel TEXTUAL-CONVENTION values managed by IANA are in the range 0 to 255, inclusive. Each value uniquely identifies a standards-track Message Processing Model of the Message Processing Subsystem within a SNMP Management Architecture.

Should this range prove insufficient in the future, an enterprise number may be obtained for the standards committee to get an

additional 256 possible values.

As of this writing, there are several values of messageProcessingModel defined for use with SNMP. They are as follows:

- 0 reserved for SNMPv1
- 1 reserved for SNMPv2c
- 2 reserved for SNMPv2u and SNMPv2*
- 3 reserved for SNMPv3

6.3. SnmpEngineID Formats

The SnmpEngineID TEXTUAL-CONVENTION's fifth octet contains a format identifier. The values managed by IANA are in the range 6 to 127, inclusive. Each value uniquely identifies a standards-track SnmpEngineID format.

7. Intellectual Property

The IETF takes no position regarding the validity or scope of any intellectual property or other rights that might be claimed to pertain to the implementation or use of the technology described in this document or the extent to which any license under such rights might or might not be available; neither does it represent that it has made any effort to identify any such rights. Information on the IETF's procedures with respect to rights in standards-track and standards-related documentation can be found in BCP-11. Copies of claims of rights made available for publication and any assurances of licenses to be made available, or the result of an attempt made to obtain a general license or permission for the use of such proprietary rights by implementors or users of this specification can be obtained from the IETF Secretariat.

The IETF invites any interested party to bring to its attention any copyrights, patents or patent applications, or other proprietary rights which may cover technology that may be required to practice this standard. Please address the information to the IETF Executive Director.

8. Acknowledgements

This document is the result of the efforts of the SNMPv3 Working Group. Some special thanks are in order to the following SNMPv3 WG members:

Harald Tveit Alvestrand (Maxware) Dave Battle (SNMP Research, Inc.) Alan Beard (Disney Worldwide Services)

```
Paul Berrevoets (SWI Systemware/Halcyon Inc.)
Martin Bjorklund (Ericsson)
Uri Blumenthal (IBM T.J. Watson Research Center)
Jeff Case (SNMP Research, Inc.)
John Curran (BBN)
Mike Daniele (Compaq Computer Corporation)
T. Max Devlin (Eltrax Systems)
John Flick (Hewlett Packard)
Rob Frye (MCI)
Wes Hardaker (U.C.Davis, Information Technology - D.C.A.S.)
David Harrington (Cabletron Systems Inc.)
Lauren Heintz (BMC Software, Inc.)
N.C. Hien (IBM T.J. Watson Research Center)
Michael Kirkham (InterWorking Labs, Inc.)
Dave Levi (SNMP Research, Inc.)
Louis A Mamakos (UUNET Technologies Inc.)
Joe Marzot (Nortel Networks)
Paul Meyer (Secure Computing Corporation)
Keith McCloghrie (Cisco Systems)
Bob Moore (IBM)
Russ Mundy (TIS Labs at Network Associates)
Bob Natale (ACE*COMM Corporation)
Mike O'Dell (UUNET Technologies Inc.)
Dave Perkins (DeskTalk)
Peter Polkinghorne (Brunel University)
Randy Presuhn (BMC Software, Inc.)
David Reeder (TIS Labs at Network Associates)
David Reid (SNMP Research, Inc.)
Aleksey Romanov (Quality Quorum)
Shawn Routhier (Epilogue)
Juergen Schoenwaelder (TU Braunschweig)
Bob Stewart (Cisco Systems)
Mike Thatcher (Independent Consultant)
Bert Wijnen (IBM T.J. Watson Research Center)
```

The document is based on recommendations of the IETF Security and Administrative Framework Evolution for SNMP Advisory Team. Members of that Advisory Team were:

```
David Harrington (Cabletron Systems Inc.)
Jeff Johnson (Cisco Systems)
David Levi (SNMP Research Inc.)
John Linn (Openvision)
Russ Mundy (Trusted Information Systems) chair
Shawn Routhier (Epilogue)
Glenn Waters (Nortel)
Bert Wijnen (IBM T. J. Watson Research Center)
```

As recommended by the Advisory Team and the SNMPv3 Working Group Charter, the design incorporates as much as practical from previous RFCs and drafts. As a result, special thanks are due to the authors of previous designs known as SNMPv2u and SNMPv2*:

Jeff Case (SNMP Research, Inc.)
David Harrington (Cabletron Systems Inc.)
David Levi (SNMP Research, Inc.)
Keith McCloghrie (Cisco Systems)
Brian O'Keefe (Hewlett Packard)
Marshall T. Rose (Dover Beach Consulting)
Jon Saperia (BGS Systems Inc.)
Steve Waldbusser (International Network Services)
Glenn W. Waters (Bell-Northern Research Ltd.)

9. Security Considerations

This document describes how an implementation can include a Security Model to protect management messages and an Access Control Model to control access to management information.

The level of security provided is determined by the specific Security Model implementation(s) and the specific Access Control Model implementation(s) used.

Applications have access to data which is not secured. Applications SHOULD take reasonable steps to protect the data from disclosure.

It is the responsibility of the purchaser of an implementation to ensure that:

- an implementation complies with the rules defined by this architecture,
- 2) the Security and Access Control Models utilized satisfy the security and access control needs of the organization,
- 3) the implementations of the Models and Applications comply with the model and application specifications,
- 4) and the implementation protects configuration secrets from inadvertent disclosure.

This document also contains a MIB definition module. None of the objects defined is writable, and the information they represent is not deemed to be particularly sensitive. However, if they are deemed

sensitive in a particular environment, access to them should be restricted through the use of appropriately configured Security and Access Control models.

10. References

- [RFC1155] Rose, M. and K. McCloghrie, "Structure and Identification of Management Information for TCP/IP-based internets", STD 16, RFC 1155, May 1990.
- [RFC1157] Case, J., M. Fedor, M. Schoffstall and J. Davin, "The Simple Network Management Protocol", STD 15, RFC 1157, May 1990.
- [RFC1212] Rose, M. and K. McCloghrie, "Concise MIB Definitions", STD 16, RFC 1212, March 1991.
- [RFC1901] The SNMPv2 Working Group, Case, J., McCloghrie, K., Rose, M. and S. Waldbusser, "Introduction to Community-based SNMPv2", RFC 1901, January 1996.
- [RFC2578] McCloghrie, K., Perkins, D. and J. Schoenwaelder,
 "Structure of Management Information Version 2 (SMIv2)",
 STD 58, RFC 2578, April 1999.

- [RFC1905] The SNMPv2 Working Group, Case, J., McCloghrie, K., Rose, M. and S. Waldbusser, "Protocol Operations for Version 2 of the Simple Network Management Protocol (SNMPv2)", RFC 1905, January 1996.
- [RFC1906] The SNMPv2 Working Group, Case, J., McCloghrie, K., Rose, M. and S. Waldbusser, "Transport Mappings for Version 2 of the Simple Network Management Protocol (SNMPv2)", RFC 1906, January 1996.
- [RFC1907] The SNMPv2 Working Group, Case, J., McCloghrie, K., Rose, M. and S. Waldbusser, "Management Information Base for Version 2 of the Simple Network Management Protocol (SNMPv2)", RFC 1907 January 1996.

- [RFC1908] The SNMPv2 Working Group, Case, J., McCloghrie, K., Rose, M. and S. Waldbusser, "Coexistence between Version 1 and Version 2 of the SNMP-standard Network Management Framework", RFC 1908, January 1996.
- [RFC1909] McCloghrie, K., Editor, "An Administrative Infrastructure for SNMPv2", RFC 1909, February 1996.
- [RFC1910] Waters, G., Editor, "User-based Security Model for SNMPv2", RFC 1910, February 1996.
- [RFC2279] Yergeau, F., "UTF-8, a transformation format of ISO 10646", RFC 2279, January, 1998.
- [RFC2119] Bradner, S., "Key words for use in RFCs to Indicate Requirement Levels", BCP 14, RFC 2119, March 1997.
- [BCP-11] Hovey, R. and S. Bradner, "The Organizations Involved in the IETF Standards Process", BCP 11, RFC 2028, October 1996.
- [RFC2233] McCloghrie, K. and F. Kastenholz. "The Interfaces Group MIB using SMIv2", RFC 2233, November 1997.
- [RFC2574] Blumenthal, U. and B. Wijnen, "The User-Based Security Model for Version 3 of the Simple Network Management Protocol (SNMPv3)", RFC 2574, April 1999.
- [RFC2575] Wijnen, B., Presuhn, R. and K. McCloghrie, "View-based Access Control Model for the Simple Network Management Protocol (SNMP)", RFC 2575, April 1999.
- [RFC2573] Levi, D. B., Meyer, P. and B. Stewart, "SNMP Applications", RFC 2573, April 1999.
- [RFC2570] Case, J., Mundy, R., Partain, D. and B. Stewart,
 "Introduction to Version 3 of the Internet-standard
 Network Management Framework", RFC 2570, April 1999.
- [SNMP-COEX] Frye, R., Levi, D. and B. Wijnen, "Coexistence between Version 1, Version 2, and Version 3 of the Internetstandard Network Management Framework", Work in Progress.

11. Editor's Addresses

Bert Wijnen IBM T.J. Watson Research Schagen 33 3461 GL Linschoten Netherlands

Phone: +31 348-432-794 EMail: wijnen@vnet.ibm.com

Dave Harrington Cabletron Systems, Inc Post Office Box 5005 Mail Stop: Durham 35 Industrial Way Rochester, NH 03867-5005 USA

Phone: +1 603-337-7357 EMail: dbh@ctron.com

Randy Presuhn BMC Software, Inc. 965 Stewart Drive Sunnyvale, CA 94086 USA

Phone: +1 408-616-3100 Fax: +1 408-616-3101 EMail: randy_presuhn@bmc.com

APPENDIX A

A. Guidelines for Model Designers

This appendix describes guidelines for designers of models which are expected to fit into the architecture defined in this document.

SNMPv1 and SNMPv2c are two SNMP frameworks which use communities to provide trivial authentication and access control. SNMPv1 and SNMPv2c Frameworks can coexist with Frameworks designed according to this architecture, and modified versions of SNMPv1 and SNMPv2c Frameworks could be designed to meet the requirements of this architecture, but this document does not provide guidelines for that coexistence.

Within any subsystem model, there should be no reference to any specific model of another subsystem, or to data defined by a specific model of another subsystem.

Transfer of data between the subsystems is deliberately described as a fixed set of abstract data elements and primitive functions which can be overloaded to satisfy the needs of multiple model definitions.

Documents which define models to be used within this architecture SHOULD use the standard primitives between subsystems, possibly defining specific mechanisms for converting the abstract data elements into model-usable formats. This constraint exists to allow subsystem and model documents to be written recognizing common borders of the subsystem and model. Vendors are not constrained to recognize these borders in their implementations.

The architecture defines certain standard services to be provided between subsystems, and the architecture defines abstract service interfaces to request these services.

Each model definition for a subsystem SHOULD support the standard service interfaces, but whether, or how, or how well, it performs the service is dependent on the model definition.

A.1. Security Model Design Requirements

A.1.1. Threats

A document describing a Security Model MUST describe how the model protects against the threats described under "Security Requirements of this Architecture", section 1.4.

A.1.2. Security Processing

Received messages MUST be validated by a Model of the Security Subsystem. Validation includes authentication and privacy processing if needed, but it is explicitly allowed to send messages which do not require authentication or privacy.

A received message contains a specified securityLevel to be used during processing. All messages requiring privacy MUST also require authentication.

A Security Model specifies rules by which authentication and privacy are to be done. A model may define mechanisms to provide additional security features, but the model definition is constrained to using (possibly a subset of) the abstract data elements defined in this document for transferring data between subsystems.

Each Security Model may allow multiple security protocols to be used concurrently within an implementation of the model. Each Security Model defines how to determine which protocol to use, given the securityLevel and the security parameters relevant to the message. Each Security Model, with its associated protocol(s) defines how the sending/receiving entities are identified, and how secrets are configured.

Authentication and Privacy protocols supported by Security Models are uniquely identified using Object Identifiers. IETF standard protocols for authentication or privacy should have an identifier defined within the snmpAuthProtocols or the snmpPrivProtocols subtrees. Enterprise specific protocol identifiers should be defined within the enterprise subtree.

For privacy, the Security Model defines what portion of the message is encrypted.

The persistent data used for security should be SNMP-manageable, but the Security Model defines whether an instantiation of the MIB is a conformance requirement.

Security Models are replaceable within the Security Subsystem. Multiple Security Model implementations may exist concurrently within an SNMP engine. The number of Security Models defined by the SNMP community should remain small to promote interoperability.

A.1.3. Validate the security-stamp in a received message

A Message Processing Model requests that a Security Model: - verifies that the message has not been altered,

- authenticates the identification of the principal for whom the message was generated.
- decrypts the message if it was encrypted.

Additional requirements may be defined by the model, and additional services may be provided by the model, but the model is constrained to use the following primitives for transferring data between subsystems. Implementations are not so constrained.

A Message Processing Model uses the processIncomingMsg primitive as described in section 4.4.2.

A.1.4. Security MIBs

Each Security Model defines the MIB module(s) required for security processing, including any MIB module(s) required for the security protocol(s) supported. The MIB module(s) SHOULD be defined concurrently with the procedures which use the MIB module(s). The MIB module(s) are subject to normal access control rules.

The mapping between the model-dependent security ID and the securityName MUST be able to be determined using SNMP, if the modeldependent MIB is instantiated and if access control policy allows access.

A.1.5. Cached Security Data

For each message received, the Security Model caches the state information such that a Response message can be generated using the same security information, even if the Local Configuration Datastore is altered between the time of the incoming request and the outgoing response.

A Message Processing Model has the responsibility for explicitly releasing the cached data if such data is no longer needed. To enable this, an abstract securityStateReference data element is passed from the Security Model to the Message Processing Model.

The cached security data may be implicitly released via the generation of a response, or explicitly released by using the stateRelease primitive, as described in section 4.5.1.

A.2. Message Processing Model Design Requirements

An SNMP engine contains a Message Processing Subsystem which may contain multiple Message Processing Models.

The Message Processing Model MUST always (conceptually) pass the complete PDU, i.e., it never forwards less than the complete list of varBinds.

A.2.1. Receiving an SNMP Message from the Network

Upon receipt of a message from the network, the Dispatcher in the SNMP engine determines the version of the SNMP message and interacts with the corresponding Message Processing Model to determine the abstract data elements.

A Message Processing Model specifies the SNMP Message format it supports and describes how to determine the values of the abstract data elements (like msgID, msgMaxSize, msgFlags, msgSecurityParameters, securityModel, securityLevel etc). A Message Processing Model interacts with a Security Model to provide security processing for the message using the processIncomingMsg primitive, as described in section 4.4.2.

A.2.2. Sending an SNMP Message to the Network

The Dispatcher in the SNMP engine interacts with a Message Processing Model to prepare an outgoing message. For that it uses the following primitives:

- for requests and notifications: prepareOutgoingMessage, as described in section 4.2.1.
- for response messages: prepareResponseMessage, as described in section 4.2.2.

A Message Processing Model, when preparing an Outgoing SNMP Message, interacts with a Security Model to secure the message. For that it uses the following primitives:

- for requests and notifications: generateRequestMsg, as described in section 4.4.1.
- for response messages: generateResponseMsg as described in section 4.4.3.

Once the SNMP message is prepared by a Message Processing Model, the Dispatcher sends the message to the desired address using the appropriate transport.

A.3. Application Design Requirements

Within an application, there may be an explicit binding to a specific SNMP message version, i.e., a specific Message Processing Model, and to a specific Access Control Model, but there should be no reference to any data defined by a specific Message Processing Model or Access Control Model.

Within an application, there should be no reference to any specific Security Model, or any data defined by a specific Security Model.

An application determines whether explicit or implicit access control should be applied to the operation, and, if access control is needed, which Access Control Model should be used.

An application has the responsibility to define any MIB module(s) used to provide application-specific services.

Applications interact with the SNMP engine to initiate messages, receive responses, receive asynchronous messages, and send responses.

A.3.1. Applications that Initiate Messages

Applications may request that the SNMP engine send messages containing SNMP commands or notifications using the sendPdu primitive as described in section 4.1.1.

If it is desired that a message be sent to multiple targets, it is the responsibility of the application to provide the iteration.

The SNMP engine assumes necessary access control has been applied to the PDU, and provides no access control services.

The SNMP engine looks at the "expectResponse" parameter, and if a response is expected, then the appropriate information is cached such that a later response can be associated to this message, and can then be returned to the application. A sendPduHandle is returned to the application so it can later correspond the response with this message as well.

A.3.2. Applications that Receive Responses

The SNMP engine matches the incoming response messages to outstanding messages sent by this SNMP engine, and forwards the response to the associated application using the processResponsePdu primitive, as described in section 4.1.4.

A.3.3. Applications that Receive Asynchronous Messages

When an SNMP engine receives a message that is not the response to a request from this SNMP engine, it must determine to which application the message should be given.

An Application that wishes to receive asynchronous messages registers itself with the engine using the primitive registerContextEngineID as described in section 4.1.5.

An Application that wishes to stop receiving asynchronous messages should unregister itself with the SNMP engine using the primitive unregisterContextEngineID as described in section 4.1.5.

Only one registration per combination of PDU type and contextEngineID is permitted at the same time. Duplicate registrations are ignored. An errorIndication will be returned to the application that attempts to duplicate a registration.

All asynchronously received messages containing a registered combination of PDU type and contextEngineID are sent to the application which registered to support that combination.

The engine forwards the PDU to the registered application, using the processPdu primitive, as described in section 4.1.2.

A.3.4. Applications that Send Responses

Request operations require responses. An application sends a response via the returnResponsePdu primitive, as described in section 4.1.3.

The contextEngineID, contextName, securityModel, securityName, securityLevel, and stateReference parameters are from the initial processPdu primitive. The PDU and statusInformation are the results of processing.

A.4. Access Control Model Design Requirements

An Access Control Model determines whether the specified securityName is allowed to perform the requested operation on a specified managed object. The Access Control Model specifies the rules by which access control is determined.

The persistent data used for access control should be manageable using SNMP, but the Access Control Model defines whether an instantiation of the MIB is a conformance requirement.

The Access Control Model must provide the primitive isAccessAllowed.

B. Full Copyright Statement

Copyright (C) The Internet Society (1999). All Rights Reserved.

This document and translations of it may be copied and furnished to others, and derivative works that comment on or otherwise explain it or assist in its implementation may be prepared, copied, published and distributed, in whole or in part, without restriction of any kind, provided that the above copyright notice and this paragraph are included on all such copies and derivative works. However, this document itself may not be modified in any way, such as by removing the copyright notice or references to the Internet Society or other Internet organizations, except as needed for the purpose of developing Internet standards in which case the procedures for copyrights defined in the Internet Standards process must be followed, or as required to translate it into languages other than English.

The limited permissions granted above are perpetual and will not be revoked by the Internet Society or its successors or assigns.

This document and the information contained herein is provided on an "AS IS" basis and THE INTERNET SOCIETY AND THE INTERNET ENGINEERING TASK FORCE DISCLAIMS ALL WARRANTIES, EXPRESS OR IMPLIED, INCLUDING BUT NOT LIMITED TO ANY WARRANTY THAT THE USE OF THE INFORMATION HEREIN WILL NOT INFRINGE ANY RIGHTS OR ANY IMPLIED WARRANTIES OF MERCHANTABILITY OR FITNESS FOR A PARTICULAR PURPOSE.

Acknowledgement

Funding for the RFC Editor function is currently provided by the Internet Society.