Network Working Group Request for Comments: 3015 Obsoletes: 2885, 2886 Category: Standards Track F. Cuervo
N. Greene
A. Rayhan
Nortel Networks
C. Huitema
Microsoft Corporation
B. Rosen
Marconi
J. Segers
Lucent Technologies
November 2000

Megaco Protocol Version 1.0

Status of this Memo

This document specifies an Internet standards track protocol for the Internet community, and requests discussion and suggestions for improvements. Please refer to the current edition of the "Internet Official Protocol Standards" (STD 1) for the standardization state and status of this protocol. Distribution of this memo is unlimited.

Copyright Notice

Copyright (C) The Internet Society (2000). All Rights Reserved.

Abstract

This document defines the protocol used between elements of a physically decomposed multimedia gateway, i.e. a Media Gateway and a Media Gateway Controller. The document is common text with ITU-T Recommendation H.248 and is a result of applying the changes in RFC 2886 to the text of RFC 2885.

The protocol presented in this document meets the requirements for a media gateway control protocol as presented in RFC 2805.

TABLE OF CONTENTS

1.	SCOPE	6
2.	REFERENCES	6
	2.1 Normative references	6
	2.2 Informative references	
3.	DEFINITIONS	
	ABBREVIATIONS	
	CONVENTIONS	
	CONNECTION MODEL.	
٠.	6.1 Contexts	
	6.1.1 Context Attributes and Descriptors	
	6.1.2 Creating, Deleting and Modifying Contexts	
	6.2 Terminations	
	6.2.1 Termination Dynamics	
	6.2.2 TerminationIDs	
	6.2.3 Packages	
	6.2.4 Termination Properties and Descriptors	
	6.2.4 Termination Properties and Descriptors 6.2.5 Root Termination	
7	COMMANDS	
/ .		
	7.1 Descriptors	
	7.1.1 Specifying Parameters	
	7.1.2 Model Descriptor	
	7.1.4 Media Descriptor	
	7.1.5 Termination State Descriptor	
	7.1.6 Stream Descriptor	
	7.1.7 LocalControl Descriptor	
	7.1.8 Local and Remote Descriptors	
	7.1.9 Events Descriptor	
	7.1.10 EventBuffer Descriptor	
	7.1.11 Signals Descriptor	
	7.1.12 Audit Descriptor	
	7.1.13 ServiceChange Descriptor	
	7.1.14 DigitMap Descriptor	
	7.1.15 Statistics Descriptor	
	7.1.16 Packages Descriptor	
	7.1.17 ObservedEvents Descriptor	
	7.1.18 Topology Descriptor	
	7.2 Command Application Programming Interface	
	7.2.1 Add	
	7.2.2 Modify	
	7.2.3 Subtract	
	7.2.4 Move	
	7.2.5 AuditValue	
	7.2.6 AuditCapabilities	
	7.2.7 Notify	
	7.2.8 ServiceChange	54

7.2.9 Manipulating and Auditing Context Attribute	
7.2.10 Generic Command Syntax	58
7.3 Command Error Codes	58
8. TRANSACTIONS	
8.1 Common Parameters	62
8.1.1 Transaction Identifiers	62
8.1.2 Context Identifiers	62
8.2 Transaction Application Programming Interface	63
8.2.1 TransactionRequest	63
8.2.2 TransactionReply	63
8.2.3 TransactionPending	65
8.3 Messages	65
9. TRANSPORT	
9.1 Ordering of Commands	66
9.2 Protection against Restart Avalanche	67
10. SECURITY CONSIDERATIONS	
10.1 Protection of Protocol Connections	68
10.2 Interim AH scheme	
10.3 Protection of Media Connections	
11. MG-MGC CONTROL INTERFACE	
11.1 Multiple Virtual MGs	
11.2 Cold Start	
11.3 Negotiation of Protocol Version	
11.4 Failure of an MG	
11.5 Failure of an MGC	
12. PACKAGE DEFINITION	
12.1 Guidelines for defining packages	
12.1.1 Package	
12.1.2 Properties	
12.1.3 Events	
12.1.4 Signals	
12.1.5 Statistics	
12.1.6 Procedures	
12.2 Guidelines to defining Properties, Statistics and	
Parameters to Events and Signals	78
12.3 Lists	
12.4 Identifiers	
12.5 Package Registration	
13. IANA CONSIDERATIONS	
13.1 Packages	
13.2 Error Codes	
13.3 ServiceChange Reasons	
ANNEX A: BINARY ENCODING OF THE PROTOCOL (NORMATIVE)	
A.1 Coding of wildcards	
A.2 ASN.1 syntax specification	
A.3 Digit maps and path names	
ANNEX B TEXT ENCODING OF THE PROTOCOL (NORMATIVE)	
B.1 Coding of wildcards	
Dir couring or wirdcards	

B.2 ABNF specification	.100
ANNEX C TAGS FOR MEDIA STREAM PROPERTIES (NORMATIVE)	
C.1 General Media Attributes	.113
C.2 Mux Properties	.114
C.3 General bearer properties	
C.4 General ATM properties	.115
C.5 Frame Relay	.118
C.6 IP	.118
C.7 ATM AAL2	.119
C.8 ATM AAL1	
C.9 Bearer Capabilities	
C.10 AAL5 Properties	
C.11 SDP Equivalents	
C.12 H.245	
ANNEX D TRANSPORT OVER IP (NORMATIVE)	
D.1 Transport over IP/UDP using Application Level Framing.	
D.1.1 Providing At-Most-Once Functionality	.132
D.1.2 Transaction identifiers and three-way handsh	
D.1.3 Computing retransmission timers	
D.1.4 Provisional responses	.134
D.1.5 Repeating Requests, Responses and	
Acknowledgements	
D.2 Using TCP	.136
D.2.1 Providing the At-Most-Once functionality	.137
D.2.1 Providing the At-Most-Once functionality D.2.2 Transaction identifiers and three way handsh	.137 ake
D.2.1 Providing the At-Most-Once functionality D.2.2 Transaction identifiers and three way handsh	.137 ake .137
D.2.1 Providing the At-Most-Once functionality D.2.2 Transaction identifiers and three way handsh D.2.3 Computing retransmission timers	.137 ake .137 .137
D.2.1 Providing the At-Most-Once functionality D.2.2 Transaction identifiers and three way handsh	.137 ake .137 .137
D.2.1 Providing the At-Most-Once functionality D.2.2 Transaction identifiers and three way handsh D.2.3 Computing retransmission timers D.2.4 Provisional responses D.2.5 Ordering of commands	.137 ake .137 .137 .138
D.2.1 Providing the At-Most-Once functionality D.2.2 Transaction identifiers and three way handsh	.137 ake .137 .137 .138
D.2.1 Providing the At-Most-Once functionality D.2.2 Transaction identifiers and three way handsh D.2.3 Computing retransmission timers D.2.4 Provisional responses D.2.5 Ordering of commands ANNEX E BASIC PACKAGES (NORMATIVE) E.1 Generic	.137 ake .137 .137 .138 .138
D.2.1 Providing the At-Most-Once functionality D.2.2 Transaction identifiers and three way handsh D.2.3 Computing retransmission timers D.2.4 Provisional responses D.2.5 Ordering of commands ANNEX E BASIC PACKAGES (NORMATIVE) E.1 Generic E.1.1 Properties	.137 ake .137 .137 .138 .138
D.2.1 Providing the At-Most-Once functionality D.2.2 Transaction identifiers and three way handsh D.2.3 Computing retransmission timers D.2.4 Provisional responses D.2.5 Ordering of commands ANNEX E BASIC PACKAGES (NORMATIVE) E.1 Generic E.1.1 Properties E.1.2 Events	.137 ake .137 .137 .138 .138 .138
D.2.1 Providing the At-Most-Once functionality D.2.2 Transaction identifiers and three way handsh D.2.3 Computing retransmission timers D.2.4 Provisional responses D.2.5 Ordering of commands ANNEX E BASIC PACKAGES (NORMATIVE) E.1 Generic E.1.1 Properties E.1.2 Events E.1.3 Signals	.137 ake .137 .137 .138 .138 .138 .138
D.2.1 Providing the At-Most-Once functionality D.2.2 Transaction identifiers and three way handsh	.137 ake .137 .137 .138 .138 .138 .138 .138 .138
D.2.1 Providing the At-Most-Once functionality D.2.2 Transaction identifiers and three way handsh D.2.3 Computing retransmission timers D.2.4 Provisional responses D.2.5 Ordering of commands ANNEX E BASIC PACKAGES (NORMATIVE) E.1 Generic E.1.1 Properties E.1.2 Events E.1.3 Signals E.1.4 Statistics. E.2 Base Root Package	.137 ake .137 .137 .138 .138 .138 .138 .140 .140
D.2.1 Providing the At-Most-Once functionality D.2.2 Transaction identifiers and three way handsh D.2.3 Computing retransmission timers D.2.4 Provisional responses. D.2.5 Ordering of commands ANNEX E BASIC PACKAGES (NORMATIVE) E.1 Generic. E.1.1 Properties. E.1.2 Events E.1.3 Signals E.1.4 Statistics. E.2 Base Root Package. E.2.1 Properties	.137 ake .137 .137 .138 .138 .138 .138 .140 .140
D.2.1 Providing the At-Most-Once functionality D.2.2 Transaction identifiers and three way handsh D.2.3 Computing retransmission timers D.2.4 Provisional responses. D.2.5 Ordering of commands ANNEX E BASIC PACKAGES (NORMATIVE). E.1 Generic. E.1.1 Properties. E.1.2 Events. E.1.3 Signals. E.1.4 Statistics. E.2 Base Root Package. E.2.1 Properties. E.2.2 Events.	.137 ake .137 .137 .138 .138 .138 .138 .140 .140 .140
D.2.1 Providing the At-Most-Once functionality D.2.2 Transaction identifiers and three way handsh D.2.3 Computing retransmission timers D.2.4 Provisional responses. D.2.5 Ordering of commands ANNEX E BASIC PACKAGES (NORMATIVE) E.1 Generic. E.1.1 Properties. E.1.2 Events E.1.3 Signals E.1.4 Statistics. E.2 Base Root Package. E.2.1 Properties	.137 .137 .137 .138 .138 .138 .138 .140 .140 .140 .142 .142
D.2.1 Providing the At-Most-Once functionality D.2.2 Transaction identifiers and three way handsh D.2.3 Computing retransmission timers D.2.4 Provisional responses. D.2.5 Ordering of commands ANNEX E BASIC PACKAGES (NORMATIVE). E.1 Generic E.1.1 Properties. E.1.2 Events. E.1.3 Signals. E.1.4 Statistics. E.2 Base Root Package. E.2.1 Properties. E.2.2 Events. E.2.3 Signals. E.2.4 Statistics.	.137 ake .137 .137 .137 .138 .138 .138 .138 .140 .140 .140 .142 .142 .142
D.2.1 Providing the At-Most-Once functionality D.2.2 Transaction identifiers and three way handsh D.2.3 Computing retransmission timers D.2.4 Provisional responses. D.2.5 Ordering of commands ANNEX E BASIC PACKAGES (NORMATIVE). E.1 Generic E.1.1 Properties E.1.2 Events E.1.3 Signals E.1.4 Statistics. E.2 Base Root Package E.2.1 Properties E.2.2 Events E.2.3 Signals	.137 ake .137 .137 .138 .138 .138 .138 .140 .140 .140 .142 .142 .142 .142
D.2.1 Providing the At-Most-Once functionality D.2.2 Transaction identifiers and three way handsh D.2.3 Computing retransmission timers. D.2.4 Provisional responses. D.2.5 Ordering of commands. ANNEX E BASIC PACKAGES (NORMATIVE) E.1 Generic. E.1.1 Properties. E.1.2 Events. E.1.3 Signals. E.1.4 Statistics. E.2 Base Root Package. E.2.1 Properties. E.2.2 Events. E.2.3 Signals. E.2.4 Statistics. E.2.4 Statistics. E.2.5 Procedures.	.137 ake .137 .137 .138 .138 .138 .138 .140 .140 .140 .142 .142 .142 .142
D.2.1 Providing the At-Most-Once functionality D.2.2 Transaction identifiers and three way handsh D.2.3 Computing retransmission timers D.2.4 Provisional responses D.2.5 Ordering of commands ANNEX E BASIC PACKAGES (NORMATIVE). E.1 Generic E.1.1 Properties E.1.2 Events E.1.3 Signals E.1.4 Statistics. E.2 Base Root Package E.2.1 Properties E.2.2 Events E.2.3 Signals E.2.4 Statistics E.2.4 Statistics E.2.5 Procedures E.3 Tone Generator Package	.137 ake .137 .137 .138 .138 .138 .138 .138 .140 .140 .140 .142 .142 .142 .142 .142
D.2.1 Providing the At-Most-Once functionality D.2.2 Transaction identifiers and three way handsh D.2.3 Computing retransmission timers. D.2.4 Provisional responses. D.2.5 Ordering of commands. ANNEX E BASIC PACKAGES (NORMATIVE) E.1 Generic. E.1.1 Properties. E.1.2 Events. E.1.3 Signals. E.1.4 Statistics. E.2 Base Root Package. E.2.1 Properties. E.2.2 Events. E.2.3 Signals. E.2.4 Statistics. E.2.4 Statistics. E.2.5 Procedures. E.3.1 Properties.	.137 ake .137 .137 .138 .138 .138 .138 .138 .140 .140 .142 .142 .142 .142 .142 .142
D.2.1 Providing the At-Most-Once functionality D.2.2 Transaction identifiers and three way handsh D.2.3 Computing retransmission timers. D.2.4 Provisional responses. D.2.5 Ordering of commands. ANNEX E BASIC PACKAGES (NORMATIVE) E.1 Generic. E.1.1 Properties. E.1.2 Events. E.1.3 Signals. E.1.4 Statistics. E.2 Base Root Package. E.2.1 Properties. E.2.2 Events. E.2.3 Signals. E.2.4 Statistics. E.2.4 Statistics. E.2.5 Procedures. E.3.1 Tone Generator Package. E.3.1 Properties. E.3.2 Events.	.137 ake .137 .137 .138 .138 .138 .138 .138 .140 .140 .142 .142 .142 .142 .142 .143 .143

Cuervo, et al. Standards Track

[Page 4]

E.4	Tone Detection Package	.144
	E.4.1 Properties	.144
	E.4.2 Events	.144
	E.4.3 Signals	.146
	E.4.4 Statistics	.146
	E.4.5 Procedures	
E.5	Basic DTMF Generator Package	.147
	E.5.1 Properties	.147
	E.5.2 Events	.147
	E.5.3 Signals	.147
	E.5.4 Statistics	.148
	E.5.5 Procedures	.148
E.6	DTMF detection Package	
	E.6.1 Properties	.149
	E.6.2 Events	.149
	E.6.3 Signals	.150
	E.6.4 Statistics	.150
	E.6.5 Procedures	
E.7	Call Progress Tones Generator Package	.151
	E.7.1 Properties	.151
	E.7.2 Events	
	E.7.3 Signals	. 151
	E.7.4 Statistics	
	E.7.5 Procedures	
E.8	Call Progress Tones Detection Package	
	E.8.1 Properties	
	E.8.2 Events	
	E.8.3 Signals	
	E.8.4 Statistics	
	E.8.5 Procedures	
E.9	Analog Line Supervision Package	
	E.9.1 Properties	
	E.9.2 Events	
	E.9.3 Signals	
	E.9.4 Statistics	
	E.9.5 Procedures	
	E.9.6 Error Code	
E.10	0 Basic Continuity Package	
	E.10.1 Properties	
	E.10.2 Events	
	E.10.3 Signals	
	E.10.4 Statistics	
_ 1	E.10.5 Procedures	
Ľ.1.	1 Network Package	
	E.11.1 Properties	
	E.11.2 Events	
	E.11.3 Signals	. тот
	E.11.4 Statistics	161

E.11.5 Procedures
E.12 RTP Package162
E.12.1 Properties162
E.12.2 Events162
E.12.3 Signals163
E.12.4 Statistics163
E.12.5 Procedures164
E.13 TDM Circuit Package164
E.13.1 Properties164
E.13.2 Events165
E.13.3 Signals165
E.13.4 Statistics165
E.13.5 Procedures165
APPENDIX A EXAMPLE CALL FLOWS (INFORMATIVE)166
A.1 Residential Gateway to Residential Gateway Call166
A.1.1 Programming Residential GW Analog Line
Terminations for Idle Behavior166
A.1.2 Collecting Originator Digits and Initiating
Termination168
AUTHORS ADDRESS
FULL COPYRIGHT STATEMENT

1. SCOPE

This document defines the protocol used between elements of a physically decomposed multimedia gateway. There are no functional differences from a system view between a decomposed gateway, with distributed sub-components potentially on more than one physical device, and a monolithic gateway such as described in H.246. This document does not define how gateways, multipoint control units or interactive voice response units (IVRs) work. Instead it creates a general framework that is suitable for these applications.

Packet network interfaces may include IP, ATM or possibly others. The interfaces will support a variety of SCN signalling systems, including tone signalling, ISDN, ISUP, QSIG, and GSM. National variants of these signalling systems will be supported where applicable.

The protocol definition in this document is common text with $\mbox{ITU-T}$ Recommendation H.248. It meets the requirements documented in RFC 2805.

2. REFERENCES

2.1 Normative references

ATM Forum (1994): "User-Network Interface, Version 4.0".

Cuervo, et al. Standards Track

[Page 6]

- ITU-T Recommendation H.225.0: "Call Signalling Protocols and Media Stream Packetization for Packet Based Multimedia Communications Systems".
- ITU-T Recommendation H.235: "Security and encryption for H-Series (H.323 and other H.245-based) multimedia terminals".
- ITU-T Recommendation H.245: "Control Protocol for Multimedia Communication".
- ITU-T Recommendation H.323: "Packet Based Multimedia Communication Systems".
- ITU-T Recommendation I.363.1, "B-ISDN ATM Adaptation Layer specification: Type 1 AAL".
- ITU-T Recommendation I.363.2, "B-ISDN ATM Adaptation Layer specification: Type 2 AAL".
- ITU-T Recommendation I.363.5, "B-ISDN ATM Adaptation Layer specification: Type 5 AAL".
- ITU-T Recommendation I.363.5, "B-ISDN ATM Adaptation Layer specification: Type 5 AAL".
- ITU-T Recommendation I.366.1, "Segmentation and Reassembly Service Specific Convergence Sublayer for the AAL type 2".
- ITU-T Recommendation I.366.2, "AAL type 2 service specific convergence sublayer for trunking".
- ITU-T Recommendation I.371, "Traffic control and congestion control in B-ISDN".
- ITU-T Recommendation Q.763, "Signalling System No. 7 ISDN user part formats and codes".
- ITU-T Recommendation Q.765, "Signalling System No. 7 Application transport mechanism".
- ITU-T Recommendation Q.931: "Digital Subscriber Signalling System No. 1 (DSS 1) ISDN User-Network Interface Layer 3 Specification for Basic Call Control".
- ITU-T Recommendation Q.2630.1, "AAL Type 2 Signalling Protocol (Capability Set 1)".

- ITU-T Recommendation Q.2931, "Broadband Integrated Services Digital Network (B-ISDN) Digital Subscriber Signalling System No. 2 (DSS 2) User-Network Interface (UNI) Layer 3 specification for basic call/connection control".
- ITU-T Recommendation Q.2941.1, "Digital Subscriber Signalling System No. 2 Generic Identifier Transport".
- ITU-T Recommendation Q.2961, "Broadband integrated services digital network (B-ISDN) Digital subscriber signalling system no.2 (DSS 2) additional traffic parameters".
- ITU-T Recommendation Q.2965.1, "Digital subscriber signalling system No. 2 _ Support of Quality of Service classes."
- ITU-T Recommendation Q.2965.2, "Digital subscriber signalling system No. 2 $_$ Signalling of individual Quality of Service parameters."
- ITU-T Recommendation Q.2961.2, "Digital subscriber signalling system No. 2 Additional traffic parameters: Support of ATM transfer capability in the broadband bearer capability information element."
- ITU-T Recommendation X.213, "Information technology Open System Interconnection Network service definition plus Amendment 1 (08/1997), Addition of the Internet protocol address format identifier".
- ITU-T Recommendation V.76~(08/96), "Generic multiplexer using V.42 LAPM-based procedures".
- ITU-T Recommendation X.680 (1997): "Information technology-Abstract Syntax Notation One (ASN.1): Specification of basic notation".
- ITU-T Recommendation H.246 (1998), "Interworking of H-series multimedia terminals with H-series multimedia terminals and voice/voiceband terminals on GSTN and ISDN".
- Rose, M. and D. Cass, "ISO Transport Service on top of the TCP, Version 3", RFC 1006, May 1987.
- Crocker, D. and P. Overell, "Augmented BNF for Syntax Specifications: ABNF", RFC 2234, November 1997.
- Handley, M. and V. Jacobson, "SDP: Session Description Protocol", RFC 2327, April 1998.

Kent, S. and R. Atkinson, "IP Authentication Header", RFC 2402, November 1998.

Kent, S. and R. Atkinson, "IP Encapsulating Security Payload (ESP)",
RFC 2406, November 1998.

2.2 Informative references

ITU-T Recommendation E.180/Q.35 (1998): "Technical characteristics of tones for the telephone service".

CCITT Recommendation G.711 (1988), "Pulse Code Modulation (PCM) of voice frequencies".

ITU-T Recommendation H.221 (05/99), "Frame structure for a 64 to 1920 kbit/s channel in audiovisual teleservices".

ITU-T Recommendation H.223 (1996), "Multiplexing protocol for low bit rate multimedia communication".

Postel, J., "User Datagram Protocol", RFC 768, August 1980.

Postel, J., "Internet protocol", RFC 791, September 1981.

Postel, J., "TRANSMISSION CONTROL PROTOCOL", RFC 793, September 1981.

Simpson, W., "The Point-to-Point Protocol", RFC 1661, July 1994.

Schulzrinne, H., Casner, S., Frederick, R. and V. Jacobson, "RTP: A Transport Protocol for Real-Time Applications", RFC 1889, January 1996.

Schulzrinne, H., "RTP Profile for Audio and Video Audio and Video Conferences with Minimal Control", RFC 1890, January 1996.

Kent, S. and R. Atkinson, "Security Architecture for the Internet Protocol", RFC 2401, November 1998.

Deering, S. and R. Hinden, "Internet Protocol, Version 6 (IPv6) Specification", RFC 2460, December 1998.

Handley, M., Schulzrinne, H., Schooler, E. and J. Rosenberg, "SIP: Session Initiation Protocol", RFC 2543, March 1999.

Greene, N., Ramalho, M. and B. Rosen, "Media Gateway control protocol architecture and requirements", RFC 2805, April 1999.

Cuervo, et al.

Standards Track

[Page 9]

3. DEFINITIONS

Access Gateway: A type of gateway that provides a User to Network Interface (UNI) such as ISDN.

Descriptor: A syntactic element of the protocol that groups related properties. For instance, the properties of a media flow on the MG can be set by the MGC by including the appropriate descriptor in a command.

Media Gateway (MG): The media gateway converts media provided in one type of network to the format required in another type of network. For example, a MG could terminate bearer channels from a switched circuit network (e.g., DS0s) and media streams from a packet network (e.g., RTP streams in an IP network). This gateway may be capable of processing audio, video and T.120 alone or in any combination, and will be capable of full duplex media translations. The MG may also play audio/video messages and perform other IVR functions, or may perform media conferencing.

Media Gateway Controller (MGC): Controls the parts of the call state that pertain to connection control for media channels in a MG.

Multipoint Control Unit (MCU): An entity that controls the setup and coordination of a multi-user conference that typically includes processing of audio, video and data.

Residential Gateway: A gateway that interworks an analogue line to a packet network. A residential gateway typically contains one or two analogue lines and is located at the customer premises.

SCN FAS Signalling Gateway: This function contains the SCN Signalling Interface that terminates SS7, ISDN or other signalling links where the call control channel and bearer channels are collocated in the same physical span.

SCN NFAS Signalling Gateway: This function contains the SCN Signalling Interface that terminates SS7 or other signalling links where the call control channels are separated from bearer channels.

Stream: Bidirectional media or control flow received/sent by a media gateway as part of a call or conference.

Trunk: A communication channel between two switching systems such as a DSO on a Tl or El line.

Trunking Gateway: A gateway between SCN network and packet network that typically terminates a large number of digital circuits.

Cuervo, et al.

Standards Track

[Page 10]

4. ABBREVIATIONS

This recommendation defines the following terms.

Asynchronous Transfer Mode ДΥМ Channel Associated Signalling CAS DTMF Dual Tone Multi-Frequency Facility Associated Signalling FAS Global System for Mobile communications GSM GateWay
Internet Assigned Numbers Authority
Internet Protocol IANA ISUP ISDN User Part Interactive Voice Response IVR Media Gateway
Media Gateway Controller
Non-Facility Associated Signalling
Primary Rate Interface
Public Switched Telephone Network
Quality of Service
Real-time Transport Protocol
Switched Circuit Network
Signalling Gateway Media Gateway MG MGC NFAS PRI PSTN QoS RTP SCN

Signalling Gateway

Signalling System No. 7

5. CONVENTIONS

SG SS7

The key words "MUST", "MUST NOT", "REQUIRED", "SHALL", "SHALL NOT", "SHOULD", "SHOULD NOT", "RECOMMENDED", "MAY", and "OPTIONAL" in this document are to be interpreted as described in RFC2119.

6. CONNECTION MODEL

The connection model for the protocol describes the logical entities, or objects, within the Media Gateway that can be controlled by the Media Gateway Controller. The main abstractions used in the connection model are Terminations and Contexts.

A Termination sources and/or sinks one or more streams. In a multimedia conference, a Termination can be multimedia and sources or sinks multiple media streams. The media stream parameters, as well as modem, and bearer parameters are encapsulated within the Termination.

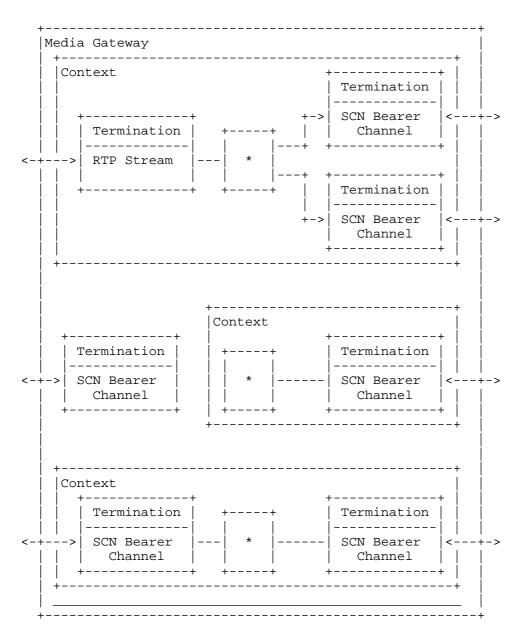


Figure 1: Example of H.248 Connection Model

A Context is an association between a collection of Terminations. There is a special type of Context, the null Context, which contains all Terminations that are not associated to any other Termination. For instance, in a decomposed access gateway, all idle lines are represented by Terminations in the null Context.

Figure 1 above is a graphical depiction of these concepts. The diagram of Figure 1 gives several examples and is not meant to be an all-inclusive illustration. The asterisk box in each of the Contexts represents the logical association of Terminations implied by the Context.

The example below shows an example of one way to accomplish a call-waiting scenario in a decomposed access gateway, illustrating the relocation of a Termination between Contexts. Terminations T1 and T2 belong to Context C1 in a two-way audio call. A second audio call is waiting for T1 from Termination T3. T3 is alone in Context C2. T1 accepts the call from T3, placing T2 on hold. This action results in T1 moving into Context C2, as shown below.

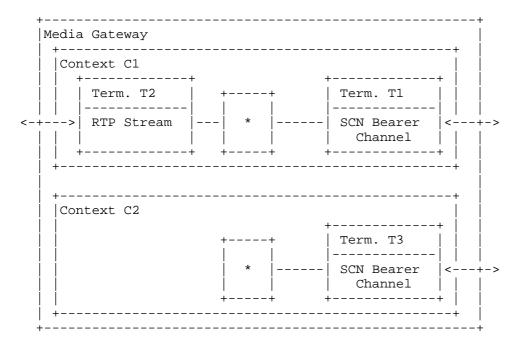


Figure 2: Example Call Waiting Scenario / Alerting Applied to T1

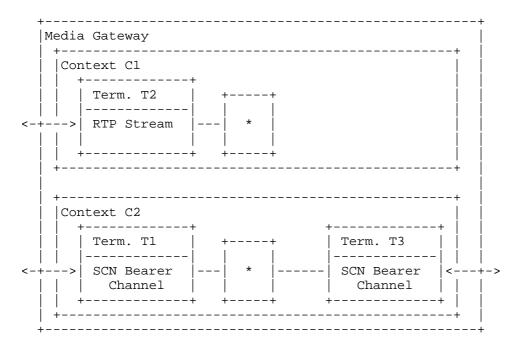


Figure 3. Example Call Waiting Scenario / Answer by T1

6.1 Contexts

A Context is an association between a number of Terminations. The Context describes the topology (who hears/sees whom) and the media mixing and/or switching parameters if more than two Terminations are involved in the association.

There is a special Context called the null Context. It contains Terminations that are not associated to any other Termination. Terminations in the null Context can have their parameters examined or modified, and may have events detected on them.

In general, an Add command is used to add Terminations to Contexts. If the MGC does not specify an existing Context to which the Termination is to be added, the MG creates a new Context. A Termination may be removed from a Context with a Subtract command, and a Termination may be moved from one Context to another with a Move command. A Termination SHALL exist in only one Context at a time.

The maximum number of Terminations in a Context is a MG property. Media gateways that offer only point-to-point connectivity might allow at most two Terminations per Context. Media gateways that support multipoint conferences might allow three or more terminations per Context.

6.1.1 Context Attributes and Descriptors

The attributes of Contexts are:

- * ContextID.
- * The topology (who hears/sees whom).

 The topology of a Context describes the flow of media between the Terminations within a Context. In contrast, the mode of a Termination (send/receive/_) describes the flow of the media at the ingress/egress of the media gateway.
- * The priority is used for a context in order to provide the MG with information about a certain precedence handling for a context. The MGC can also use the priority to control autonomously the traffic precedence in the MG in a smooth way in certain situations (e.g. restart), when a lot of contexts must be handled simultaneously.
- * An indicator for an emergency call is also provided to allow a preference handling in the MG.

6.1.2 Creating, Deleting and Modifying Contexts

The protocol can be used to (implicitly) create Contexts and modify the parameter values of existing Contexts. The protocol has commands to add Terminations to Contexts, subtract them from Contexts, and to move Terminations between Contexts. Contexts are deleted implicitly when the last remaining Termination is subtracted or moved out.

6.2 Terminations

A Termination is a logical entity on a MG that sources and/or sinks media and/or control streams. A Termination is described by a number of characterizing Properties, which are grouped in a set of Descriptors that are included in commands. Terminations have unique identities (TerminationIDs), assigned by the MG at the time of their creation.

Terminations representing physical entities have a semi-permanent existence. For example, a Termination representing a TDM channel might exist for as long as it is provisioned in the gateway. Terminations representing ephemeral information flows, such as RTP flows, would usually exist only for the duration of their use.

Ephemeral Terminations are created by means of an Add command. They are destroyed by means of a Subtract command. In contrast, when a physical Termination is Added to or Subtracted from a Context, it is taken from or to the null Context, respectively.

Terminations may have signals applied to them. Signals are MG generated media streams such as tones and announcements as well as line signals such as hookswitch. Terminations may be programmed to detect Events, the occurrence of which can trigger notification messages to the MGC, or action by the MG. Statistics may be accumulated on a Termination. Statistics are reported to the MGC upon request (by means of the AuditValue command, see section 7.2.5) and when the Termination is taken out of the call it is in.

Multimedia gateways may process multiplexed media streams. For example, Recommendation H.221 describes a frame structure for multiple media streams multiplexed on a number of digital 64 kbit/s channels. Such a case is handled in the connection model in the following way. For every bearer channel that carries part of the multiplexed streams, there is a Termination. The Terminations that source/sink the digital channels are connected to a separate Termination called the multiplexing Termination. This Termination describes the multiplex used (e.g. how the H.221 frames are carried over the digital channels used). The MuxDescriptor is used to this end. If multiple media are carried, this Termination contains multiple StreamDescriptors. The media streams can be associated with streams sourced/sunk by other Terminations in the Context.

Terminations may be created which represent multiplexed bearers, such as an ATM AAL Type 2 bearer. When a new multiplexed bearer is to be created, an ephemeral termination is created in a context established for this purpose. When the termination is subtracted, the multiplexed bearer is destroyed.

6.2.1 Termination Dynamics

The protocol can be used to create new Terminations and to modify property values of existing Terminations. These modifications include the possibility of adding or removing events and/or signals. The Termination properties, and events and signals are described in

the ensuing sections. An MGC can only release/modify terminations and the resources that the termination represents which it has previously seized via, e.g., the Add command.

6.2.2 TerminationIDs

Terminations are referenced by a TerminationID, which is an arbitrary schema chosen by the MG.

TerminationIDs of physical Terminations are provisioned in the Media Gateway. The TerminationIDs may be chosen to have structure. For instance, a TerminationID may consist of trunk group and a trunk within the group.

A wildcarding mechanism using two types of wildcards can be used with TerminationIDs. The two wildcards are ALL and CHOOSE. The former is used to address multiple Terminations at once, while the latter is used to indicate to a media gateway that it must select a Termination satisfying the partially specified TerminationID. This allows, for instance, that a MGC instructs a MG to choose a circuit within a trunk group.

When ALL is used in the TerminationID of a command, the effect is identical to repeating the command with each of the matching TerminationIDs. Since each of these commands may generate a response, the size of the entire response may be large. If individual responses are not required, a wildcard response may be requested. In such a case, a single response is generated, which contains the UNION of all of the individual responses which otherwise would have been generated, with duplicate values suppressed. For instance, given a Termination Ta with properties p1=a, p2=b and Termination Tb with properties p2=c, p3=d, a UNION response would consist of a wildcarded TerminationId and the sequence of properties p1=a, p2=b,c and p3=d. Wildcard response may be particularly useful in the Audit commands.

The encoding of the wildcarding mechanism is detailed in Annexes A and ${\tt B.}$

6.2.3 Packages

Different types of gateways may implement Terminations that have widely differing characteristics. Variations in Terminations are accommodated in the protocol by allowing Terminations to have optional Properties, Events, Signals and Statistics implemented by MGs.

In order to achieve MG/MGC interoperability, such options are grouped into Packages, and a Termination realizes a set of such Packages. More information on definition of packages can be found in section 12. An MGC can audit a Termination to determine which Packages it realizes

Properties, Events, Signals and Statistics defined in Packages, as well as parameters to them, are referenced by identifiers (Ids). Identifiers are scoped. For each package, PropertyIds, EventIds, SignalIds, StatisticsIds and ParameterIds have unique name spaces and the same identifier may be used in each of them. Two PropertyIds in different packages may also have the same identifier, etc.

6.2.4 Termination Properties and Descriptors

Terminations have properties. The properties have unique PropertyIDs. Most properties have default values, which are explicitly defined in this standard or in a package (see Section 12) or set by provisioning. If not provisioned otherwise, all descriptors except TerminationState and LocalControl default to empty/"no value" when a Termination is first created or returned to the null Context. The default contents of the two exceptions are described in sections 7.1.5 and 7.1.7.

There are a number of common properties for Terminations and properties specific to media streams. The common properties are also called the termination state properties. For each media stream, there are local properties and properties of the received and transmitted flows.

Properties not included in the base protocol are defined in Packages. These properties are referred to by a name consisting of the PackageName and a PropertyId. Most properties have default values described in the Package description. Properties may be read-only or read/write. The possible values of a property may be audited, as can their current values. For properties that are read/write, the MGC can set their values. A property may be declared as "Global" which has a single value shared by all terminations realizing the package. Related properties are grouped into descriptors for convenience.

When a Termination is Added to a Context, the value of its read/write properties can be set by including the appropriate descriptors as parameters to the Add command. Properties not mentioned in the command retain their prior values. Similarly, a property of a Termination in a Context may have its value changed by the Modify command. Properties not mentioned in the Modify command retain their prior values. Properties may also have their values changed when a

Cuervo, et al. Standards Track [Page 18]

Termination is moved from one Context to another as a result of a Move command. In some cases, descriptors are returned as output from a command.

The following table lists all of the possible Descriptors and their use. Not all descriptors are legal as input or output parameters to every command.

Cuervo, et al. Standards Track

[Page 19]

Descriptor Name	Description
Modem	Identifies modem type and properties when applicable.
Mux	Describes multiplex type for multimedia terminations (e.g. H.221, H.223, H.225.0) and Terminations forming the input mux.
Media 	A list of media stream specifications (see 7.1.4).
TerminationState 	Properties of a Termination (which can be defined in Packages) that are not stream specific.
Stream	A list of remote/local/localControl descriptors for a single stream.
Local 	Contains properties that specify the media flows that the MG receives from the remote entity.
Remote	Contains properties that specify the media flows that the MG sends to the remote entity.
LocalControl 	Contains properties (which can be defined in packages) that are of interest between the MG and the MGC.
Events	Describes events to be detected by the MG and what to do when an event is detected.
EventBuffer	Describes events to be detected by the MG when Event Buffering is active.
Signals	Describes signals and/or actions to be applied (e.g. Busy Tone) to the Terminations.
Audit	In Audit commands, identifies which information is desired.
Packages	In AuditValue, returns a list of Packages realized by Termination.
DigitMap 	Defines patterns against which sequences of a specified set of events are to be matched so they can be reported as a group rather than singly.
ServiceChange	In ServiceChange, what, why service change occurred, etc.
ObservedEvents	In Notify or AuditValue, report of events observed.
Statistics 	In Subtract and Audit, Report of Statistics kept on a Termination.

6.2.5 Root Termination

Occasionally, a command must refer to the entire gateway, rather than a termination within it. A special TerminationID, "Root" is reserved for this purpose. Packages may be defined on Root. Root thus may have properties, events and statistics (signals are not appropriate for root). Accordingly, the root TerminationID may appear in:

- * a Modify command to change a property or set an event
- * a Notify command to report an event
- * an AuditValue return to examine the values of properties and statistics implemented on root
- * an AuditCapability to determine what properties of root are implemented
- * a ServiceChange to declare the gateway in or out of service.

Any other use of the root TerminationID is an error.

7. COMMANDS

The protocol provides commands for manipulating the logical entities of the protocol connection model, Contexts and Terminations.

Commands provide control at the finest level of granularity supported by the protocol. For example, Commands exist to add Terminations to a Context, modify Terminations, subtract Terminations from a Context, and audit properties of Contexts or Terminations. Commands provide for complete control of the properties of Contexts and Terminations. This includes specifying which events a Termination is to report, which signals/actions are to be applied to a Termination and specifying the topology of a Context (who hears/sees whom).

Most commands are for the specific use of the Media Gateway Controller as command initiator in controlling Media Gateways as command responders. The exceptions are the Notify and ServiceChange commands: Notify is sent from Media Gateway to Media Gateway Controller, and ServiceChange may be sent by either entity. Below is an overview of the commands; they are explained in more detail in section 7.2.

- 1. Add. The Add command adds a termination to a context. The Add command on the first Termination in a Context is used to create a Context.
- 2. Modify. The Modify command modifies the properties, events and signals of a termination.

Cuervo, et al.

Standards Track

[Page 21]

- 3. Subtract. The Subtract command disconnects a Termination from its Context and returns statistics on the Termination's participation in the Context. The Subtract command on the last Termination in a Context deletes the Context.
- 4. Move. The Move command atomically moves a Termination to another context.
- 5. AuditValue. The AuditValue command returns the current state of properties, events, signals and statistics of Terminations.
- 6. AuditCapabilities. The AuditCapabilities command returns all the possible values for Termination properties, events and signals allowed by the Media Gateway.
- 7. Notify. The Notify command allows the Media Gateway to inform the Media Gateway Controller of the occurrence of events in the Media Gateway.
- 8. ServiceChange. The ServiceChange Command allows the Media Gateway to notify the Media Gateway Controller that a Termination or group of Terminations is about to be taken out of service or has just been returned to service. ServiceChange is also used by the MG to announce its availability to an MGC (registration), and to notify the MGC of impending or completed restart of the MG. The MGC may announce a handover to the MG by sending it a ServiceChange command. The MGC may also use ServiceChange to instruct the MG to take a Termination or group of Terminations in or out of service.

These commands are detailed in sections 7.2.1 through 7.2.8

7.1 Descriptors

The parameters to a command are termed Descriptors. A Descriptor consists of a name and a list of items. Some items may have values. Many Commands share common Descriptors. This subsection enumerates these Descriptors. Descriptors may be returned as output from a command. In any such return of descriptor contents, an empty descriptor is represented by its name unaccompanied by any list. Parameters and parameter usage specific to a given Command type are described in the subsection that describes the Command.

7.1.1 Specifying Parameters

Command parameters are structured into a number of descriptors. In general, the text format of descriptors is DescriptorName=<someID>{parm=value, parm=value_.}.

Cuervo, et al. Standards Track

[Page 22]

Parameters may be fully specified, over-specified or under-specified:

- 1. Fully specified parameters have a single, unambiguous value that the command initiator is instructing the command responder to use for the specified parameter.
- 2. Under-specified parameters, using the CHOOSE value, allow the command responder to choose any value it can support.
- 3. Over-specified parameters have a list of potential values. The list order specifies the command initiator's order of preference of selection. The command responder chooses one value from the offered list and returns that value to the command initiator.

If a required descriptor other than the Audit descriptor is unspecified (i.e., entirely absent) from a command, the previous values set in that descriptor for that termination, if any, are retained. A missing Audit descriptor is equivalent to an empty Audit Descriptor. The behavior of the MG with respect to unspecified parameters within a descriptor varies with the descriptor concerned, as indicated in succeeding sections. Whenever a parameter is underspecified or overspecified, the descriptor containing the value chosen by the responder is included as output from the command.

Each command specifies the TerminationId the command operates on. This TerminationId may be "wildcarded". When the TerminationId of a command is wildcarded, the effect shall be as if the command was repeated with each of the TerminationIds matched.

7.1.2 Modem Descriptor

The Modem descriptor specifies the modem type and parameters, if any, required for use in e.g. H.324 and text conversation. The descriptor includes the following modem types: V.18, V.22, V.22bis, V.32, V.32bis, V.34, V.90, V.91, Synchronous ISDN, and allows for extensions. By default, no modem descriptor is present in a Termination.

7.1.3 Multiplex Descriptor

In multimedia calls, a number of media streams are carried on a (possibly different) number of bearers. The multiplex descriptor associates the media and the bearers. The descriptor includes the multiplex type:

- * H.221
- * H.223,
- * H.226,
- * V.76,
- * Possible Extensions

and a set of TerminationIDs representing the multiplexed inputs, in order. For example:

 $Mux = H.221\{ MyT3/1/2, MyT3/2/13, MyT3/3/6, MyT3/21/22 \}$

7.1.4 Media Descriptor

The Media Descriptor specifies the parameters for all the media streams. These parameters are structured into two descriptors, a Termination State Descriptor, which specifies the properties of a termination that are not stream dependent, and one or more Stream Descriptors each of which describes a single media stream.

A stream is identified by a StreamID. The StreamID is used to link the streams in a Context that belong together. Multiple streams exiting a termination shall be synchronized with each other. Within the Stream Descriptor, there are up to three subsidiary descriptors, LocalControl, Local, and Remote. The relationship between these descriptors is thus:

Media Descriptor

TerminationStateDescriptor Stream Descriptor

LocalControl Descriptor
Local Descriptor
Remote Descriptor

As a convenience a LocalControl, Local, or Remote descriptor may be included in the Media Descriptor without an enclosing Stream descriptor. In this case, the StreamID is assumed to be 1.

7.1.5 Termination State Descriptor

The Termination State Descriptor contains the ServiceStates property, the EventBufferControl property and properties of a termination (defined in Packages) that are not stream specific.

The ServiceStates property describes the overall state of the termination (not stream-specific). A Termination can be in one of the following states: "test", "out of service", or "in service". The "test" state indicates that the termination is being tested. The state "out of service" indicates that the termination cannot be used

for traffic. The state "in service" indicates that a termination can be used or is being used for normal traffic. "in service" is the default state.

Values assigned to Properties may be simple values (integer/string/enumeration) or may be underspecified, where more than one value is supplied and the MG may make a choice:

- * Alternative Values: multiple values in a list, one of which must be selected
- * Ranges: minimum and maximum values, any value between min and max must be selected, boundary values included
- * Greater Than/Less Than: value must be greater/less than specified value
- * CHOOSE Wildcard: the MG chooses from the allowed values for the property

The EventBufferControl property specifies whether events are buffered following detection of an event in the Events Descriptor, or processed immediately. See section 7.1.9 for details.

7.1.6 Stream Descriptor

A Stream descriptor specifies the parameters of a single bidirectional stream. These parameters are structured into three descriptors: one that contains termination properties specific to a stream and one each for local and remote flows. The Stream Descriptor includes a StreamID which identifies the stream. Streams are created by specifying a new StreamID on one of the terminations in a Context. A stream is deleted by setting empty Local and Remote descriptors for the stream with ReserveGroup and ReserveValue in LocalControl set to "false" on all terminations in the context that previously supported that stream.

StreamIDs are of local significance between MGC and MG and they are assigned by the MGC. Within a context, StreamID is a means by which to indicate which media flows are interconnected: streams with the same StreamID are connected.

If a termination is moved from one context to another, the effect on the context to which the termination is moved is the same as in the case that a new termination were added with the same StreamIDs as the moved termination.

7.1.7 LocalControl Descriptor

The LocalControl Descriptor contains the Mode property, the ReserveGroup and ReserveValue properties and properties of a termination (defined in Packages) that are stream specific, and are of interest between the MG and the MGC. Values of properties may be underspecified as in section 7.1.1.

The allowed values for the mode property are send-only, receive-only, send/receive, inactive and loop-back. "Send" and "receive" are with respect to the exterior of the context, so that, for example, a stream set to mode=sendonly does not pass received media into the context. Signals and Events are not affected by mode.

The boolean-valued Reserve properties, ReserveValue and ReserveGroup, of a Termination indicate what the MG is expected to do when it receives a local and/or remote descriptor.

If the value of a Reserve property is True, the MG SHALL reserve resources for all alternatives specified in the local and/or remote descriptors for which it currently has resources available. It SHALL respond with the alternatives for which it reserves resources. If it cannot not support any of the alternatives, it SHALL respond with a reply to the MGC that contains empty local and/or remote descriptors.

If the value of a Reserve property is False, the MG SHALL choose one of the alternatives specified in the local descriptor (if present) and one of the alternatives specified in the remote descriptor (if present). If the MG has not yet reserved resources to support the selected alternative, it SHALL reserve the resources. If, on the other hand, it already reserved resources for the Termination addressed (because of a prior exchange with ReserveValue and/or ReserveGroup equal to True), it SHALL release any excess resources it reserved previously. Finally, the MG shall send a reply to the MGC containing the alternatives for the local and/or remote descriptor that it selected. If the MG does not have sufficient resources to support any of the alternatives specified, is SHALL respond with error 510 (insufficient resources).

The default value of ReserveValue and ReserveGroup is False. More information on the use of the two Reserve properties is provided in section 7.1.8.

A new setting of the LocalControl Descriptor completely replaces the previous setting of that descriptor in the MG. Thus to retain information from the previous setting the MGC must include that information in the new setting. If the MGC wishes to delete some

Cuervo, et al.

Standards Track

[Page 26]

information from the existing descriptor, it merely resends the descriptor (in a Modify command) with the unwanted information stripped out.

7.1.8 Local and Remote Descriptors

The MGC uses Local and Remote descriptors to reserve and commit MG resources for media decoding and encoding for the given Stream(s) and Termination to which they apply. The MG includes these descriptors in its response to indicate what it is actually prepared to support. The MG SHALL include additional properties and their values in its response if these properties are mandatory yet not present in the requests made by the MGC (e.g., by specifying detailed video encoding parameters where the MGC only specified the payload type).

Local refers to the media received by the MG and Remote refers to the media sent by the MG.

When text encoding the protocol, the descriptors consist of session descriptions as defined in SDP (RFC2327). In session descriptions sent from the MGC to the MG, the following exceptions to the syntax of RFC 2327 are allowed:

- * the "s=", "t=" and "o=" lines are optional,
- * the use of CHOOSE is allowed in place of a single parameter value,
- * the use of alternatives is allowed in place of a single parameter value.

When multiple session descriptions are provided in one descriptor, the "v=" lines are required as delimiters; otherwise they are optional in session descriptions sent to the MG. Implementations shall accept session descriptions that are fully conformant to RFC2327. When binary encoding the protocol the descriptor consists of groups of properties (tag-value pairs) as specified in Annex C. Each such group may contain the parameters of a session description.

Below, the semantics of the local and remote descriptors are specified in detail. The specification consists of two parts. The first part specifies the interpretation of the contents of the descriptor. The second part specifies the actions the MG must take upon receiving the local and remote descriptors. The actions to be taken by the MG depend on the values of the ReserveValue and ReserveGroup properties of the LocalControl descriptor.

Either the local or the remote descriptor or both may be

- * unspecified (i.e., absent),
- * empty,
- underspecified through use of CHOOSE in a property value,
- * fully specified, or
- * overspecified through presentation of multiple groups of properties and possibly multiple property values in one or more of these groups.

Where the descriptors have been passed from the MGC to the MG, they are interpreted according to the rules given in section 7.1.1, with the following additional comments for clarification:

- (a) An unspecified Local or Remote descriptor is considered to be a missing mandatory parameter. It requires the MG to use whatever was last specified for that descriptor. It is possible that there was no previously-specified value, in which case the descriptor concerned is ignored in further processing of the command.
- (b) An empty Local (Remote) descriptor in a message from the MGC signifies a request to release any resources reserved for the media flow received (sent).
- (c) If multiple groups of properties are present in a Local or Remote descriptor or multiple values within a group, the order of preference is descending.
- (d) Underspecified or overspecified properties within a group of properties sent by the MGC are requests for the MG to choose one or more values which it can support for each of those properties. In case of an overspecified property, the list of values is in descending order of preference.

Subject to the above rules, subsequent action depends on the values of the ReserveValue and ReserveGroup properties in LocalControl.

If ReserveGroup is true, the MG reserves the resources required to support any of the requested property group alternatives that it can currently support. If ReserveValue is true, the MG reserves the resources required to support any of the requested property value alternatives that it can currently support.

NOTE - If a Local or Remote descriptor contains multiple groups of properties, and ReserveGroup is true, then the MG is requested to reserve resources so that it can decode or encode the media stream according to any of the alternatives. For instance, if the Local descriptor contains two groups of properties, one specifying

Cuervo, et al.

Standards Track

[Page 28]

packetized G.711 A-law audio and the other G.723.1 audio, the MG reserves resources so that it can decode one audio stream encoded in either G.711 A-law format or G.723.1 format. The MG does not have to reserve resources to decode two audio streams simultaneously, one encoded in G.711 A-law and one in G.723.1. The intention for the use of ReserveValue is analogous.

If ReserveGroup is true or ReserveValue is true, then the following rules apply.

- * If the MG has insufficient resources to support all alternatives requested by the MGC and the MGC requested resources in both Local and Remote, the MG should reserve resources to support at least one alternative each within Local and Remote.
- * If the MG has insufficient resources to support at least one alternative within a Local (Remote) descriptor received from the MGC, it shall return an empty Local (Remote) in response.
- * In its response to the MGC, when the MGC included Local and Remote descriptors, the MG SHALL include Local and Remote descriptors for all groups of properties and property values it reserved resources for. If the MG is incapable of supporting at least one of the alternatives within the Local (Remote) descriptor received from the MGC, it SHALL return an empty Local (Remote) descriptor.
- * If the Mode property of the LocalControl descriptor is RecvOnly, SendRecv, or Loopback, the MG must be prepared to receive media encoded according to any of the alternatives included in its response to the MGC.
- * If ReserveGroup is False and ReserveValue is false, then the MG SHOULD apply the following rules to resolve Local and Remote to a single alternative each:
- * The MG chooses the first alternative in Local for which it is able to support at least one alternative in Remote.
- * If the MG is unable to support at least one Local and one Remote alternative, it returns Error 510 (Insufficient Resources).
- * The MG returns its selected alternative in each of Local and Remote.

A new setting of a Local or Remote Descriptor completely replaces the previous setting of that descriptor in the MG. Thus to retain information from the previous setting the MGC must include that information in the new setting. If the MGC wishes to delete some

Cuervo, et al. Standards Track [Page 29]

information from the existing descriptor, it merely resends the descriptor (in a Modify command) with the unwanted information stripped out.

7.1.9 Events Descriptor

The EventsDescriptor parameter contains a RequestIdentifier and a list of events that the Media Gateway is requested to detect and report. The RequestIdentifier is used to correlate the request with the notifications that it may trigger. Requested events include, for example, fax tones, continuity test results, and on-hook and off-hook transitions.

Each event in the descriptor contains the Event name, an optional streamID, an optional KeepActive flag, and optional parameters. The Event name consists of a Package Name (where the event is defined) and an EventID. The ALL wildcard may be used for the EventID, indicating that all events from the specified package have to be detected. The default streamID is 0, indicating that the event to be detected is not related to a particular media stream. Events can have parameters. This allows a single event description to have some variation in meaning without creating large numbers of individual events. Further event parameters are defined in the package.

If a digit map completion event is present or implied in the EventsDescriptor, the EventDM parameter is used to carry either the name or the value of the associated digit map. See section 7.1.14 for further details.

When an event is processed against the contents of an active Events descriptor and found to be present in that descriptor ("recognized"), the default action of the MG is to send a Notify command to the MG. Notification may be deferred if the event is absorbed into the current dial string of an active digit map (see section 7.1.14). Any other action is for further study. Moreover, event recognition may cause currently active signals to stop, or may cause the current Events and/or Signals descriptor to be replaced, as described at the end of this section.

If the value of the EventBufferControl property equals LockStep, following detection of such an event, normal handling of events is suspended. Any event which is subsequently detected and occurs in the EventBuffer Descriptor is added to the end of the EventBuffer (a FIFO queue), along with the time that it was detected. The MG SHALL wait for a new EventsDescriptor to be loaded. A new EventsDescriptor can be loaded either as the result of receiving a command with a new EventsDescriptor, or by activating an embedded EventsDescriptor.

If ${\tt EventBufferControl}$ equals ${\tt Off}$, the MG continues processing based on the active ${\tt EventsDescriptor}$.

In the case that an embedded EventsDescriptor being activated, the MG continues event processing based on the newly activated EventsDescriptor (Note - for purposes of EventBuffer handling, activation of an embedded EventsDescriptor is equivalent to receipt of a new EventsDescriptor).

When the MG receives a command with a new EventsDescriptor, one or more events may have been buffered in the EventBuffer in the MG. The value of EventBufferControl then determines how the MG treats such buffered events.

Case 1

If EventBufferControl equals LockStep and the MG receives a new EventsDescriptor it will check the FIFO EventBuffer and take the following actions:

- 1. If the EventBuffer is empty, the MG waits for detection of events based on the new EventsDescriptor.
- 2. If the EventBuffer is non-empty, the MG processes the FIFO queue starting with the first event:
 - a) If the event in the queue is in the events listed in the new EventsDescriptor, the MG acts on the event and removes the event from the EventBuffer. The time stamp of the Notify shall be the time the event was actually detected. The MG then waits for a new EventsDescriptor. While waiting for a new EventsDescriptor, any events detected that appear in the EventsBufferDescriptor will be placed in the EventBuffer. When a new EventsDescriptor is received, the event processing will repeat from step 1.
 - b) If the event is not in the new EventsDescriptor, the MG SHALL discard the event and repeat from step 1.

Case 2

If EventBufferControl equals Off and the MG receives a new EventsDescriptor, it processes new events with the new EventsDescriptor.

If the MG receives a command instructing it to set the value of EventBufferControl to Off, all events in the EventBuffer SHALL be discarded.

Cuervo, et al.

Standards Track

[Page 31]

The MG may report several events in a single Transaction as long as this does not unnecessarily delay the reporting of individual events.

For procedures regarding transmitting the Notify command, refer to the appropriate annex for specific transport considerations.

The default value of EventBufferControl is Off.

Note - Since the EventBufferControl property is in the TerminationStateDescriptor, the MG might receive a command that changes the EventBufferControl property and does not include an EventsDescriptor.

Normally, recognition of an event shall cause any active signals to stop. When KeepActive is specified in the event, the MG shall not interrupt any signals active on the Termination on which the event is detected.

An event can include an Embedded Signals descriptor and/or an Embedded Events Descriptor which, if present, replaces the current Signals/Events descriptor when the event is recognized. It is possible, for example, to specify that the dial-tone Signal be generated when an off-hook Event is recognized, or that the dial-tone Signal be stopped when a digit is recognized. A media gateway controller shall not send EventsDescriptors with an event both marked KeepActive and containing an embedded SignalsDescriptor.

Only one level of embedding is permitted. An embedded EventsDescriptor SHALL NOT contain another embedded EventsDescriptor; an embedded EventsDescriptor may contain an embedded SignalsDescriptor.

An EventsDescriptor received by a media gateway replaces any previous Events Descriptor. Event notification in process shall complete, and events detected after the command containing the new EventsDescriptor executes, shall be processed according to the new EventsDescriptor.

7.1.10 EventBuffer Descriptor

The EventBuffer Descriptor contains a list of events, with their parameters if any, that the MG is requested to detect and buffer when EventBufferControl equals LockStep (see 7.1.9).

7.1.11 Signals Descriptor

A SignalsDescriptor is a parameter that contains the set of signals that the Media Gateway is asked to apply to a Termination. A SignalsDescriptor contains a number of signals and/or sequential

Cuervo, et al. Standards Track [Page 32]

signal lists. A SignalsDescriptor may contain zero signals and sequential signal lists. Support of sequential signal lists is optional.

Signals are defined in packages. Signals shall be named with a Package name (in which the signal is defined) and a SignalID. No wildcard shall be used in the SignalID. Signals that occur in a SignalsDescriptor have an optional StreamID parameter (default is 0, to indicate that the signal is not related to a particular media stream), an optional signal type (see below), an optional duration and possibly parameters defined in the package that defines the signal. This allows a single signal to have some variation in meaning, obviating the need to create large numbers of individual signals.

Finally, the optional parameter "notifyCompletion" allows a MGC to indicate that it wishes to be notified when the signal finishes playout. The possible cases are that the signal timed out, that it was interrupted by an event, that it was halted when a Signals Descriptor was replaced, or that it stopped or never started for other reasons. If the notifyCompletion parameter is not included in a Signals Descriptor, notification is generated only if the signal stopped or was never started for other reasons. For reporting to occur, the signal completion event (see section E.1.2) must be enabled in the currently active Events Descriptor.

The duration is an integer value that is expressed in hundredths of a second.

There are three types of signals:

- * on/off the signal lasts until it is turned off,
- * timeout the signal lasts until it is turned off or a specific period of time elapses,
- * brief the signal duration is so short that it will stop on its own unless a new signal is applied that causes it to stop; no timeout value is needed.

If the signal type is specified in a SignalsDescriptor, it overrides the default signal type (see Section 12.1.4). If duration is specified for an on/off signal, it SHALL be ignored.

A sequential signal list consists of a signal list identifier, a sequence of signals to be played sequentially, and a signal type. Only the trailing element of the sequence of signals in a sequential signal list may be an on/off signal. If the trailing element of the sequence is an on/off signal, the signal type of the sequential signal list shall be on/off as well. If the sequence of signals in a

Cuervo, et al. St

Standards Track

[Page 33]

sequential signal list contains signals of type timeout and the trailing element is not of type on/off, the type of the sequential signal list SHALL be set to timeout. The duration of a sequential signal list with type timeout is the sum of the durations of the signals it contains. If the sequence of signals in a sequential signal list contains only signals of type brief, the type of the sequential signal list SHALL be set to brief. A signal list is treated as a single signal of the specified type when played out.

Multiple signals and sequential signal lists in the same SignalsDescriptor shall be played simultaneously.

Signals are defined as proceeding from the termination towards the exterior of the Context unless otherwise specified in a package. When the same Signal is applied to multiple Terminations within one Transaction, the MG should consider using the same resource to generate these Signals.

Production of a Signal on a Termination is stopped by application of a new SignalsDescriptor, or detection of an Event on the Termination (see section 7.1.9).

A new SignalsDescriptor replaces any existing SignalsDescriptor. Any signals applied to the Termination not in the replacement descriptor shall be stopped, and new signals are applied, except as follows. Signals present in the replacement descriptor and containing the KeepActive flagshall be continued if they are currently playing and have not already completed. If a replacement signal descriptor contains a signal that is not currently playing and contains the KeepActive flag, that signal SHALL be ignored. If the replacement descriptor contains a sequential signal list with the same identifier as the existing descriptor, then

- * the signal type and sequence of signals in the sequential signal list in the replacement descriptor shall be ignored, and
- * the playing of the signals in the sequential signal list in the existing descriptor shall not be interrupted.

7.1.12 Audit Descriptor

The Audit Descriptor specifies what information is to be audited. The Audit Descriptor specifies the list of descriptors to be returned. Audit may be used in any command to force the return of a descriptor even if the descriptor in the command was not present, or had no underspecified parameters. Possible items in the Audit Descriptor are:

Cuervo, et al.

Standards Track

[Page 34]

+ Modem
Mux
Events
 Media
 Signals
ObservedEvents
 DigitMap
Statistics
Packages
 EventBuffer

Audit may be empty, in which case, no descriptors are returned. This is useful in Subtract, to inhibit return of statistics, especially when using wildcard.

7.1.13 ServiceChange Descriptor

The ServiceChangeDescriptor contains the following parameters:

- * ServiceChangeMethod
- * ServiceChangeReason
- * ServiceChangeAddress
- * ServiceChangeDelay
- * ServiceChangeProfile
- * ServiceChangeVersion
- * ServiceChangeMGCId
- * TimeStamp
- * Extension.

See section 7.2.8.

7.1.14 DigitMap Descriptor

7.1.14.1 DigitMap Definition, Creation, Modification and Deletion

A DigitMap is a dialing plan resident in the Media Gateway used for detecting and reporting digit events received on a Termination. The DigitMap Descriptor contains a DigitMap name and the DigitMap to be assigned. A digit map may be preloaded into the MG by management action and referenced by name in an EventsDescriptor, may be defined dynamically and subsequently referenced by name, or the actual digitmap itself may be specified in the EventsDescriptor. It is permissible for a digit map completion event within an Events Descriptor to refer by name to a DigitMap which is defined by a DigitMap Descriptor within the same command, regardless of the transmitted order of the respective descriptors.

DigitMaps defined in a DigitMapDescriptor can occur in any of the standard Termination manipulation Commands of the protocol. A DigitMap, once defined, can be used on all Terminations specified by the (possibly wildcarded) TerminationID in such a command. DigitMaps defined on the root Termination are global and can be used on every Termination in the MG, provided that a DigitMap with the same name has not been defined on the given Termination. When a DigitMap is defined dynamically in a DigitMap Descriptor:

- * A new DigitMap is created by specifying a name that is not yet defined. The value shall be present.
- * A DigitMap value is updated by supplying a new value for a name that is already defined. Terminations presently using the digitmap shall continue to use the old definition; subsequent EventsDescriptors specifying the name, including any EventsDescriptor in the command containing the DigitMap descriptor, shall use the new one.
- * A DigitMap is deleted by supplying an empty value for a name that is already defined. Terminations presently using the digitmap shall continue to use the old definition.

7.1.14.2 DigitMap Timers

The collection of digits according to a DigitMap may be protected by three timers, viz. a start timer (T), short timer (S), and long timer (L).

1. The start timer (T) is used prior to any digits having been dialed.

Cuervo, et al.

Standards Track

[Page 36]

- 2. If the Media Gateway can determine that at least one more digit is needed for a digit string to match any of the allowed patterns in the digit map, then the interdigit timer value should be set to a long (L) duration (e.g. 16 seconds).
- 3. If the digit string has matched one of the patterns in a digit map, but it is possible that more digits could be received which would cause a match with a different pattern, then instead of reporting the match immediately, the MG must apply the short timer (S) and wait for more digits.

The timers are configurable parameters to a DigitMap. The Start timer is started at the beginning of every digit map use, but can be overridden.

7.1.14.3 DigitMap Syntax

The formal syntax of the digit map is described by the DigitMap rule in the formal syntax description of the protocol (see Annex A and Annex B). A DigitMap, according to this syntax, is defined either by a string or by a list of strings. Each string in the list is an alternative event sequence, specified either as a sequence of digit map symbols or as a regular expression of digit map symbols. These digit map symbols, the digits "0" through "9" and letters "A" through a maximum value depending on the signalling system concerned, but never exceeding "K", correspond to specified events within a package which has been designated in the Events Descriptor on the termination to which the digit map is being applied. (The mapping between events and digit map symbols is defined in the documentation for packages associated with channel-associated signalling systems such as DTMF, MF, or R2. Digits "0" through "9" MUST be mapped to the corresponding digit events within the signalling system concerned. Letters should be allocated in logical fashion, facilitating the use of range notation for alternative events.)

The letter "x" is used as a wildcard, designating any event corresponding to symbols in the range "0"-"9". The string may also contain explicit ranges and, more generally, explicit sets of symbols, designating alternative events any one of which satisfies that position of the digit map. Finally, the dot symbol "." stands for zero or more repetitions of the event selector (event, range of events, set of alternative events, or wildcard) that precedes it. As a consequence of the third timing rule above, inter-event timing while matching a terminal dot symbol uses the short timer by default.

In addition to these event symbols, the string may contain "S" and "L" inter-event timing specifiers and the "Z" duration modifier. "S" and "L" respectively indicate that the MG should use the short (S)

timer or the long (L) timer for subsequent events, over-riding the timing rules described above. If an explicit timing specifier is in effect in one alternative event sequence, but none is given in any other candidate alternative, the timer value set by the explicit timing specifier must be used. If all sequences with explicit timing controls are dropped from the candidate set, timing reverts to the default rules given above. Finally, if conflicting timing specifiers are in effect in different alternative sequences, the results are undefined.

A "Z" designates a long duration event: placed in front of the symbol(s) designating the event(s) which satisfy a given digit position, it indicates that that position is satisfied only if the duration of the event exceeds the long-duration threshold. The value of this threshold is assumed to be provisioned in the MG.

7.1.14.4 DigitMap Completion Event

A digit map is active while the events descriptor which invoked it is active and it has not completed. A digit map completes when:

- * a timer has expired, or
- * an alternative event sequence has been matched and no other alternative event sequence in the digit map could be matched through detection of an additional event (unambiguous match), or
- * an event has been detected such that a match to a complete alternative event sequence of the digit map will be impossible no matter what additional events are received.

Upon completion, a digit map completion event as defined in the package providing the events being mapped into the digit map shall be generated. At that point the digit map is deactivated. Subsequent events in the package are processed as per the currently active event processing mechanisms.

7.1.14.5 DigitMap Procedures

Pending completion, successive events shall be processed according to the following rules:

1. The "current dial string", an internal variable, is initially empty. The set of candidate alternative event sequences includes all of the alternatives specified in the digit map.

Cuervo, et al.

Standards Track

[Page 38]

- 2. At each step, a timer is set to wait for the next event, based either on the default timing rules given above or on explicit timing specified in one or more alternative event sequences. If the timer expires and a member of the candidate set of alternatives is fully satisfied, a timeout completion with full match is reported. If the timer expires and part or none of any candidate alternative is satisfied, a timeout completion with partial match is reported.
- 3. If an event is detected before the timer expires, it is mapped to a digit string symbol and provisionally added to the end of the current dial string. The duration of the event (long or not long) is noted if and only if this is relevant in the current symbol position (because at least one of the candidate alternative event sequences includes the "Z" modifier at this position in the sequence).
- 4. The current dial string is compared to the candidate alternative event sequences. If and only if a sequence expecting a long-duration event at this position is matched (i.e. the event had long duration and met the specification for this position), then any alternative event sequences not specifying a long duration event at this position are discarded, and the current dial string is modified by inserting a "Z" in front of the symbol representing the latest event. Any sequence expecting a long-duration event at this position but not matching the observed event is discarded from the candidate set. If alternative event sequences not specifying a long duration event in the given position remain in the candidate set after application of the above rules, the observed event duration is treated as irrelevant in assessing matches to them.
- 5. If exactly one candidate remains and it has been fully matched, a completion event is generated indicating an unambiguous match. If no candidates remain, the latest event is removed from the current dial string and a completion event is generated indicating full match if one of the candidates from the previous step was fully satisfied before the latest event was detected, or partial match otherwise. The event removed from the current dial string will then be reported as per the currently active event processing mechanisms.
- 6. If no completion event is reported out of step 5, processing returns to step 2.

7.1.14.6 DigitMap Activation

A digit map is activated whenever a new event descriptor is applied to the termination or embedded event descriptor is activated, and that event descriptor contains a digit map completion event which itself contains a digit map parameter. Each new activation of a digit map begins at step 1 of the above procedure, with a clear current dial string. Any previous contents of the current dial string from an earlier activation are lost.

7.1.14.7 Interaction of DigitMap and Event Processing

While the digit map is activated, detection is enabled for all events defined in the package containing the specified digit map completion event. Normal event behaviour (e.g. stopping of signals unless the digit completion event has the KeepActive flag enabled) continues to apply for each such event detected, except that:

- * the events in the package containing the specified digit map completion event other than the completion event itself are not individually notified, and
- * an event that triggers a partial match completion event is not recognized and therefore has no side effects until reprocessed following the recognition of the digit map completion event.

7.1.14.8 Wildcards

Note that if a package contains a digit map completion event, then an event specification consisting of the package name with a wildcarded ItemID (Property Name) will activate a digit map if the event includes a digit map parameter. Regardless of whether a digit map is activated, if the package also contains the digit events themselves, this form of event specification will cause the individual events to be reported to the MGC as they are detected.

7.1.14.9 Example

As an example, consider the following dial plan:

_		
	0	Local operator
	00	Long distance operator
	xxxx	Local extension number (starts with 1-7)
	8xxxxxxx	Local number
	#xxxxxxx	Off-site extension
	*xx	Star services
	91xxxxxxxxxx	Long distance number
	9011 + up to 15 digits	International number
٦		

If the DTMF detection package described in Annex E (section E.6) is used to collect the dialled digits, then the dialling plan shown above results in the following digit map:

(0 | 00 | [1-7]xxx | 8xxxxxxx | Fxxxxxxx | Exx | 91xxxxxxxxx | 9011x.)

7.1.15 Statistics Descriptor

The Statistics parameter provides information describing the status and usage of a Termination during its existence within a specific Context. There is a set of standard statistics kept for each termination where appropriate (number of octets sent and received for example). The particular statistical properties that are reported for a given Termination are determined by the Packages realized by the Termination. By default, statistics are reported when the Termination is Subtracted from the Context. This behavior can be overridden by including an empty AuditDescriptor in the Subtract command. Statistics may also be returned from the AuditValue command, or any Add/Move/Modify command using the Audit descriptor. Statistics are cumulative; reporting Statistics does not reset them. Statistics are reset when a Termination is Subtracted from a Context.

7.1.16 Packages Descriptor

Used only with the AuditValue command, the PackageDescriptor returns a list of Packages realized by the Termination.

Cuervo, et al.

Standards Track

[Page 41]

7.1.17 ObservedEvents Descriptor

ObservedEvents is supplied with the Notify command to inform the MGC of which event(s) were detected. Used with the AuditValue command, the ObservedEventsDescriptor returns events in the event buffer which have not been Notified. ObservedEvents contains the RequestIdentifier of the EventsDescriptor that triggered the notification, the event(s) detected and the detection time(s). Detection times are reported with a precision of hundredths of a second. Time is expressed in UTC.

7.1.18 Topology Descriptor

A topology descriptor is used to specify flow directions between terminations in a Context. Contrary to the descriptors in previous sections, the topology descriptor applies to a Context instead of a Termination. The default topology of a Context is that each termination's transmission is received by all other terminations. The Topology Descriptor is optional to implement.

The Topology Descriptor occurs before the commands in an action. It is possible to have an action containing only a Topology Descriptor, provided that the context to which the action applies already exists.

A topology descriptor consists of a sequence of triples of the form (T1, T2, association). T1 and T2 specify Terminations within the Context, possibly using the ALL or CHOOSE wildcard. The association specifies how media flows between these two Terminations as follows.

- * (T1, T2, isolate) means that the Terminations matching T2 do not receive media from the Terminations matching T1, nor vice versa.
- * (T1, T2, oneway) means that the Terminations that match T2 receive media from the Terminations matching T1, but not vice versa. In this case use of the ALL wildcard such that there are Terminations that match both T1 and T2 is not allowed.
- * (T1, T2, bothway) means that the Terminations matching T2 receive media from the Terminations matching T1, and vice versa. In this case it is allowed to use wildcards such that there are Terminations that match both T1 and T2. However, if there is a Termination that matches both, no loopback is introduced.

* the action (see section 8) of which the topology descriptor is part contains an Add command in which a CHOOSE wildcard is used;

Cuervo, et al.

Standards Track

[Page 42]

* if a CHOOSE wildcard occurs in T1 or T2, then a partial name SHALL NOT be specified.

The CHOOSE wildcard in a topology descriptor matches the TerminationID that the MG assigns in the first Add command that uses a CHOOSE wildcard in the same action. An existing Termination that matches T1 or T2 in the Context to which a Termination is added, is connected to the newly added Termination as specified by the topology descriptor. The default association when a termination is not mentioned in the Topology descriptor is bothway (if T3 is added to a context with T1 and T2 with topology (T3,T1,oneway) it will be connected bothway to T2).

The figure below and the table following it show some examples of the effect of including topology descriptors in actions. In these examples it is assumed that the topology descriptors are applied in sequence.

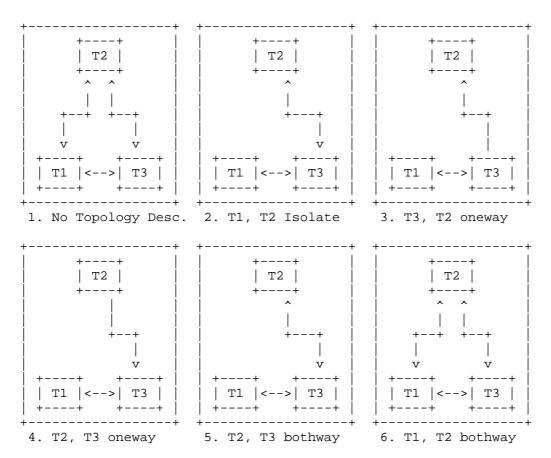


Figure 4: A Sequence Of Example Topologies

	+	
Topology	Description	
1	No topology descriptors	
	opology descriptors are included, all terminations the way connection to all other terminations.	
2	T1, T2, Isolate	
T3 has a k	ne connection between T1 and T2. both way connection with both T1 and T2. T1 and othway connection to T3.	
3	T3, T2, oneway	
A oneway connection from T3 to T2 (i.e. T2 receives media flow from T3). A bothway connection between T1 and T3.		
4	T2, T3, oneway	
A oneway connection between T2 to T3. T1 and T3 remain bothway connected		
5	T2, T3 bothway	
T2 is both as 2.	nway connected to T3. This results in the same	
6	T1, T2 bothway (T2, T3 bothway and T1,T3 bothway may be implied or explicit).	
All terminations have a bothway connection to all other terminations.		
	connection must implemented in such a way that the minations in the Context are not aware of the topology.	

7.2 Command Application Programming Interface

Following is an Application Programming Interface (API) describing the Commands of the protocol. This API is shown to illustrate the Commands and their parameters and is not intended to specify $% \left(\frac{1}{2}\right) =\frac{1}{2}\left(\frac{1}{2}\right)$ implementation (e.g. via use of blocking function calls). It describes the input parameters in parentheses after the command name and the return values in front of the Command. This is only for descriptive purposes; the actual Command syntax and encoding are specified in later subsections. The order of parameters to commands is not fixed. Descriptors may appear as parameters to commands in any order. The descriptors SHALL be processed in the order in which they appear.

All parameters enclosed by square brackets ([. . .]) are considered optional.

7.2.1 Add

The Add Command adds a Termination to a Context.

```
TerminationID
[,MediaDescriptor]
[,ModemDescriptor]
[,MuxDescriptor]
[,EventsDescriptor]
[,SignalsDescriptor]
[,DigitMapDescriptor]
[,ObservedEventsDescriptor]
[,EventBufferDescriptor]
[,StatisticsDescriptor]
[,PackagesDescriptor]
     Add( TerminationID
     [, MediaDescriptor]
     [, ModemDescriptor]
     [, MuxDescriptor]
     [, EventsDescriptor]
     [, SignalsDescriptor]
     [, DigitMapDescriptor]
     [, AuditDescriptor]
```

The TerminationID specifies the termination to be added to the Context. The Termination is either created, or taken from the null Context. For an existing Termination, the TerminationID would be specific. For a Termination that does not yet exist, the TerminationID is specified as CHOOSE in the command. The new TerminationID will be returned. Wildcards may be used in an Add, but such usage would be unusual. If the wildcard matches more than one TerminationID, all possible matches are attempted, with results reported for each one. The order of attempts when multiple TerminationIDs match is not specified.

The optional MediaDescriptor describes all media streams.

The optional ModemDescriptor and MuxDescriptor specify a modem and multiplexer if applicable. For convenience, if a Multiplex Descriptor is present in an Add command and lists any Terminations that are not currently in the Context, such Terminations are added to the context as if individual Add commands listing the Terminations were invoked. If an error occurs on such an implied Add, error 471 - Implied Add for Multiplex failure shall be returned and further processing of the command shall cease.

The EventsDescriptor parameter is optional. If present, it provides the list of events that should be detected on the Termination.

The SignalsDescriptor parameter is optional. If present, it provides the list of signals that should be applied to the Termination.

The DigitMapDescriptor parameter is optional. If present, defines a DigitMap definition that may be used in an EventsDescriptor.

The AuditDescriptor is optional. If present, the command will return descriptors as specified in the AuditDescriptor.

All descriptors that can be modified could be returned by MG if a parameter was underspecified or overspecified. ObservedEvents, Statistics, and Packages, and the EventBuffer Descriptors are returned only if requested in the AuditDescriptor.

Add SHALL NOT be used on a Termination with a serviceState of "OutofService".

7.2.2 Modify

The Modify Command modifies the properties of a Termination.

TerminationID
[,MediaDescriptor]
[,ModemDescriptor]
[,MuxDescriptor]
[,EventsDescriptor]
[,SignalsDescriptor]
[,DigitMapDescriptor]
[,ObservedEventsDescriptor]
[,EventBufferDescriptor]
[,StatisticsDescriptor]
[,PackagesDescriptor]
[,PackagesDescriptor]
[, MediaDescriptor]
[, ModemDescriptor]
[, MuxDescriptor]

```
[, EventsDescriptor]
[, SignalsDescriptor]
[, DigitMapDescriptor]
[, AuditDescriptor]
```

The TerminationID may be specific if a single Termination in the Context is to be modified. Use of wildcards in the TerminationID may be appropriate for some operations. If the wildcard matches more than one TerminationID, all possible matches are attempted, with results reported for each one. The order of attempts when multiple TerminationIDs match is not specified. The CHOOSE option is an error, as the Modify command may only be used on existing Terminations.

The remaining parameters to Modify are the same as those to Add. Possible return values are the same as those to Add.

7.2.3 Subtract

The Subtract Command disconnects a Termination from its Context and returns statistics on the Termination's participation in the Context.

TerminationID in the input parameters represents the Termination that is being subtracted. The TerminationID may be specific or may be a wildcard value indicating that all (or a set of related) Terminations in the Context of the Subtract Command are to be subtracted. If the wildcard matches more than one TerminationID, all possible matches are attempted, with results reported for each one. The order of attempts when multiple TerminationIDs match is not specified.

The use of CHOOSE in the TerminationID is an error, as the Subtract command may only be used on existing Terminations.

ALL may be used as the ContextID as well as the TerminationId in a Subtract, which would have the effect of deleting all contexts, deleting all ephemeral terminations, and returning all physical terminations to Null context.

By default, the Statistics parameter is returned to report information collected on the Termination or Terminations specified in the Command. The information reported applies to the Termination's or Terminations' existence in the Context from which it or they are being subtracted.

The AuditDescriptor is optional. If present, the command will return descriptors as specified in the AuditDescriptor. Possible return values are the same as those to Add.

When a provisioned Termination is Subtracted from a context, its property values shall revert to:

- * the default value, if specified for the property and not overridden by provisioning,
- * otherwise, the provisioned value.

7.2.4 Move

The Move Command moves a Termination to another Context from its current Context in one atomic operation. The Move command is the only command that refers to a Termination in a Context different from that to which the command is applied. The Move command shall not be used to move Terminations to or from the null Context.

```
TerminationID
[,MediaDescriptor]
[,ModemDescriptor]
[,MuxDescriptor]
[,EventsDescriptor]
[,SignalsDescriptor]
[,DigitMapDescriptor]
[,ObservedEventsDescriptor]
[,EventBufferDescriptor]
[,StatisticsDescriptor]
[,PackagesDescriptor]
     Move( TerminationID
     [, MediaDescriptor]
     [, ModemDescriptor]
     [, MuxDescriptor]
     [, EventsDescriptor]
     [, SignalsDescriptor]
     [, DigitMapDescriptor]
```

```
[, AuditDescriptor]
)
```

The TerminationID specifies the Termination to be moved. It may be wildcarded, but CHOOSE shall not be used in the TerminationID. If the wildcard matches more than one TerminationID, all possible matches are attempted, with results reported for each one. The order of attempts when multiple TerminationIDs match is not specified. By convention, the Termination is subtracted from its previous Context. The Context to which the Termination is moved is indicated by the target ContextId in the Action. If the last remaining Termination is moved out of a Context, the Context is deleted.

The remaining descriptors are processed as in the Modify Command. The AuditDescriptor with the Statistics option, for example, would return statistics on the Termination just prior to the Move. Possible descriptors returned from Move are the same as for Add.

Move SHALL NOT be used on a Termination with a serviceState of "OutofService".

7.2.5 AuditValue

The AuditValue Command returns the current values of properties, events, signals and statistics associated with Terminations.

```
TerminationID
[,MediaDescriptor]
[,ModemDescriptor]
[,MuxDescriptor]
[,EventsDescriptor]
[,SignalsDescriptor]
[,DigitMapDescriptor]
[,ObservedEventsDescriptor]
[,EventBufferDescriptor]
[,StatisticsDescriptor]
[,PackagesDescriptor]
    AuditValue(TerminationID, AuditDescriptor)
    )
```

TerminationID may be specific or wildcarded. If the wildcard matches more than one TerminationID, all possible matches are attempted, with results reported for each one. The order of attempts when multiple TerminationIDs match is not specified. If a wildcarded response is requested, only one command return is generated, with the contents

containing the union of the values of all Terminations matching the wildcard. This convention may reduce the volume of data required to audit a group of Terminations. Use of CHOOSE is an error.

The appropriate descriptors, with the current values for the Termination, are returned from AuditValue. Values appearing in multiple instances of a descriptor are defined to be alternate values supported, with each parameter in a descriptor considered independent.

ObservedEvents returns a list of events in the EventBuffer. If the ObservedEvents descriptor is audited while a DigitMap is active, the returned ObservedEvents descriptor also includes a digit map completion event that shows the current dial string but does not show a termination method.

EventBuffer returns the set of events and associated parameter values currently enabled in the EventBufferDescriptor. PackagesDescriptor returns a list of packages realized by the Termination. DigitMapDescriptor returns the name or value of the current DigitMap for the Termination. DigitMap requested in an AuditValue command with TerminationID ALL returns all DigitMaps in the gateway. Statistics returns the current values of all statistics being kept on the Termination. Specifying an empty Audit Descriptor results in only the TerminationID being returned. This may be useful to get a list of TerminationIDs when used with wildcard. Annexes A and B provide a special syntax for presenting such a list in condensed form, such that the AuditValue command tag does not have to be repeated for each TerminationID.

AuditValue results depend on the Context, viz. specific, null, or wildcarded. The TerminationID may be specific, or wildcarded. (Note that ContextID All does not include the null Context.) The following illustrates other information that can be obtained with the Audit Command:

+	+	++
ContextID	TerminationID	Information Obtained
Specific	wildcard 	Audit of matching Terminations in a Context
Specific	specific	Audit of a single Termination in a Context
Null	Root	Audit of Media Gateway state and events
Null	wildcard 	Audit of all matching Terminations in the Null Context
Null	specific	Audit of a single Termination outside of any Context
All	wildcard 	Audit of all matching Terminations and the Context to which they are associated
All	Root 	List of all ContextIds

7.2.6 AuditCapabilities

The AuditCapabilities Command returns the possible values of properties, events, signals and statistics associated with Terminations.

```
TerminationID
[,MediaDescriptor]
[,ModemDescriptor]
[,MuxDescriptor]
[,EventsDescriptor]
[,SignalsDescriptor]
[,ObservedEventsDescriptor]
[,EventBufferDescriptor]
[,StatisticsDescriptor]
    AuditCapabilities(TerminationID, AuditDescriptor)
    )
```

The appropriate descriptors, with the possible values for the Termination are returned from AuditCapabilities. Descriptors may be repeated where there are multiple possible values. If a wildcarded response is requested, only one command return is generated, with the

contents containing the union of the values of all Terminations matching the wildcard. This convention may reduce the volume of data required to audit a group of Terminations.

Interpretation of what capabilities are requested for various values of ContextID and TerminationID is the same as in AuditValue.

The EventsDescriptor returns the list of possible events on the Termination together with the list of all possible values for the EventsDescriptor Parameters. EventBufferDescriptor returns the same information as EventsDescriptor. The SignalsDescriptor returns the list of possible signals that could be applied to the Termination together with the list of all possible values for the Signals Parameters. StatisticsDescriptor returns the names of the statistics being kept on the termination. ObservedEventsDescriptor returns the names of active events on the termination. DigitMap and Packages are not legal in AuditCapability.

7.2.7 Notify

The Notify Command allows the Media Gateway to notify the Media Gateway Controller of events occurring within the Media Gateway.

```
Notify(TerminationID,
ObservedEventsDescriptor,
[ErrorDescriptor]
)
```

The TerminationID parameter specifies the Termination issuing the Notify Command. The TerminationID shall be a fully qualified name.

The ObservedEventsDescriptor contains the RequestID and a list of events that the Media Gateway detected in the order that they were detected. Each event in the list is accompanied by parameters associated with the event and an indication of the time that the event was detected. Procedures for sending Notify commands with RequestID equal to 0 are for further study.

Notify Commands with RequestID not equal to 0 shall occur only as the result of detection of an event specified by an Events Descriptor which is active on the termination concerned.

The RequestID returns the RequestID parameter of the EventsDescriptor that triggered the Notify Command. It is used to correlate the notification with the request that triggered it. The events in the list must have been requested via the triggering EventsDescriptor or embedded events descriptor unless the RequestID is 0 (which is for further study).

Cuervo, et al.

Standards Track

[Page 53]

7.2.8 ServiceChange

The ServiceChange Command allows the Media Gateway to notify the Media Gateway Controller that a Termination or group of Terminations is about to be taken out of service or has just been returned to service. The Media Gateway Controller may indicate that Termination(s) shall be taken out of or returned to service. The Media Gateway may notify the MGC that the capability of a Termination has changed. It also allows a MGC to hand over control of a MG to another MGC.

```
TerminationID,
[ServiceChangeDescriptor]
    ServiceChange(TerminationID,
    ServiceChangeDescriptor
)
```

The TerminationID parameter specifies the Termination(s) that are taken out of or returned to service. Wildcarding of Termination names is permitted, with the exception that the CHOOSE mechanism shall not be used. Use of the "Root" TerminationID indicates a ServiceChange affecting the entire Media Gateway.

The ServiceChangeDescriptor contains the following parameters as required:

- * ServiceChangeMethod
- * ServiceChangeReason
- * ServiceChangeDelay
- * ServiceChangeAddress
- * ServiceChangeProfile
- * ServiceChangeVersion
- * ServiceChangeMgcId
- * TimeStamp

The ServiceChangeMethod parameter specifies the type of ServiceChange that will or has occurred:

1) Graceful - indicates that the specified Terminations will be taken out of service after the specified ServiceChangeDelay; established connections are not yet affected, but the Media Gateway Controller should refrain from establishing new connections and should attempt to gracefully tear down existing connections on the Termination(s) affected by the serviceChange command. The MG should set termination serviceState at the expiry of ServiceChangeDelay or the removal of the termination from an active context (whichever is first), to "out of service".

- 2) Forced indicates that the specified Terminations were taken abruptly out of service and any established connections associated with them were lost. The MGC is responsible for cleaning up the context (if any) with which the failed termination is associated. At a minimum the termination shall be subtracted from the context. The termination serviceState should be "out of service".
- 3) Restart indicates that service will be restored on the specified Terminations after expiration of the ServiceChangeDelay. The serviceState should be set to "inService" upon expiry of ServiceChangeDelay.
- 4) Disconnected always applied with the Root TerminationID, indicates that the MG lost communication with the MGC, but it was subsequently restored. Since MG state may have changed, the MGC may wish to use the Audit command to resynchronize its state with the MG's.
- 5) Handoff sent from the MGC to the MG, this reason indicates that the MGC is going out of service and a new MGC association must be established. Sent from the MG to the MGC, this indicates that the MG is attempting to establish a new association in accordance with a Handoff received from the MGC with which it was previously associated.
- 6) Failover sent from MG to MGC to indicate the primary MG is out of service and a secondary MG is taking over.
- 7) Another value whose meaning is mutually understood between the MG and the MGC.

The ServiceChangeReason parameter specifies the reason why the ServiceChange has or will occur. It consists of an alphanumeric token (IANA registered) and, optionally, an explanatory string.

The optional ServiceChangeAddress parameter specifies the address (e.g., IP port number for IP networks) to be used for subsequent communications. It can be specified in the input parameter descriptor or the returned result descriptor. ServiceChangeAddress and ServiceChangeMgcId parameters must not both be present in the ServiceChangeDescriptor or the ServiceChangeResultDescriptor. The ServiceChangeAddress provides an address to be used within the context of the association currently being negotiated, while the ServiceChangeMgcId provides an alternate address where the MG should seek to establish another association.

The optional ServiceChangeDelay parameter is expressed in seconds. If the delay is absent or set to zero, the delay value should be considered to be null. In the case of a "graceful" ServiceChangeMethod, a null delay indicates that the Media Gateway Controller should wait for the natural removal of existing connections and should not establish new connections. For "graceful" only, a null delay means the MG must not set serviceState "out of service" until the termination is in the null context.

The optional ServiceChangeProfile parameter specifies the Profile (if any) of the protocol supported. The ServiceChangeProfile includes the version of the profile supported.

The optional ServiceChangeVersion parameter contains the protocol version and is used if protocol version negotiation occurs (see section 11.3).

The optional TimeStamp parameter specifies the actual time as kept by the sender. It can be used by the responder to determine how its notion of time differs from that of its correspondent. TimeStamp is sent with a precision of hundredths of a second, and is expressed in UTC.

The optional Extension parameter may contain any value whose meaning is mutually understood by the MG and MGC.

A ServiceChange Command specifying the "Root" for the TerminationID and ServiceChangeMethod equal to Restart is a registration command by which a Media Gateway announces its existence to the Media Gateway Controller. The Media Gateway is expected to be provisioned with the name of one primary and optionally some number of alternate Media Gateway Controllers. Acknowledgement of the ServiceChange Command completes the registration process, except when the MGC has returned an alternative ServiceChangeMgcId as described in the following paragraph. The MG may specify the transport ServiceChangeAddress to be used by the MGC for sending messages in the ServiceChangeAddress parameter in the input ServiceChangeDescriptor. The MG may specify an address in the ServiceChangeAddress parameter of the ServiceChange request, and the MGC may also do so in the ServiceChange reply. In either case, the recipient must use the supplied address as the destination for all subsequent transaction requests within the association. At the same time, as indicated in section 9, transaction replies and pending indications must be sent to the address from which the corresponding requests originated. This must be done even if it implies extra messaging because commands and responses cannot be packed together. The TimeStamp parameter shall be sent with a registration command and its response.

The Media Gateway Controller may return an ServiceChangeMgcId parameter that describes the Media Gateway Controller that should preferably be contacted for further service by the Media Gateway. In this case the Media Gateway shall reissue the ServiceChange command to the new Media Gateway Controller. The Gateway specified in an ServiceChangeMgcId, if provided, shall be contacted before any further alternate MGCs. On a HandOff message from MGC to MG, the ServiceChangeMgcId is the new MGC that will take over from the current MGC.

The return from ServiceChange is empty except when the Root terminationID is used. In that case it includes the following parameters as required:

- * ServiceChangeAddress, if the responding MGC wishes to specify a new destination for messages from the MG for the remainder of the association;
- * ServiceChangeMgcId, if the responding MGC does not wish to sustain an association with the MG;
- * ServiceChangeProfile, if the responder wishes to negotiate the profile to be used for the association;
- * ServiceChangeVersion, if the responder wishes to negotiate the version of the protocol to be used for the association.

The following ServiceChangeReasons are defined. This list may be extended by an IANA registration as outlined in section 13.3.

```
900 Service Restored
```

- 901 Cold Boot
- 902 Warm Boot
- 903 MGC Directed Change
- 904 Termination malfunctioning
- 905 Termination taken out of service
- 906 Loss of lower layer connectivity (e.g. downstream sync)
- 907 Transmission Failure
- 908 MG Impending Failure
- 909 MGC Impending Failure
- 910 Media Capability Failure
- 911 Modem Capability Failure
- 912 Mux Capability Failure
- 913 Signal Capability Failure
- 914 Event Capability Failure
- 915 State Loss

7.2.9 Manipulating and Auditing Context Attributes

The commands of the protocol as discussed in the preceding sections apply to terminations. This section specifies how contexts are manipulated and audited.

Commands are grouped into actions (see section 8). An action applies to one context. In addition to commands, an action may contain context manipulation and auditing instructions.

An action request sent to a MG may include a request to audit attributes of a context. An action may also include a request to change the attributes of a context.

The context properties that may be included in an action reply are used to return information to a MGC. This can be information requested by an audit of context attributes or details of the effect of manipulation of a context.

If a MG receives an action which contains both a request to audit context attributes and a request to manipulate those attributes, the response SHALL include the values of the attributes after processing the manipulation request.

7.2.10 Generic Command Syntax

The protocol can be encoded in a binary format or in a text format. MGCs should support both encoding formats. MGs may support both formats.

The protocol syntax for the binary format of the protocol is defined in Annex A. Annex C specifies the encoding of the Local and Remote descriptors for use with the binary format.

A complete ABNF of the text encoding of the protocol per RFC2234 is given in Annex B. SDP is used as the encoding of the Local and Remote Descriptors for use with the text encoding as modified in section 7.1.8.

7.3 Command Error Codes

Errors consist of an IANA registered error code and an explanatory string. Sending the explanatory string is optional. Implementations are encouraged to append diagnostic information to the end of the string.

Cuervo, et al.

Standards Track

[Page 58]

When a MG reports an error to a MGC, it does so in an error descriptor. An error descriptor consists of an error code and optionally the associated explanatory string.

The identified error codes are:

- 400 Bad Request
- 401 Protocol Error
- 402 Unauthorized
- 403 Syntax Error in Transaction
- 406 Version Not Supported
- 410 Incorrect identifier
- 411 The transaction refers to an unknown ContextId
- 412 No ContextIDs available
- 421 Unknown action or illegal combination of actions
- 422 Syntax Error in Action
- 430 Unknown TerminationID
- 431 No TerminationID matched a wildcard
- 432 Out of TerminationIDs or No TerminationID available
- 433 TerminationID is already in a Context
- 440 Unsupported or unknown Package
- 441 Missing RemoteDescriptor
- 442 Syntax Error in Command
- 443 Unsupported or Unknown Command
- 444 Unsupported or Unknown Descriptor
- 445 Unsupported or Unknown Property
- 446 Unsupported or Unknown Parameter
- $447\,$ Descriptor not legal in this command
- 448 Descriptor appears twice in a command
- 450 No such property in this package
- 451 No such event in this package
- 452 No such signal in this package
- 453 No such statistic in this package
- 454 No such parameter value in this package
- 455 Parameter illegal in this Descriptor
- 456 Parameter or Property appears twice in this Descriptor
- 471 Implied Add for Multiplex failure
- 500 Internal Gateway Error
- 501 Not Implemented
- 502 Not ready.
- 503 Service Unavailable
- 504 Command Received from unauthorized entity
- 505 Command Received before Restart Response
- 510 Insufficient resources
- 512 Media Gateway unequipped to detect requested Event
- 513 Media Gateway unequipped to generate requested Signals

- 514 Media Gateway cannot send the specified announcement
- 515 Unsupported Media Type
- 517 Unsupported or invalid mode
- 518 Event buffer full
- 519 Out of space to store digit map
- 520 Media Gateway does not have a digit map
- 521 Termination is "ServiceChangeing"
- 526 Insufficient bandwidth
- 529 Internal hardware failure
- 530 Temporary Network failure
- 531 Permanent Network failure
- 581 Does Not Exist

8. TRANSACTIONS

Commands between the Media Gateway Controller and the Media Gateway are grouped into Transactions, each of which is identified by a TransactionID. Transactions consist of one or more Actions. An Action consists of a series of Commands that are limited to operating within a single Context. Consequently each Action typically specifies a ContextID. However, there are two circumstances where a specific ContextID is not provided with an Action. One is the case of modification of a Termination outside of a Context. The other is where the controller requests the gateway to create a new Context. Following is a graphic representation of the Transaction, Action and Command relationships.

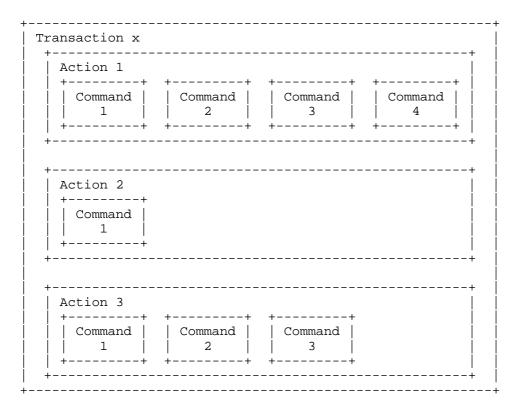


Figure 5 Transactions, Actions and Commands

Transactions are presented as TransactionRequests. Corresponding responses to a TransactionRequest are received in a single reply, possibly preceded by a number of TransactionPending messages (see section 8.2.3).

Transactions guarantee ordered Command processing. That is, Commands within a Transaction are executed sequentially. Ordering of Transactions is NOT guaranteed - transactions may be executed in any order, or simultaneously.

At the first failing Command in a Transaction, processing of the remaining Commands in that Transaction stops. If a command contains a wildcarded TerminationID, the command is attempted with each of the actual TerminationIDs matching the wildcard. A response within the TransactionReply is included for each matching TerminationID, even if one or more instances generated an error. If any TerminationID matching a wildcard results in an error when executed, any commands following the wildcarded command are not attempted.

Cuervo, et al.

Standards Track

[Page 61]

Commands may be marked as "Optional" which can override this behaviour - if a command marked as Optional results in an error, subsequent commands in the Transaction will be executed. If a command fails, the MG shall as far as possible restore the state that existed prior to the attempted execution of the command before continuing with command processing.

A TransactionReply includes the results for all of the Commands in the corresponding TransactionRequest. The TransactionReply includes the return values for the Commands that were executed successfully, and the Command and error descriptor for any Command that failed. TransactionPending is used to periodically notify the receiver that a Transaction has not completed yet, but is actively being processed.

Applications SHOULD implement an application level timer per transaction. Expiration of the timer should cause a retransmission of the request. Receipt of a Reply should cancel the timer. Receipt of Pending should restart the timer.

8.1 Common Parameters

8.1.1 Transaction Identifiers

Transactions are identified by a TransactionID, which is assigned by sender and is unique within the scope of the sender. A response containing an error descriptor to indicate that the TransactionID is missing in a request shall use TransactionID 0 in the corresponding TransactionReply.

8.1.2 Context Identifiers

Contexts are identified by a ContextID, which is assigned by the Media Gateway and is unique within the scope of the Media Gateway. The Media Gateway Controller shall use the ContextID supplied by the Media Gateway in all subsequent Transactions relating to that Context. The protocol makes reference to a distinguished value that may be used by the Media Gateway Controller when referring to a Termination that is currently not associated with a Context, namely the null ContextID.

The CHOOSE wildcard is used to request that the Media Gateway create a new Context. The MGC shall not use partially specified ContextIDs containing the CHOOSE wildcard.

The MGC may use the ALL wildcard to address all Contexts on the MG. The null Context is not included when the ALL wildcard is used.

Cuervo, et al.

Standards Track

[Page 62]

8.2 Transaction Application Programming Interface

Following is an Application Programming Interface (API) describing the Transactions of the protocol. This API is shown to illustrate the Transactions and their parameters and is not intended to specify implementation (e.g. via use of blocking function calls). It will describe the input parameters and return values expected to be used by the various Transactions of the protocol from a very high level. Transaction syntax and encodings are specified in later subsections.

8.2.1 TransactionRequest

The TransactionRequest is invoked by the sender. There is one Transaction per request invocation. A request contains one or more Actions, each of which specifies its target Context and one or more Commands per Context.

The TransactionID parameter must specify a value for later correlation with the TransactionReply or TransactionPending response from the receiver.

The ContextID parameter must specify a value to pertain to all Commands that follow up to either the next specification of a ContextID parameter or the end of the TransactionRequest, whichever comes first.

The Command parameter represents one of the Commands mentioned in the "Command Details" subsection titled "Application Programming Interface".

8.2.2 TransactionReply

The TransactionReply is invoked by the receiver. There is one reply invocation per transaction. A reply contains one or more Actions, each of which must specify its target Context and one or more Responses per Context.

The TransactionID parameter must be the same as that of the corresponding TransactionRequest.

The ContextID parameter must specify a value to pertain to all Responses for the action. The ContextID may be specific or null.

Each of the Response parameters represents a return value as mentioned in section 7.2, or an error descriptor if the command execution encountered an error. Commands after the point of failure are not processed and, therefore, Responses are not issued for them.

An exception to this occurs if a command has been marked as optional in the Transaction request. If the optional command generates an error, the transaction still continues to execute, so the Reply would, in this case, have Responses after an Error.

If the receiver encounters an error in processing a ContextID, the requested Action response will consist of the context ID and a single error descriptor, 422 Syntax Error in Action.

If the receiver encounters an error such that it cannot determine a legal Action, it will return a TransactionReply consisting of the TransactionID and a single error descriptor, 422 Syntax Error in Action. If the end of an action cannot be reliably determined but one or more Actions can be parsed, it will process them and then send 422 Syntax Error in Action as the last action for the transaction. If the receiver encounters an error such that is cannot determine a legal Transaction, it will return a TransactionReply with a null TransactionID and a single error descriptor (403 Syntax Error in Transaction).

If the end of a transaction can not be reliably determined and one or more Actions can be parsed, it will process them and then return 403 Syntax Error in Transaction as the last action reply for the transaction. If no Actions can be parsed, it will return 403 Syntax Error in Transaction as the only reply

If the terminationID cannot be reliably determined it will send 442 Syntax Error in Command as the action reply.

If the end of a command cannot be reliably determined it will return 442 Syntax Error in Command as the reply to the last action it can parse.

8.2.3 TransactionPending

The receiver invokes the TransactionPending. A TransactionPending indicates that the Transaction is actively being processed, but has not been completed. It is used to prevent the sender from assuming the TransactionRequest was lost where the Transaction will take some time to complete.

TransactionPending(TransactionID { })

The TransactionID parameter must be the same as that of the corresponding TransactionRequest. A property of root (normalMGExecutionTime) is settable by the MGC to indicate the interval within which the MGC expects a response to any transaction from the MG. Another property (normalMGCExecutionTime) is settable by the MGC to indicate the interval within which the MG should expects a response to any transaction from the MGC. Senders may receive more than one TransactionPending for a command. If a duplicate request is received when pending, the responder may send a duplicate pending immediately, or continue waiting for its timer to trigger another Transaction Pending.

8.3 Messages

Multiple Transactions can be concatenated into a Message. Messages have a header, which includes the identity of the sender. The Message Identifier (MID) of a message is set to a provisioned name (e.g. domain address/domain name/device name) of the entity transmitting the message. Domain name is a suggested default.

Every Message contains a Version Number identifying the version of the protocol the message conforms to. Versions consist of one or two digits, beginning with version 1 for the present version of the protocol.

The transactions in a message are treated independently. There is no order implied, there is no application or protocol acknowledgement of a message.

9. TRANSPORT

The transport mechanism for the protocol should allow the reliable transport of transactions between an MGC and MG. The transport shall remain independent of what particular commands are being sent and shall be applicable to all application states. There are several transports defined for the protocol, which are defined in normative Annexes to this document. Additional Transports may be defined as additional annexes in subsequent editions of this document, or in

Cuervo, et al.

Standards Track

[Page 65]

separate documents. For transport of the protocol over IP, MGCs shall implement both TCP and UDP/ALF, an MG shall implement TCP or UDP/ALF or both.

The MG is provisioned with a name or address (such as DNS name or IP address) of a primary and zero or more secondary MGCs (see section 7.2.8) that is the address the MG uses to send messages to the MGC. If TCP or UDP is used as the protocol transport and the port to which the initial ServiceChange request is to be sent is not otherwise known, that request should be sent to the default port number for the protocol. This port number is 2944 for text-encoded operation or 2945 for binary-encoded operation, for either UDP or TCP. The MGC receives the message containing the ServiceChange request from the MG and can determine the MG's address from it. As described in section 7.2.8, either the MG or the MGC may supply an address in the ServiceChangeAddress parameter to which subsequent transaction requests must be addressed, but responses (including the response to the initial ServiceChange request) must always be sent back to the address which was the source of the corresponding request.

9.1 Ordering of Commands

This document does not mandate that the underlying transport protocol guarantees the sequencing of transactions sent to an entity. This property tends to maximize the timeliness of actions, but it has a few drawbacks. For example:

- * Notify commands may be delayed and arrive at the MGC after the transmission of a new command changing the EventsDescriptor
- * If a new command is transmitted before a previous one is acknowledged, there is no guarantee that prior command will be executed before the new one.

Media Gateway Controllers that want to guarantee consistent operation of the Media Gateway may use the following rules. These rules are with respect to commands that are in different transactions. Commands that are in the same transaction are executed in order (see section 8).

- 1. When a Media Gateway handles several Terminations, commands pertaining to the different Terminations may be sent in parallel, for example following a model where each Termination (or group of Terminations) is controlled by its own process or its own thread.
- 2. On a Termination, there should normally be at most one outstanding command (Add or Modify or Move), unless the outstanding commands are in the same transaction. However, a Subtract command may be

Cuervo, et al. Standards Track [Page 66]

issued at any time. In consequence, a Media Gateway may sometimes receive a Modify command that applies to a previously subtracted Termination. Such commands should be ignored, and an error code should be returned.

- 3. On a given Termination, there should normally be at most one outstanding Notify command at any time.
- 4. In some cases, an implicitly or explicitly wildcarded Subtract command that applies to a group of Terminations may step in front of a pending Add command. The Media Gateway Controller should individually delete all Terminations for which an Add command was pending at the time of the global Subtract command. Also, new Add commands for Terminations named by the wild-carding (or implied in a Multiplex descriptor) should not be sent until the wild-carded Subtract command is acknowledged.
- 5. AuditValue and AuditCapability are not subject to any sequencing.
- 6. ServiceChange shall always be the first command sent by a MG as defined by the restart procedure. Any other command or response must be delivered after this ServiceChange command.

These rules do not affect the command responder, which should always respond to commands.

9.2 Protection against Restart Avalanche

In the event that a large number of Media Gateways are powered on simultaneously and they were to all initiate a ServiceChange transaction, the Media Gateway Controller would very likely be swamped, leading to message losses and network congestion during the critical period of service restoration. In order to prevent such avalanches, the following behavior is suggested:

- 1. When a Media Gateway is powered on, it should initiate a restart timer to a random value, uniformly distributed between 0 and a maximum waiting delay (MWD). Care should be taken to avoid synchronicity of the random number generation between multiple Media Gateways that would use the same algorithm.
- 2. The Media Gateway should then wait for either the end of this timer or the detection of a local user activity, such as for example an off-hook transition on a residential Media Gateway.
- 3. When the timer elapses, or when an activity is detected, the Media Gateway should initiate the restart procedure.

Cuervo, et al.

Standards Track

[Page 67]

The restart procedure simply requires the MG to guarantee that the first message that the Media Gateway Controller sees from this MG is a ServiceChange message informing the Media Gateway Controller about the restart.

Note - The value of MWD is a configuration parameter that depends on the type of the Media Gateway. The following reasoning may be used to determine the value of this delay on residential gateways.

Media Gateway Controllers are typically dimensioned to handle the peak hour traffic load, during which, in average, 10% of the lines will be busy, placing calls whose average duration is typically 3 minutes. The processing of a call typically involves 5 to 6 Media Gateway Controller transactions between each Media Gateway and the Media Gateway Controller. This simple calculation shows that the Media Gateway Controller is expected to handle 5 to 6 transactions for each Termination, every 30 minutes on average, or, to put it otherwise, about one transaction per Termination every 5 to 6 minutes on average. This suggests that a reasonable value of MWD for a residential gateway would be 10 to 12 minutes. In the absence of explicit configuration, residential gateways should adopt a value of 600 seconds for MWD.

The same reasoning suggests that the value of MWD should be much shorter for trunking gateways or for business gateways, because they handle a large number of Terminations, and also because the usage rate of these Terminations is much higher than 10% during the peak busy hour, a typical value being 60%. These Terminations, during the peak hour, are this expected to contribute about one transaction per minute to the Media Gateway Controller load. A reasonable algorithm is to make the value of MWD per "trunk" Termination six times shorter than the MWD per residential gateway, and also inversely proportional to the number of Terminations that are being restarted. For example MWD should be set to 2.5 seconds for a gateway that handles a T1 line, or to 60 milliseconds for a gateway that handles a T3 line.

10. SECURITY CONSIDERATIONS

This section covers security when using the protocol in an IP environment.

10.1 Protection of Protocol Connections

A security mechanism is clearly needed to prevent unauthorized entities from using the protocol defined in this document for setting up unauthorized calls or interfering with authorized calls. The security mechanism for the protocol when transported over IP networks is IPsec [RFC2401 to RFC2411].

Cuervo, et al. Standards Track [Page 68]

The AH header [RFC2402] affords data origin authentication, connectionless integrity and optional anti-replay protection of messages passed between the MG and the MGC. The ESP header [RFC2406] provides confidentiality of messages, if desired. For instance, the ESP encryption service should be requested if the session descriptions are used to carry session keys, as defined in SDP.

Implementations of the protocol defined in this document employing the ESP header SHALL comply with section 5 of [RFC2406], which defines a minimum set of algorithms for integrity checking and encryption. Similarly, implementations employing the AH header SHALL comply with section 5 of [RFC2402], which defines a minimum set of algorithms for integrity checking using manual keys.

Implementations SHOULD use IKE [RFC2409] to permit more robust keying options. Implementations employing IKE SHOULD support authentication with RSA signatures and RSA public key encryption.

10.2 Interim AH scheme

Implementation of IPsec requires that the AH or ESP header be inserted immediately after the IP header. This cannot be easily done at the application level. Therefore, this presents a deployment problem for the protocol defined in this document where the underlying network implementation does not support IPsec.

As an interim solution, an optional AH header is defined within the H.248 protocol header. The header fields are exactly those of the SPI, SEQUENCE NUMBER and DATA fields as defined in [RFC2402]. The semantics of the header fields are the same as the "transport mode" of [RFC2402], except for the calculation of the Integrity Check value (ICV). In IPsec, the ICV is calculated over the entire IP packet including the IP header. This prevents spoofing of the IP addresses. To retain the same functionality, the ICV calculation should be performed across the entire transaction prepended by a synthesized IP header consisting of a 32 bit source IP address, a 32 bit destination address and a 16 bit UDP destination port encoded as 10 hex digits. When the interim AH mechanism is employed when TCP is the transport Layer, the UDP Port above becomes the TCP port, and all other operations are the same.

Implementations of the H.248 protocol SHALL implement IPsec where the underlying operating system and the transport network supports IPsec. Implementations of the protocol using IPv4 SHALL implement the interim AH scheme. However, this interim scheme SHALL NOT be used when the underlying network layer supports IPsec. IPv6 implementations are assumed to support IPsec and SHALL NOT use the interim AH scheme.

Cuervo, et al. Standards Track [Page 69]

[Page 70]

All implementations of the interim AH mechanism SHALL comply with section 5 of [RFC2402] which defines a minimum set of algorithms for integrity checking using manual keys.

The interim AH interim scheme does not provide protection against eavesdropping; thus forbidding third parties from monitoring the connections set up by a given termination. Also, it does not provide protection against replay attacks. These procedures do not necessarily protect against denial of service attacks by misbehaving MGs or misbehaving MGCs. However, they will provide an identification of these misbehaving entities, which should then be deprived of their authorization through maintenance procedures.

10.3 Protection of Media Connections

The protocol allows the MGC to provide MGs with "session keys" that can be used to encrypt the audio messages, protecting against eavesdropping.

A specific problem of packet networks is "uncontrolled barge-in". This attack can be performed by directing media packets to the IP address and UDP port used by a connection. If no protection is implemented, the packets must be decompressed and the signals must be played on the "line side".

A basic protection against this attack is to only accept packets from known sources, checking for example that the IP source address and UDP source port match the values announced in the Remote Descriptor. This has two inconveniences: it slows down connection establishment and it can be fooled by source spoofing:

- * To enable the address-based protection, the MGC must obtain the remote session description of the egress MG and pass it to the ingress MG. This requires at least one network roundtrip, and leaves us with a dilemma: either allow the call to proceed without waiting for the round trip to complete, and risk for example, "clipping" a remote announcement, or wait for the full roundtrip and settle for slower call-set-up procedures.
- * Source spoofing is only effective if the attacker can obtain valid pairs of source destination addresses and ports, for example by listening to a fraction of the traffic. To fight source spoofing, one could try to control all access points to the network. But this is in practice very hard to achieve.

An alternative to checking the source address is to encrypt and authenticate the packets, using a secret key that is conveyed during the call set-up procedure. This will not slow down the call set-up, and provides strong protection against address spoofing.

11. MG-MGC CONTROL INTERFACE

The control association between MG and MGC is initiated at MG cold start, and announced by a ServiceChange message, but can be changed by subsequent events, such as failures or manual service events. While the protocol does not have an explicit mechanism to support multiple MGCs controlling a physical MG, it has been designed to support the multiple logical MG (within a single physical MG) that can be associated with different MGCs.

11.1 Multiple Virtual MGs

A physical Media Gateway may be partitioned into one or more Virtual MGs. A virtual MG consists of a set of statically partitioned physical Terminations and/or sets of ephemeral Terminations. A physical Termination is controlled by one MGC. The model does not require that other resources be statically allocated, just Terminations. The mechanism for allocating Terminations to virtual MGs is a management method outside the scope of the protocol. Each of the virtual MGs appears to the MGC as a complete MG client.

A physical MG may have only one network interface, which must be shared across virtual MGs. In such a case, the packet/cell side Termination is shared. It should be noted however, that in use, such interfaces require an ephemeral instance of the Termination to be created per flow, and thus sharing the Termination is straightforward. This mechanism does lead to a complication, namely that the MG must always know which of its controlling MGCs should be notified if an event occurs on the interface.

In normal operation, the Virtual MG will be instructed by the MGC to create network flows (if it is the originating side), or to expect flow requests (if it is the terminating side), and no confusion will arise. However, if an unexpected event occurs, the Virtual MG must know what to do with respect to the physical resources it is controlling.

If recovering from the event requires manipulation of a physical interface's state, only one MGC should do so. These issues are resolved by allowing any of the MGCs to create EventsDescriptors to be notified of such events, but only one MGC can have read/write access to the physical interface properties; all other MGCs have

read-only access. The management mechanism is used to designate which MGC has read/write capability, and is designated the Master MGC.

Each virtual MG has its own Root Termination. In most cases the values for the properties of the Root Termination are independently settable by each MGC. Where there can only be one value, the parameter is read-only to all but the Master MGC.

ServiceChange may only be applied to a Termination or set of Terminations partitioned to the Virtual MG or created (in the case of ephemeral Terminations) by that Virtual MG.

11.2 Cold Start

A MG is pre-provisioned by a management mechanism outside the scope of this protocol with a Primary and (optionally) an ordered list of Secondary MGCs. Upon a cold start of the MG, it will issue a ServiceChange command with a "Restart" method, on the Root Termination to its primary MGC. If the MGC accepts the MG, it will send a Transaction Accept, with the ServiceChangeMgcId set to itself. If the MG receives an ServiceChangeMgcId not equal to the MGC it contacted, it sends a ServiceChange to the MGC specified in the ServiceChangeMgcId. It continues this process until it gets a controlling MGC to accept its registration, or it fails to get a reply. Upon failure to obtain a reply, either from the Primary MGC, or a designated successor, the MG tries its pre-provisioned Secondary MGCs, in order. If the MG is unable to establish a control relationship with any MGC, it shall wait a random amount of time as described in section 9.2 and then start contacting its primary, and if necessary, its secondary MGCs again.

It is possible that the reply to a ServiceChange with Restart will be lost, and a command will be received by the MG prior to the receipt of the ServiceChange response. The MG shall issue error 505 - Command Received before Restart Response.

11.3 Negotiation of Protocol Version

The first ServiceChange command from an MG shall contain the version number of the protocol supported by the MG in the ServiceChangeVersion parameter. Upon receiving such a message, if the MGC supports only a lower version, then the MGC shall send a ServiceChangeReply with the lower version and thereafter all the messages between MG and MGC shall conform to the lower version of the protocol. If the MG is unable to comply and it has established

a transport connection to the MGC, it should close that connection. In any event, it should reject all subsequent requests from the MGC with Error 406 Version Not supported.

If the MGC supports a higher version than the MG but is able to support the lower version proposed by the MG, it shall send a ServiceChangeReply with the lower version and thereafter all the messages between MG and MGC shall conform to the lower version of the protocol. If the MGC is unable to comply, it shall reject the association, with Error 406 Version Not Supported.

Protocol version negotiation may also occur at "handoff" and "failover" ServiceChanges.

When extending the protocol with new versions, the following rules should be followed.

- Existing protocol elements, i.e., procedures, parameters, descriptor, property, values, should not be changed unless a protocol error needs to be corrected or it becomes necessary to change the operation of the service that is being supported by the protocol.
- 2. The semantics of a command, a parameter, descriptor, property, value should not be changed.
- 3. Established rules for formatting and encoding messages and parameters should not be modified.
- 4. When information elements are found to be obsolete they can be marked as not used. However, the identifier for that information element will be marked as reserved. In that way it can not be used in future versions.

11.4 Failure of an MG

If a MG fails, but is capable of sending a message to the MGC, it sends a ServiceChange with an appropriate method (graceful or forced) and specifies the Root TerminationID. When it returns to service, it sends a ServiceChange with a "Restart" method.

Allowing the MGC to send duplicate messages to both MGs accommodates pairs of MGs that are capable of redundant failover of one of the MGs. Only the Working MG shall accept or reject transactions. Upon failover, the Primary MG sends a ServiceChange command with a "Failover" method and a "MG Impending Failure" reason. The MGC then

uses the secondary MG as the active MG. When the error condition is repaired, the Working MG can send a "ServiceChange" with a "Restart" method.

11.5 Failure of an MGC

If the MG detects a failure of its controlling MGC, it attempts to contact the next MGC on its pre-provisioned list. It starts its attempts at the beginning (Primary MGC), unless that was the MGC that failed, in which case it starts at its first Secondary MGC. It sends a ServiceChange message with a "Failover" method and a " MGC Impending Failure" reason.

In partial failure, or manual maintenance reasons, an MGC may wish to direct its controlled MGs to use a different MGC. To do so, it sends a ServiceChange method to the MG with a "HandOff" method, and its designated replacement in ServiceChangeMgcId. The MG should send a ServiceChange message with a "Handoff" method and a "MGC directed change" reason to the designated MGC. If it fails to get a reply, or fails to see an Audit command subsequently, it should behave as if its MGC failed, and start contacting secondary MGCs. If the MG is unable to establish a control relationship with any MGC, it shall wait a random amount of time as described in section 9.2 and then start contacting its primary, and if necessary, its secondary MGCs again.

No recommendation is made on how the MGCs involved in the Handoff maintain state information; this is considered to be out of scope of this recommendation. The MGC and MG may take the following steps when Handoff occurs. When the MGC initiates a HandOff, the handover should be transparent to Operations on the Media Gateway. Transactions can be executed in any order, and could be in progress when the ServiceChange is executed. Accordingly, commands in progress continue, transaction replies are sent to the new MGC (after a new control association is established), and the MG should expect outstanding transaction replies from the new MGC. No new messages shall be sent to the new MGC until the control association is established. Repeated transaction requests shall be directed to the new MGC. The MG shall maintain state on all terminations and contexts.

It is possible that the MGC could be implemented in such a way that a failed MGC is replaced by a working MGC where the identity of the new MGC is the same as the failed one. In such a case, ServiceChangeMgcId would be specified with the previous value and the MG shall behave as if the value was changed, and send a ServiceChange message, as above.

Cuervo, et al. Standards Track [Page 74]

Pairs of MGCs that are capable of redundant failover can notify the controlled MGs of the failover by the above mechanism.

12. PACKAGE DEFINITION

The primary mechanism for extension is by means of Packages. Packages define additional Properties, Events, Signals and Statistics that may occur on Terminations.

Packages defined by IETF will appear in separate RFCs.

Packages defined by ITU-T may appear in the relevant recommendations (e.g. as annexes).

- 1. A public document or a standard forum document, which can be referenced as the document that describes the package following the guideline above, should be specified.
- 2. The document shall specify the version of the Package that it describes.
- 3. The document should be available on a public web server and should have a stable URL. The site should provide a mechanism to provide comments and appropriate responses should be returned.

12.1 Guidelines for defining packages

Packages define Properties, Events, Signals, and Statistics.

Packages may also define new error codes according to the guidelines given in section 13.2. This is a matter of documentary convenience: the package documentation is submitted to IANA in support of the error code registration. If a package is modified, it is unnecessary to provide IANA with a new document reference in support of the error code unless the description of the error code itself is modified.

Names of all such defined constructs shall consist of the PackageID (which uniquely identifies the package) and the ID of the item (which uniquely identifies the item in that package). In the text encoding the two shall be separated by a forward slash ("/") character. Example: togen/playtone is the text encoding to refer to the play tone signal in the tone generation package.

A Package will contain the following sections:

Cuervo, et al.

Standards Track

[Page 75]

12.1.1 Package

Overall description of the package, specifying:

- * Package Name: only descriptive,
- * PackageID: Is an identifier
- * Description:
- * Version: A new version of a package can only add additional Properties, Events, Signals, Statistics and new possible values for an existing parameter described in the original package. No deletions or modifications shall be allowed. A version is an integer in the range from 1 to 99.
- * Extends (Optional): A package may extend an existing package. The version of the original package must be specified. When a package extends another package it shall only add additional Properties, Events, Signals, Statistics and new possible values for an existing parameter described in the original package. An extended package shall not redefine or overload a name defined in the original package. Hence, if package B version 1 extends package A version 1, version 2 of B will not be able to extend the A version 2 if A version 2 defines a name already in B version 1.

12.1.2 Properties

Properties defined by the package, specifying:

- * Property Name: only descriptive.
- * PropertyID: Is an identifier
- * Description:
- * Type: One of:

String: UTF-8 string

Integer: 4 byte signed integer
Double: 8 byte signed integer

Character: Unicode UTF-8 encoding of a single letter.

Could be more than one octet.

Enumeration: One of a list of possible unique values (See 12.3)

Sub-list: A list of several values from a list

Boolean

- * Possible Values:
- * Defined in: Which Megaco descriptor the property is defined in. LocalControl is for stream dependent properties. TerminationState is for stream independent properties. These are expected to be the most common cases, but it is possible for properties to be defined in other descriptors.

* Characteristics: Read / Write or both, and (optionally), global: Indicates whether a property is read-only, or read-write, and if it is global. If Global is omitted, the property is not global. If a property is declared as global, the value of the property is shared by all terminations realizing the package.

12.1.3 Events

Events defined by the package, specifying:

- * Event name: only descriptive.
- * EventID: Is an identifier
- * Description:
- * EventsDescriptor Parameters: Parameters used by the MGC to configure the event, and found in the EventsDescriptor. See section 12.2.
- * ObservedEventsDescriptor Parameters: Parameters returned to the MGC in Notify requests and in replies to command requests from the MGC that audit ObservedEventsDescriptor, and found in the ObservedEventsDescriptor. See section 12.2.

12.1.4 Signals

- * Signals defined by the package, specifying:
- * Signal Name: only descriptive.
- * SignalID: Is an identifier. SignalID is used in a SignalsDescriptor
- * Description
- * SignalType: One of:
 - 00 (On/Off)
 - TO (TimeOut)
 - BR (Brief)

Note - SignalType may be defined such that it is dependent on the value of one or more parameters. Signals that would be played with SignalType BR or TO should have a default duration. The package has to define the default duration and signalType.

- * Duration: in hundredths of seconds
- * Additional Parameters: See section 12.2

12.1.5 Statistics

Statistics defined by the package, specifying:

* Statistic name: only descriptive.

Cuervo, et al. Standards Track

[Page 77]

- * StatisticID: Is an identifier. StatisticID is used in a StatisticsDescriptor.
- * Description
- * Units: unit of measure, e.g. milliseconds, packets.

12.1.6 Procedures

Additional guidance on the use of the package.

- 12.2 Guidelines to defining Properties, Statistics and Parameters to Events and Signals.
 - * Parameter Name: only descriptive
 - * ParameterID: Is an identifier
 - * Type: One of:

String: UTF-8 octet string
Integer: 4 octet signed integer
Double: 8 octet signed integer

Character: Unicode UTF-8 encoding of a single letter. Could be

more than one octet.

Enumeration: One of a list of possible unique values (See 12.3) Sub-list: A list of several values from a list (not supported for statistics)

TOT STATISTIC

Boolean

- * Possible values:
- * Description:

12.3 Lists

Possible values for parameters include enumerations. Enumerations may be defined in a list. It is recommended that the list be IANA registered so that packages that extend the list can be defined without concern for conflicting names.

12.4 Identifiers

Identifiers in text encoding shall be strings of up to 64 characters, containing no spaces, starting with an alphanumeric character and consisting of alphanumeric characters and / or digits, and possibly including the special character underscore ("_").

Identifiers in binary encoding are 2 octets long.

Both text and binary values shall be specified for each identifier, including identifiers used as values in enumerated types.

Cuervo, et al.

Standards Track

[Page 78]

12.5 Package Registration

A package can be registered with IANA for interoperability reasons. See section 13 for IANA considerations.

13. IANA CONSIDERATIONS

13.1 Packages

The following considerations SHALL be met to register a package with TANA:

- 1. A unique string name, unique serial number and version number is registered for each package. The string name is used with text encoding. The serial number shall be used with binary encoding. Serial Numbers 60000-64565 are reserved for private use. Serial number 0 is reserved.
- 2. A contact name, email and postal addresses for that contact shall be specified. The contact information shall be updated by the defining organization as necessary.
- 3. A reference to a document that describes the package, which should be public:

The document shall specify the version of the Package that it describes.

If the document is public, it should be located on a public web server and should have a stable URL. The site should provide a mechanism to provide comments and appropriate responses should be returned.

- 4. Packages registered by other than recognized standards bodies shall have a minimum package name length of 8 characters.
- 5. All other package names are first come-first served if all other conditions are met

13.2 Error Codes

The following considerations SHALL be met to register an error code with IANA:

1. An error number and a one line (80 character maximum) string is registered for each error.

Cuervo, et al. Standards Track [Page 79]

- 2. A complete description of the conditions under which the error is detected shall be included in a publicly available document. The description shall be sufficiently clear to differentiate the error from all other existing error codes.
- 3. The document should be available on a public web server and should have a stable URL.
- 4. Error numbers registered by recognized standards bodies shall have 3 or 4 character error numbers.
- 5. Error numbers registered by all other organizations or individuals shall have 4 character error numbers.
- 6. An error number shall not be redefined, nor modified except by the organization or individual that originally defined it, or their successors or assigns.

13.3 ServiceChange Reasons

The following considerations SHALL be met to register service change reason with IANA:

- 1. A one phrase, 80-character maximum, unique reason code is registered for each reason.
- 2. A complete description of the conditions under which the reason is used is detected shall be included in a publicly available document. The description shall be sufficiently clear to differentiate the reason from all other existing reasons.
- 3. The document should be available on a public web server and should have a stable URL.

ANNEX A: BINARY ENCODING OF THE PROTOCOL (NORMATIVE)

This Annex specifies the syntax of messages using the notation defined in ASN.1 [ITU-T Recommendation X.680 (1997): Information Technology - Abstract Syntax Notation One (ASN.1) - Specification of basic notation.]. Messages shall be encoded for transmission by applying the basic encoding rules specified in [ITU-T Recommendation X.690(1994) Information Technology - ASN.1 Encoding Rules: Specification of Basic Encoding Rules (BER)].

A.1 Coding of wildcars

The use of wildcards ALL and CHOOSE is allowed in the protocol. This allows a MGC to partially specify Termination IDs and let the MG choose from the values that conform to the partial specification. Termination IDs may encode a hierarchy of names. This hierarchy is provisioned. For instance, a TerminationID may consist of a trunk group, a trunk within the group and a circuit. Wildcarding must be possible at all levels. The following paragraphs explain how this is achieved.

The ASN.1 description uses octet strings of up to 8 octets in length for Termination IDs. This means that Termination IDs consist of at most 64 bits. A fully specified Termination ID may be preceded by a sequence of wildcarding fields. A wildcarding field is one octet in length. Bit 7 (the most significant bit) of this octet specifies what type of wildcarding is invoked: if the bit value equals 1, then the ALL wildcard is used; if the bit value if 0, then the CHOOSE wildcard is used. Bit 6 of the wildcarding field specifies whether the wildcarding pertains to one level in the hierarchical naming scheme (bit value 0) or to the level of the hierarchy specified in the wildcarding field plus all lower levels (bit value 1). Bits 0 through 5 of the wildcarding field specify the bit position in the Termination ID at which the starts.

We illustrate this scheme with some examples. In these examples, the most significant bit in a string of bits appears on the left hand side.

Assume that Termination IDs are three octets long and that each octet represents a level in a hierarchical naming scheme. A valid Termination ID is

00000001 00011110 01010101.

Addressing ALL names with prefix 00000001 00011110 is done as follows:

wildcarding field: 10000111
Termination ID: 00000001 00011110 xxxxxxxx.

The values of the bits labeled "x" is irrelevant and shall be ignored by the receiver.

Indicating to the receiver that is must choose a name with 00011110 as the second octet is done as follows:

Cuervo, et al.

Standards Track

[Page 81]

wildcarding fields: 00010111 followed by 00000111 Termination ID: xxxxxxxx 00011110 xxxxxxxx.

The first wildcard field indicates a CHOOSE wildcard for the level in the naming hierarchy starting at bit 23, the highest level in our assumed naming scheme. The second wildcard field indicates a CHOOSE wildcard for the level in the naming hierarchy starting at bit 7, the lowest level in our assumed naming scheme.

Finally, a CHOOSE-wildcarded name with the highest level of the name equal to 00000001 is specified as follows:

wildcard field: 01001111

Termination ID: 0000001 xxxxxxxx xxxxxxx .

Bit value 1 at bit position 6 of the first octet of the wildcard field indicates that the wildcarding pertains to the specified level in the naming hierarchy and all lower levels.

Context IDs may also be wildcarded. In the case of Context IDs, however, specifying partial names is not allowed. Context ID 0x0 SHALL be used to indicate the NULL Context, Context ID 0xFFFFFFE SHALL be used to indicate a CHOOSE wildcard, and Context ID 0xFFFFFFFF SHALL be used to indicate an ALL wildcard.

A.2 ASN.1 syntax specification

This section contains the ASN.1 specification of the H.248 protocol syntax.

NOTE - In case a transport mechanism is used that employs application level framing, the definition of Transaction below changes. Refer to the annex defining the transport mechanism for the definition that applies in that case.

NOTE - The ASN.1 specification below contains a clause defining TerminationIDList as a sequence of TerminationIDs. The length of this sequence SHALL be one, except possibly when used in contextAuditResult.

MEDIA-GATEWAY-CONTROL DEFINITIONS AUTOMATIC TAGS::= BEGIN

```
MegacoMessage ::= SEQUENCE
                     AuthenticationHeader OPTIONAL,
       authHeader
                       Message
       mess
   }
  AuthenticationHeader ::= SEQUENCE
       secParmIndex SecurityParmIndex,
       seqNum
                      SequenceNum,
       ad
                      AuthData
   }
  SecurityParmIndex ::= OCTET STRING(SIZE(4))
  SequenceNum ::= OCTET STRING(SIZE(4))
  AuthData
             ::= OCTET STRING (SIZE (12..32))
  Message ::= SEQUENCE
       version INTEGER(0..99),
       -- The version of the protocol defined here is equal to 1.
       mId
                MId, -- Name/address of message originator
                               CHOICE
       messageBody
       {
               messageError ErrorDescriptor,
transactions SEQUENCE OF Transaction
       },
        . . .
   }
  MId ::= CHOICE
       ip4Address
                                      IP4Address,
       ip6Address
                                      IP6Address,
       domainName
                                      DomainName,
       deviceName
                                      PathName,
       mtpAddress
                                      OCTET STRING(SIZE(2)),
    -- Addressing structure of mtpAddress:
         15
                    0
                         | NI |
    ___
             PC
                14 bits 2 bits
        . . .
  DomainName ::= SEQUENCE
                          Standards Track
                                                             [Page 83]
Cuervo, et al.
```

```
name
                      IA5String,
     -- The name starts with an alphanumeric digit followed by a
     -- sequence of alphanumeric digits, hyphens and dots. No two
     -- dots shall occur consecutively.
     portNumber INTEGER(0..65535) OPTIONAL
}
{
                    OCTET STRING (SIZE(4)),
     address
     portNumber
                     INTEGER(0..65535) OPTIONAL
}
IP6Address ::= SEQUENCE
     address OCTET STRING (SIZE(16)), portNumber INTEGER(0..65535) OPTIONAL
     address
}
PathName ::= IA5String(SIZE (1..64))
-- See section A.3
Transaction ::= CHOICE
     transactionRequest
transactionPending
transactionReply
TransactionReply,
     transactionResponseAck TransactionResponseAck,
-- use of response acks is dependent on underlying
transport
     . . .
}
TransactionId ::= INTEGER(0..4294967295) -- 32 bit unsigned integer
TransactionRequest ::= SEQUENCE
     transactionId
                               TransactionId,
     actions
                               SEQUENCE OF ActionRequest,
     . . .
}
TransactionPending ::= SEQUENCE
     transactionId TransactionId,
     . . .
}
TransactionReply ::= SEQUENCE
```

Cuervo, et al.

Standards Track

[Page 84]

```
{
      transactionId
                                     TransactionId,
      transactionId TransactionId, immAckRequired NULL OPTIONAL, transactionResult
      CHOICE
            transactionError ErrorDescriptor, actionReplies SEQUENCE OF ActionReply
      },
      . . .
}
TransactionResponseAck ::= SEQUENCE
      firstAck TransactionId, lastAck TransactionId OPTIONAL
}
ErrorDescriptor ::= SEQUENCE
      errorCode ErrorCode,
errorText ErrorText OPTIONAL
ErrorCode ::= INTEGER(0..65535)
-- See section 13 for IANA considerations w.r.t. error codes
ErrorText ::= IA5String
ContextID ::= INTEGER(0..4294967295)
-- Context NULL Value: 0
-- Context CHOOSE Value: 429467294 (0xFFFFFFE)
-- Context ALL Value: 4294967295 (0xFFFFFFF)
ActionRequest ::= SEQUENCE
{
     contextId ContextID,
contextRequest ContextRequest OPTIONAL,
contextAttrAuditReq ContextAttrAuditRequest OPTIONAL,
commandRequests SEQUENCE OF CommandRequest
}
ActionReply ::= SEQUENCE
{
      contextId
      contextId CONTEXTID,
errorDescriptor ErrorDescriptor OPTIONAL,
contextReply ContextRequest OPTIONAL,
                                     ContextID,
```

```
commandReply
                                  SEQUENCE OF CommandReply
ContextRequest ::= SEQUENCE
                                   INTEGER(0..15) OPTIONAL,
      priority
     emergency
topologyReq
SEQUENCE OF TopologyRequest OPTIONAL,
}
ContextAttrAuditRequest ::= SEQUENCE
topology NULL OPTIONAL,
    emergency NULL OPTIONAL, priority NULL OPTIONAL,
      . . .
}
CommandRequest ::= SEQUENCE
{
                                Command,
      command
      optional
                                   NULL OPTIONAL,
      optional NULL OPTIONAL, wildcardReturn NULL OPTIONAL,
      . . .
Command ::= CHOICE
                      AmmRequest,
AmmRequest,
AmmRequest,
      addReq
      moveReq
      modReq
      -- Add, Move, Modify requests have the same parameters
     subtractReq SubtractRequest, auditCapRequest AuditRequest, auditValueRequest AuditRequest, notifyReq NotifyRequest,
     notliykeq Motliykequest, serviceChangeRequest,
      . . .
}
CommandReply ::= CHOICE
{
     moveReply AmmsReply,
modReply AmmsReply,
subtractReply AmmsReply.
-- Add. Move Model
      -- Add, Move, Modify, Subtract replies have the same parameters
```

```
auditCapReply AuditReply,
auditValueReply AuditReply,
notifyReply NotifyReply,
serviceChangeReply ServiceChangeReply,
        auditCapReply
                                             AuditReply,
}
TopologyRequest ::= SEQUENCE
        terminationFrom
                                         TerminationID,
TerminationID,
ENUMERATED
        terminationTo
        topologyDirection {
                    bothway(0),
                    isolate(1),
                    oneway(2)
        }
AmmRequest ::= SEQUENCE
       terminationID TerminationIDList,
descriptors SEOUENCE OF Am
       descriptors
                                            SEQUENCE OF AmmDescriptor,
        -- At most one descriptor of each type (see AmmDescriptor)
       -- allowed in the sequence.
        . . .
}
AmmDescriptor ::= CHOICE
       mediaDescriptor MediaDescriptor,
modemDescriptor ModemDescriptor,
muxDescriptor MuxDescriptor,
eventsDescriptor EventsDescriptor,
eventBufferDescriptor EventBufferDescriptor,
signalsDescriptor SignalsDescriptor,
digitMapDescriptor DigitMapDescriptor,
auditDescriptor AuditDescriptor,
       . . .
}
AmmsReply ::= SEQUENCE
{
       terminationID
                                             TerminationIDList,
       terminationID TerminationIDList,
terminationAudit TerminationAudit OPTIONAL,
}
```

```
SubtractRequest ::= SEQUENCE
         terminationID TerminationIDList, auditDescriptor AuditDescriptor OPTIONAL,
}
AuditRequest ::= SEQUENCE
         terminationID TerminationID, auditDescriptor AuditDescriptor,
          . . .
}
AuditReply ::= SEQUENCE
         . . .
}
AuditResult ::= CHOICE
         contextAuditResult TerminationIDList,
terminationAuditResult TerminationAudit
}
TerminationAudit ::= SEQUENCE OF AuditReturnParameter
AuditReturnParameter ::= CHOICE
{
        errorDescriptor ErrorDescriptor,
mediaDescriptor MediaDescriptor,
modemDescriptor ModemDescriptor,
muxDescriptor EventsDescriptor,
eventBufferDescriptor EventBufferDescriptor,
signalsDescriptor SignalsDescriptor,
digitMapDescriptor DigitMapDescriptor,
observedEventsDescriptor ObservedEventsDescriptor,
statisticsDescriptor StatisticsDescriptor,
packagesDescriptor PackagesDescriptor,
emptyDescriptors AuditDescriptor,
...
         . . .
}
```

```
AuditDescriptor ::= SEQUENCE
     auditToken BIT STRING
             muxToken(0), modemToken(1), mediaToken(2),
             eventsToken(3), signalsToken(4),
             digitMapToken(5), statsToken(6),
             observedEventsToken(7),
             packagesToken(8), eventBufferToken(9)
     } OPTIONAL,
     . . .
}
NotifyRequest ::= SEQUENCE
     terminationID
                                    TerminationIDList,
    observedEventsDescriptor ObservedEventsDescriptor,
                                    ErrorDescriptor OPTIONAL,
    errorDescriptor
     . . .
}
NotifyReply ::= SEQUENCE
     terminationID
                                    TerminationIDList OPTIONAL,
    errorDescriptor
                                    ErrorDescriptor OPTIONAL,
     . . .
ObservedEventsDescriptor ::= SEQUENCE
    requestId
                                     RequestID,
                                     SEQUENCE OF ObservedEvent
    observedEventLst
}
ObservedEvent ::= SEQUENCE
    eventName
                                    EventName,
    streamID
                                    StreamID OPTIONAL,
    eventParList
                                    SEQUENCE OF EventParameter,
    timeNotation
                                    TimeNotation OPTIONAL,
     . . .
}
EventName ::= PkgdName
EventParameter ::= SEQUENCE
{
     eventParameterName
                                     Name,
```

Cuervo, et al. Standards Track

[Page 89]

```
value
                                     Value
ServiceChangeRequest ::= SEQUENCE
     terminationID
                                    TerminationIDList,
    terminationID TerminationIDList, serviceChangeParms ServiceChangeParm,
}
ServiceChangeReply ::= SEQUENCE
                                    TerminationIDList,
     terminationID
    serviceChangeResult
                                    ServiceChangeResult,
}
-- For ServiceChangeResult, no parameters are mandatory. Hence the
-- distinction between ServiceChangeParm and ServiceChangeResParm.
ServiceChangeResult ::= CHOICE
    errorDescriptor
                                    ErrorDescriptor,
    serviceChangeResParms
                                    ServiceChangeResParm
WildcardField ::= OCTET STRING(SIZE(1))
TerminationID ::= SEQUENCE
    wildcard
id SEQUENCE OF WildcardField,
id OCTET STRING(SIZE(1..8)),
    id
-- See Section A.1 for explanation of wildcarding mechanism.
TerminationIDList ::= SEQUENCE OF TerminationID
MediaDescriptor ::= SEQUENCE
{
     {\tt termStateDescr} \quad {\tt TerminationStateDescriptor} \ {\tt OPTIONAL},
                   CHOICE
     streams
                    oneStream StreamParms, multiStream SEQUENCE OF
                                    SEQUENCE OF StreamDescriptor
             },
```

Cuervo, et al. Standards Track

[Page 90]

```
. . .
StreamDescriptor ::= SEQUENCE
     streamID
                                           StreamID,
                                           StreamParms
     streamParms
}
StreamParms ::= SEQUENCE
     localControlDescriptor LocalControlDescriptor OPTIONAL, localDescriptor LocalRemoteDescriptor OPTIONAL, remoteDescriptor LocalRemoteDescriptor OPTIONAL,
      . . .
}
LocalControlDescriptor ::= SEQUENCE
     streamMode StreamMode OPTIONAL,
reserveValue BOOLEAN,
reserveGroup BOOLEAN,
propertyParms SEQUENCE OF PropertyParm,
     . . .
}
StreamMode ::= ENUMERATED
     sendOnly(0),
     recvOnly(1),
     sendRecv(2),
     inactive(3),
     loopBack(4),
}
-- In PropertyParm, value is a SEQUENCE OF octet string. When sent
-- by an MGC the interpretation is as follows:
-- empty sequence means CHOOSE
-- one element sequence specifies value
-- If the sublist field is not selected, a longer sequence means
-- "choose one of the values" (i.e. value1 OR value2 OR \dots)
-- If the sublist field is selected,
-- a sequence with more than one element encodes the value of a
-- list-valued property (i.e. value1 AND value2 AND ...).
-- The relation field may only be selected if the value sequence
-- has length 1. It indicates that the MG has to choose a value
-- for the property. E.g., x > 3 (using the greaterThan
```

```
-- value for relation) instructs the MG to choose any value larger
-- than 3 for property x.
-- The range field may only be selected if the value sequence
-- has length 2. It indicates that the MG has to choose a value
-- in the range between the first octet in the value sequence and
-- the trailing octet in the value sequence, including the
-- boundary values.
-- When sent by the MG, only responses to an AuditCapability request
-- may contain multiple values, a range, or a relation field.
PropertyParm ::= SEQUENCE
    name
                   PkgdName,
                   SEQUENCE OF OCTET STRING,
    value
     extraInfo
                    CHOICE
            {
                    relation Relation,
                                    BOOLEAN,
                    range
                     range
sublist
                                  BOOLEAN
             } OPTIONAL,
     . . .
Name ::= OCTET STRING(SIZE(2))
PkgdName ::= OCTET STRING(SIZE(4))
-- represents Package Name (2 octets) plus Property Name (2 octets)
-- To wildcard a package use 0xFFFF for first two octets, choose
-- is not allowed. To reference native property tag specified in
-- Annex C, use 0x0000 as first two octets.
-- Wildcarding of Package Name is permitted only if Property Name is
-- also wildcarded.
Relation ::= ENUMERATED
{
    greaterThan(0),
    smallerThan(1),
    unequalTo(2),
     . . .
}
LocalRemoteDescriptor ::= SEQUENCE
    propGrps SEQUENCE OF PropertyGroup,
     . . .
}
PropertyGroup ::= SEQUENCE OF PropertyParm
```

TerminationStateDescriptor ::= SEQUENCE

```
propertyParms
                                  SEQUENCE OF PropertyParm,
        propertyParms SEQUENCE OF PropertyParm,
eventBufferControl EventBufferControl OPTIONAL,
serviceState ServiceState OPTIONAL.
        serviceState
                                  ServiceState OPTIONAL,
   }
   EventBufferControl ::= ENUMERATED
        off(0),
        lockStep(1),
        . . .
   }
   ServiceState ::= ENUMERATED
        test(0),
        outOfSvc(1),
        inSvc(2),
         . . .
   }
   MuxDescriptor ::= SEQUENCE
        muxType
                                  MuxType,
                                  SEQUENCE OF TerminationID,
        termList
        nonStandardData NonStandardData OPTIONAL,
   }
   MuxType ::= ENUMERATED
        h221(0),
        h223(1),
        h226(2),
        v76(3),
        . . .
   }
   StreamID ::= INTEGER(0..65535) -- 16 bit unsigned integer
   EventsDescriptor ::= SEQUENCE
   {
        requestID
                                  RequestID,
        eventList
                                   SEQUENCE OF RequestedEvent,
Cuervo, et al.
                             Standards Track
                                                                     [Page 93]
```

```
}
RequestedEvent ::= SEQUENCE
    pkgdName
                            PkgdName,
                            StreamID OPTIONAL,
    streamID
                           RequestedActions OPTIONAL,
    eventAction
    evParList
                            SEQUENCE OF EventParameter,
}
RequestedActions ::= SEQUENCE
    keepActive
                            BOOLEAN,
                           EventDM OPTIONAL,
    secondEvent
    eventDM
                           SecondEventsDescriptor OPTIONAL,
    signalsDescriptor SignalsDescriptor OPTIONAL,
}
EventDM ::= CHOICE
   digitMapName DigitMapName,
digitMapValue
}
SecondEventsDescriptor ::= SEQUENCE
    requestID
                            RequestID,
                            SEQUENCE OF SecondRequestedEvent,
    eventList
     . . .
}
SecondRequestedEvent ::= SEQUENCE
{
    pkgdName
                            PkgdName,
    streamID
                            StreamID OPTIONAL,
    eventAction
                           SecondRequestedActions OPTIONAL,
                          SEQUENCE OF EventParameter,
    evParList
}
SecondRequestedActions ::= SEQUENCE
    keepActive
                            BOOLEAN,
    eventDM
                            EventDM OPTIONAL,
    signalsDescriptor
                            SignalsDescriptor OPTIONAL,
```

Cuervo, et al. Standards Track

[Page 94]

```
}
EventBufferDescriptor ::= SEQUENCE OF EventSpec
EventSpec ::= SEQUENCE
      eventName
                                    EventName,
      streamID
                                     StreamID OPTIONAL,
      streamID
eventParList
                                  SEQUENCE OF EventParameter,
}
SignalsDescriptor ::= SEQUENCE OF SignalRequest
SignalRequest ::=CHOICE
      signal
                         Signal,
      seqSigList SeqSigList,
}
SeqSigList ::= SEQUENCE
                           INTEGER(0..65535),
      signalList SEQUENCE OF Signal
}
Signal ::= SEQUENCE
     signalName SignalName,
streamID StreamID OPTIONAL,
sigType SignalType OPTIONAL,
duration INTEGER (0..65535) OPTIONAL,
notifyCompletion NotifyCompletion OPTIONAL,
keepActive BOOLEAN OPTIONAL,
sigParList SEQUENCE OF SigParameter,
      . . .
}
SignalType ::= ENUMERATED
{
      brief(0),
      onOff(1),
      timeOut(2),
      . . .
}
SignalName ::= PkgdName
```

Cuervo, et al.

Standards Track

[Page 95]

```
NotifyCompletion ::= BIT STRING
     onTimeOut(0), onInterruptByEvent(1),
     onInterruptByNewSignalDescr(2), otherReason(3)
}
SigParameter ::= SEQUENCE
     sigParameterName
                                     Name,
     value
                                     Value
}
RequestID ::= INTEGER(0..4294967295) -- 32 bit unsigned integer
ModemDescriptor ::= SEQUENCE
{
    mtl
                             SEQUENCE OF ModemType,
    mpl
                             SEQUENCE OF PropertyParm,
                             NonStandardData OPTIONAL
    nonStandardData
ModemType ::= ENUMERATED
    v18(0),
    v22(1),
    v22bis(2),
    v32(3),
    v32bis(4),
    v34(5),
    v90(6),
    v91(7),
    synchISDN(8),
     . . .
}
DigitMapDescriptor ::= SEQUENCE
{
     digitMapName
                             DigitMapName OPTIONAL,
    digitMapValue
                            DigitMapValue OPTIONAL
}
DigitMapName ::= Name
DigitMapValue ::= SEQUENCE
     startTimer
                             INTEGER(0..99) OPTIONAL,
     shortTimer
                             INTEGER(0..99) OPTIONAL,
```

Cuervo, et al. Standards Track

[Page 96]

```
longTimer
                                   INTEGER(0..99) OPTIONAL,
      digitMapBody
                                   IA5String,
      -- See Section A.3 for explanation of digit map syntax
}
ServiceChangeParm ::= SEQUENCE
      serviceChangeMethod
                                 ServiceChangeMethod,
     serviceChangeVersion INTEGER(0..99) OPTIONAL,
     serviceChangeProfile ServiceChangeProfile OPTIONAL, serviceChangeReason Value, serviceChangeDelay INTEGER(0..4294967295) OPTIONAL,
                                        -- 32 bit unsigned integer
     serviceChangeMgcId MId OPTIONAL,
     timeStamp
                                  TimeNotation OPTIONAL,
     nonStandardData NonStandardData OPTIONAL,
}
ServiceChangeAddress ::= CHOICE
     portNumber INTEGER(0..65535), -- ip4Address IP4Address, ip6Address IP6Address, domainName DomainName, deviceName PathName, mtpAddress OCTET STRING(SIZE(2)),
     portNumber
                         INTEGER(0..65535), -- TCP/UDP port number
      . . .
}
ServiceChangeResParm ::= SEQUENCE
     serviceChangeMgcId MId OPTIONAL,
     serviceChangeAddress ServiceChangeAddress OPTIONAL, serviceChangeProfile ServiceChangeProfile OPTIONAL,
      . . .
}
ServiceChangeMethod ::= ENUMERATED
     failover(0),
     forced(1),
     graceful(2),
      restart(3),
      disconnected(4),
      handOff(5),
```

```
. . .
ServiceChangeProfile ::= SEQUENCE
     profileName Name,
version INTEGER(0..99)
}
PackagesDescriptor ::= SEQUENCE OF PackagesItem
PackagesItem ::= SEQUENCE
{
     packageName
     packageVersion INTEGER(0..99),
}
StatisticsDescriptor ::= SEQUENCE OF StatisticsParameter
StatisticsParameter ::= SEQUENCE
                                   PkgdName,
      statName
     statValue
                                   Value
NonStandardData ::= SEQUENCE
      nonStandardIdentifier NonStandardIdentifier,
                                   OCTET STRING
      data
}
NonStandardIdentifier
                                            ::= CHOICE
     object
                                 OBJECT IDENTIFIER,
     object OBJECT IDENTIFIER,
h221NonStandard H221NonStandard,
experimental IA5String(SIZE(8)),
 -- first two characters should be "X-" or "X+"
     . . .
}
H221NonStandard ::= SEQUENCE
{ t35CountryCode1 INTEGER(0..255),
     t35CountryCode2 INTEGER(0..255), -- country, as per T.35 t35Extension INTEGER(0..255), -- assigned nationally manufacturerCode INTEGER(0..65535), -- assigned nationally
      . . .
}
```

A.3 Digit maps and path names

From a syntactic viewpoint, digit maps are strings with syntactic restrictions imposed upon them. The syntax of valid digit maps is specified in ABNF [RFC 2234]. The syntax for digit maps presented in this section is for illustrative purposes only. The definition of digitMap in Annex B takes precedence in the case of differences between the two.

```
digitMap = (digitString / LWSP "(" LWSP digitStringList LWSP ")"
LWSP)
digitStringList = digitString *( LWSP "/" LWSP digitString )
digitString = 1*(digitStringElement)
digitStringElement = digitPosition [DOT]
digitPosition = digitMapLetter / digitMapRange
digitMapRange = ("x" / LWSP "[" LWSP digitLetter LWSP "]" LWSP)
digitLetter = *((DIGIT "-" DIGIT) /digitMapLetter)
digitMapLetter = DIGIT
                                     ;digits 0-9
     / %x41-4B / %x61-6B
                                     ;a-k and A-K
     / "L" / "S"
                                     ;Inter-event timers
                                     ;(long, short)
     / "Z"
                                     ;Long duration event
DOT = %x2E ; "."
LWSP = *(WSP / COMMENT / EOL)
WSP = SP / HTAB
COMMENT = ";" *(SafeChar / RestChar / WSP) EOL
EOL = (CR [LF]) / LF
SP = %x20
HTAB = %x09
CR = %x0D
LF = %x0A
SafeChar = DIGIT / ALPHA / "+" / "-" / "&" / "!" / "_" / "/" /
"'" / "?" / "@" / "^" / "\" / "*" / "$" / "\" /
"(" / ")" / "%" / "."
RestChar = ";" / "[" / "]" / "{" / "}" / ":" / "," / "#" / "<" / ">" / ">" / "=" / %x22
```

```
DIGIT = \$x30-39 ; digits 0 through 9 ALPHA = \$x41-5A / \$x61-7A ; A-Z, a-Z A path name is also a string with syntactic restrictions imposed upon it. The ABNF production defining it is copied from Annex B. PathName = NAME *(["/"] ["*"] ["@"] (ALPHA / DIGIT)) ["*"] NAME = ALPHA *63(ALPHA / DIGIT / "_" )
```

ANNEX B TEXT ENCODING OF THE PROTOCOL (NORMATIVE)

B.1 Coding of wildcards

In a text encoding of the protocol, while TerminationIDs are arbitrary, by judicious choice of names, the wildcard character, "*" may be made more useful. When the wildcard character is encountered, it will "match" all TerminationIDs having the same previous and following characters (if appropriate). For example, if there were TerminationIDs of R13/3/1, R13/3/2 and R13/3/3, the TerminationID R13/3/* would match all of them. There are some circumstances where ALL Terminations must be referred to. The TerminationID "*" suffices, and is referred to as ALL. The CHOOSE TerminationID "\$" may be used to signal to the MG that it has to create an ephemeral Termination or select an idle physical Termination.

B.2 ABNF specification

The protocol syntax is presented in ABNF according to RFC2234.

; Boolean values, indicated in the text as True and False, are ; encoded as "On" and "Off", respectively, in the ABNF.

reflected as on and off, respectively, in the Abir.

authenticationHeader = AuthToken EQUAL SecurityParmIndex COLON SequenceNum COLON AuthData

SecurityParmIndex = "0x" 8(HEXDIG) SequenceNum = "0x" 8(HEXDIG) AuthData = "0x" 24*64(HEXDIG)

message = MegacopToken SLASH Version SEP mId SEP messageBody
; The version of the protocol defined here is equal to 1.

messageBody = (errorDescriptor / transactionList)

; Use of response acks is dependent on underlying transport

Cuervo, et al. Standards Track [Page 100]

```
transactionPending = PendingToken EQUAL TransactionID LBRKT RBRKT
transactionResponseAck = ResponseAckToken LBRKT transactionAck
                                  *(COMMA transactionAck) RBRKT
transactionAck = transactionID / (transactionID "-" transactionID)
transactionRequest = TransToken EQUAL TransactionID LBRKT
                    actionRequest *(COMMA actionRequest) RBRKT
actionRequest
                  = CtxToken EQUAL ContextID LBRKT ((
                     contextRequest [COMMA commandRequestList])
                     / commandRequestList) RBRKT
                     = ((contextProperties [COMMA contextAudit])
contextRequest
                      / contextAudit)
contextProperties = contextProperty *(COMMA contextProperty)
; at-most-once
contextProperty = (topologyDescriptor / priority / EmergencyToken)
contextAudit = ContextAuditToken LBRKT
                     contextAuditProperties *(COMMA
                     contextAuditProperties) RBRKT
; at-most-once
contextAuditProperties = ( TopologyToken / EmergencyToken /
                         PriorityToken )
commandRequestList= ["O-"] commandRequest *(COMMA ["O-"]
commandRequest)
commandRequest = ( ammRequest / subtractRequest / auditRequest
                      / notifyRequest / serviceChangeRequest)
transactionReply
                 = ReplyToken EQUAL TransactionID LBRKT
                      [ ImmAckRequiredToken COMMA]
                     ( errorDescriptor / actionReplyList ) RBRKT
actionReplyList
                  = actionReply *(COMMA actionReply )
actionReply
                   = CtxToken EQUAL ContextID LBRKT
                     ( errorDescriptor / commandReply ) RBRKT
/ commandReplyList )
```

```
commandReplyList
                   = commandReplys *(COMMA commandReplys )
commandReplys = (serviceChangeReply / auditReply / ammsReply
                      / notifyReply )
;Add Move and Modify have the same request parameters
                   = (AddToken / MoveToken / ModifyToken ) EQUAL
ammRequest
                      TerminationID [LBRKT ammParameter *(COMMA
                      ammParameter) RBRKT]
;at-most-once
                  = (mediaDescriptor / modemDescriptor /
ammParameter
                       muxDescriptor / eventsDescriptor /
                       signalsDescriptor / digitMapDescriptor /
                       eventBufferDescriptor / auditDescriptor)
ammsReply
                    = (AddToken / MoveToken / ModifyToken /
                       SubtractToken ) EQUAL TerminationID [ LBRKT
                       terminationAudit RBRKT ]
subtractRequest = ["W-"] SubtractToken EQUAL TerminationID
                       [ LBRKT auditDescriptor RBRKT]
auditRequest = ["W-"] (AuditValueToken / AuditCapToken )
                    EQUAL TerminationID LBRKT auditDescriptor RBRKT
auditReply = (AuditValueToken / AuditCapToken )
                      ( contextTerminationAudit / auditOther)
auditOther = EQUAL TerminationID LBRKT
                     terminationAudit RBRKT
terminationAudit = auditReturnParameter *(COMMA
                    auditReturnParameter)
contextTerminationAudit = EQUAL CtxToken ( terminationIDList /
                      LBRKT errorDescriptor RBRKT )
auditReturnParameter = (mediaDescriptor / modemDescriptor /
                       muxDescriptor / eventsDescriptor /
                       signalsDescriptor / digitMapDescriptor /
                 observedEventsDescriptor / eventBufferDescriptor /
                       statisticsDescriptor / packagesDescriptor /
                        errorDescriptor / auditItem )
auditDescriptor = AuditToken LBRKT [ auditItem
                      *(COMMA auditItem) ] RBRKT
```

[Page 103]

```
notifyRequest
                  = NotifyToken EQUAL TerminationID
                     LBRKT ( observedEventsDescriptor
                            [ COMMA errorDescriptor ] ) RBRKT
                    = NotifyToken EQUAL TerminationID
notifyReply
                     [ LBRKT errorDescriptor RBRKT ]
serviceChangeRequest = ServiceChangeToken EQUAL TerminationID
                     LBRKT serviceChangeDescriptor RBRKT
serviceChangeReply = ServiceChangeToken EQUAL TerminationID
                     [LBRKT (errorDescriptor /
                      serviceChangeReplyDescriptor) RBRKT]
errorDescriptor = ErrorToken EQUAL ErrorCode
                  LBRKT [quotedString] RBRKT
ErrorCode
                  = 1*4(DIGIT) ; could be extended
TransactionID = UINT32
                    = (( domainAddress / domainName )
mId
                     [":" portNumber]) / mtpAddress / deviceName
; ABNF allows two or more consecutive "." although it is meaningless
; in a domain name.
                    = "<" (ALPHA / DIGIT) *63(ALPHA / DIGIT / "-" /
domainName
                     ".") ">"
deviceName
                    = pathNAME
ContextID
                   = (UINT32 / "*" / "-" / "$")
domainAddress = "[" (IPv4address / IPv6address) "]"
;RFC2373 contains the definition of IP6Addresses.
IPv6address = hexpart [ ":" IPv4address ]
IPv4address = V4hex DOT V4hex DOT V4hex DOT V4hex
V4hex = 1*3(DTGTT) : "0" "225"
V4hex
                   = 1*3(DIGIT) ; "0".."225"
; this production, while occurring in RFC2373, is not referenced
; IPv6prefix = hexpart SLASH 1*2DIGIT
hexpart = hexseq "::" [ hexseq ] / "::" [ hexseq ] / hexseq
hexseq
                   = hex4 *( ":" hex4)
hex4
                    = 1*4HEXDIG
portNumber
                   = UINT16
; An mtp address is two octets long
```

[Page 104]

Cuervo, et al.

```
mtpAddress
                  = MTPToken LBRKT octetString RBRKT
terminationIDList = LBRKT TerminationID *(COMMA TerminationID)
RBRKT
; Total length of pathNAME must not exceed 64 chars.
pathNAME = ["*"] NAME *("/" / "*"/ ALPHA / DIGIT /"_" / "$" )
                     ["@" pathDomainName ]
; ABNF allows two or more consecutive "." although it is meaningless
; in a path domain name.
pathDomainName = (ALPHA / DIGIT / "*" )
                    *63(ALPHA / DIGIT / "-" / "*" / ".")
TerminationID = "ROOT" / pathNAME / "$" / "*"
mediaDescriptor = MediaToken LBRKT mediaParm *(COMMA mediaParm)
                   RBRKT
; at-most-once per item
; and either streamParm or streamDescriptor but not both
                 = (streamParm / streamDescriptor /
mediaParm
                      terminationStateDescriptor)
; at-most-once
                   = ( localDescriptor / remoteDescriptor /
streamParm
                      localControlDescriptor )
streamDescriptor = StreamToken EQUAL StreamID LBRKT streamParm
                     *(COMMA streamParm) RBRKT
localControlDescriptor = LocalControlToken LBRKT localParm
                       *(COMMA localParm) RBRKT
; at-most-once per item
                  = ( streamMode / propertyParm /
reservedValueMode
    / reservedGroupMode )
streamMode
                  = ModeToken EQUAL streamModes
streamModes
                  = (SendonlyToken / RecvonlyToken /
SendrecvToken /
                    InactiveToken / LoopbackToken )
```

Standards Track

```
propertyParm
                    = pkgdName parmValue
parmValue
                    = (EQUAL alternativeValue/ INEQUAL VALUE)
alternativeValue
                   = ( VALUE
                      / LSBRKT VALUE *(COMMA VALUE) RSBRKT
                        ; sublist (i.e. A AND B AND ...)
                      / LBRKT VALUE *(COMMA VALUE) RBRKT
                        ; alternatives (i.e. A OR B OR ...)
                      / LSBRKT VALUE COLON VALUE RSBRKT )
                        ; range
                    = LWSP (">" / "<" / "#" ) LWSP
INEQUAL
                    = LWSP "[" LWSP
LSBRKT
RSBRKT
                    = LWSP "]" LWSP
localDescriptor = LocalToken LBRKT octetString RBRKT
remoteDescriptor = RemoteToken LBRKT octetString RBRKT
eventBufferDescriptor= EventBufferToken LBRKT eventSpec
                      *( COMMA eventSpec ) RBRKT
                    = pkgdName [ LBRKT eventSpecParameter
eventSpec
                        *(COMMA eventSpecParameter) RBRKT ]
eventSpecParameter = (eventStream / eventOther)
eventBufferControl = BufferToken EQUAL ( "OFF" / LockStepToken )
terminationStateDescriptor = TerminationStateToken LBRKT
           terminationStateParm *( COMMA terminationStateParm )
RBRKT
; at-most-once per item
terminationStateParm = (propertyParm / serviceStates /
eventBufferControl )
                   = ServiceStatesToken EQUAL ( TestToken /
serviceStates
                      OutOfSvcToken / InSvcToken )
muxDescriptor
                   = MuxToken EQUAL MuxType terminationIDList
MuxType
                    = ( H221Token / H223Token / H226Token /
                   V76Token / extensionParameter )
StreamID
                    = UINT16
pkgdName
                    = (PackageName SLASH ItemID) ; specific item
                / (PackageName SLASH "*") ;all events in package
                / ("*" SLASH "*") ; all events supported by the MG
PackageName
                    = NAME
ItemID
                    = NAME
```

```
eventsDescriptor
                  = EventsToken EQUAL RequestID LBRKT
                     requestedEvent *( COMMA requestedEvent ) RBRKT
                    = pkgdName [ LBRKT eventParameter
requestedEvent
                      *( COMMA eventParameter ) RBRKT ]
; at-most-once each of KeepActiveToken , eventDM and eventStream
;at most one of either embedWithSig or embedNoSig but not both
;KeepActiveToken and embedWithSig must not both be present
                    = ( embedWithSig / embedNoSig / KeepActiveToken
eventParameter
                       /eventDM / eventStream / eventOther )
embedWithSig = EmbedToken LBRKT signalsDescriptor
                        [COMMA embedFirst ] RBRKT
embedNoSig
                  = EmbedToken LBRKT embedFirst RBRKT
; at-most-once of each
embedFirst = EventsToken EQUAL RequestID LBRKT
           secondRequestedEvent *(COMMA secondRequestedEvent) RBRKT
secondRequestedEvent = pkgdName [ LBRKT secondEventParameter
                      *( COMMA secondEventParameter ) RBRKT ]
; at-most-once each of embedSig , KeepActiveToken, eventDM or
; eventStream
; KeepActiveToken and embedSig must not both be present
secondEventParameter = ( EmbedSig / KeepActiveToken / eventDM /
                        eventStream / eventOther )
embedSig = EmbedToken LBRKT signalsDescriptor RBRKT
eventStream
                   = StreamToken EQUAL StreamID
eventOther
                   = eventParameterName parmValue
eventParameterName = NAME
eventDM
                    = DigitMapToken ((EQUAL digitMapName ) /
                      (LBRKT digitMapValue RBRKT ))
signalsDescriptor = SignalsToken LBRKT [ signalParm
                      *(COMMA signalParm)] RBRKT
signalParm
                    = signalList / signalRequest
signalRequest
                   = signalName [ LBRKT sigParameter
                      *(COMMA sigParameter) RBRKT ]
```

```
signalList
                      = SignalListToken EQUAL signalListId LBRKT
                        signalListParm *(COMMA signalListParm) RBRKT
                      = UINT16
signalListId
; exactly once signalType, at most once duration and every signal
;parameter
signalListParm
                     = signalRequest
signalName
                      = pkqdName
;at-most-once sigStream, at-most-once sigSignalType,
;at-most-once sigDuration, every signalParameterName at most once
sigParameter = sigStream / sigSignalType / sigDuration / sigOther
               / notifyCompletion / KeepActiveToken
sigStream
                     = StreamToken EQUAL StreamID
sigOther
                     = sigParameterName parmValue
sigParameterName = NAME
sigSignalType = SignalTypeToken EQUAL signalType
signalType = (OnOffToken / TimeOutToken / BriefToken)
signalType
sigDuration = DurationToken EQUAL UINT16
notifyCompletion = NotifyCompletionToken EQUAL (LBRKT
                notificationReason *(COMMA notificationReason) RBRKT
notificationReason = ( TimeOutToken / InterruptByEventToken
                               / InterruptByNewSignalsDescrToken
                               / OtherReasonToken )
observedEventsDescriptor = ObservedEventsToken EQUAL RequestID
                    LBRKT observedEvent *(COMMA observedEvent) RBRKT
;time per event, because it might be buffered
observedEvent
                      = [ TimeStamp LWSP COLON] LWSP
                        pkgdName [ LBRKT observedEventParameter
                        *(COMMA observedEventParameter) RBRKT ]
;at-most-once eventStream, every eventParameterName at most once
observedEventParameter = eventStream / eventOther
RequestID
                      = UINT32
modemDescriptor
                      = ModemToken (( EQUAL modemType) /
                        (LSBRKT modemType *(COMMA modemType) RSBRKT))
                        [ LBRKT NAME parmValue
                       *(COMMA NAME parmValue) RBRKT ]
```

```
; at-most-once
modemType
                     = (V32bisToken / V22bisToken / V18Token /
                         V22Token / V32Token / V34Token / V90Token /
                     V91Token / SynchISDNToken / extensionParameter)
digitMapDescriptor = DigitMapToken EQUAL
                       ( ( LBRKT digitMapValue RBRKT )
                   / (digitMapName [ LBRKT digitMapValue RBRKT ]) )
digitMapName
                  = NAME
                   = ["T" COLON Timer COMMA] ["S" COLON Timer COMMA]
digitMapValue
                       ["L" COLON Timer COMMA] digitMap
                   = 1*2DIGIT
digitMap =
     digitString / LWSP "(" LWSP digitStringList LWSP ")" LWSP
digitStringList = digitString *( LWSP "| LWSP digitString )
digitString = 1*/digitString = 1*/digitString
digitString
                    = 1*(digitStringElement)
digitStringElement = digitPosition [DOT]
digitPosition = digitMapLetter / digitMapRange
digitMapRange
                  = ("x" / LWSP "[" LWSP digitLetter LWSP "]" LWSP)
digitLetter = *((DIGIT "-" DIGIT ) / digitMapLetter)
digitMapLetter = DIGIT ;Basic event symbols
                / %x41-4B / %x61-6B ; a-k, A-K
                / "L" / "S" ;Inter-event timers (long, short)
                 / "Z"
                              ;Long duration modifier
;at-most-once, and DigitMapToken and PackagesToken are not allowed
; in AuditCapabilities command
                      = ( MuxToken / ModemToken / MediaToken /
auditItem
                         SignalsToken / EventBufferToken /
                         DigitMapToken / StatsToken / EventsToken /
                         ObservedEventsToken / PackagesToken )
serviceChangeDescriptor = ServicesToken LBRKT serviceChangeParm
                          *(COMMA serviceChangeParm) RBRKT
serviceChangeParm
                     = (serviceChangeMethod / serviceChangeReason /
                        serviceChangeDelay / serviceChangeAddress /
                       serviceChangeProfile / extension / TimeStamp /
                        serviceChangeMgcId / serviceChangeVersion )
serviceChangeReplyDescriptor = ServicesToken LBRKT
                     servChgReplyParm *(COMMA servChgReplyParm) RBRKT
;at-most-once. Version is REQUIRED on first ServiceChange response
servChgReplyParm = (serviceChangeAddress / serviceChangeMgcId /
                        serviceChangeProfile / serviceChangeVersion )
serviceChangeMethod = MethodToken EQUAL (FailoverToken /
```

```
ForcedToken / GracefulToken / RestartToken /
                        DisconnectedToken / HandOffToken /
                        extensionParameter)
serviceChangeReason = ReasonToken EQUAL VALUE serviceChangeDelay = DelayToken EQUAL UINT32
serviceChangeAddress = ServiceChangeAddressToken EQUAL VALUE
serviceChangeMgcId = MgcIdToken EQUAL mId
serviceChangeProfile = ProfileToken EQUAL NAME SLASH Version
serviceChangeVersion = VersionToken EQUAL Version
extension
                      = extensionParameter parmValue
packagesDescriptor = PackagesToken LBRKT packagesItem
                        *(COMMA packagesItem) RBRKT
Version
                     = 1*2(DIGIT)
packagesItem
                    = NAME "-" UINT16
                     = Date "T" Time ; per ISO 8601:1988
TimeStamp
; Date = yyyymmdd
Date
                      = 8(DIGIT)
; Time = hhmmssss
                      = 8(DIGIT)
statisticsDescriptor = StatsToken LBRKT statisticsParameter
                       *(COMMA statisticsParameter ) RBRKT
;at-most-once per item
statisticsParameter = pkgdName EQUAL VALUE
topologyDescriptor = TopologyToken LBRKT terminationA COMMA
                        terminationB COMMA topologyDirection RBRKT
terminationA = TerminationID terminationB = TerminationID
topologyDirection = BothwayToken / IsolateToken / OnewayToken
priority
                     = PriorityToken EQUAL UINT16
extensionParameter = "X" ("-" / "+") 1*6(ALPHA / DIGIT)
; octetString is used to describe SDP defined in RFC2327.
; Caution should be taken if CRLF in RFC2327 is used.
; To be safe, use EOL in this ABNF.
octetString = *(nonEscapeChar)
nonEscapeChar = ("\}" / %x01-7C / %x7E-FF)
quotedString = DQUOTE 1*(SafeChar / T
; Whenever "}" appears in SDP, it is escaped by "\", e.g., "\}"
                     = DQUOTE 1*(SafeChar / RestChar/ WSP) DQUOTE
UINT16
                      = 1*5(DIGIT) ; %x0-FFFF
                                                               [Page 109]
```

```
UINT32
                                       = 1*10(DIGIT) ; %x0-FFFFFFF
 NAME
                                       = ALPHA *63(ALPHA / DIGIT / "_" )
 VALUE
                                       = quotedString / 1*(SafeChar)
 SafeChar
                                      = DIGIT / ALPHA / "+" / "-" / "&" /
                                           "!" / "_" / "/" / "?" / "@" /
"^" / "\" / "*" / "$" / "\" /
"(" / ")" / "%" / "|" / "."
EQUAL
                                      = LWSP %x3D LWSP ; "="
                                     = %x3A ; ":"
                                          "<" / ">" / "="
AddToken = ("Add" / "A")
AuditToken = ("Audit" / "AT")
AuditCapToken = ("AuditCapability" / "AC")
AuditValueToken = ("AuditValue" / "AV")
AuthToken = ("Authentication" / "AU")
BothwayToken = ("Bothway" / "BW")
BriefToken = ("Brief" / "BR")
BufferToken = ("Buffer" / "BF")
CtxToken = ("Context" / "C")
ContextAuditToken = ("ContextAudit" / "CA")
DigitMapToken = ("DigitMap" / "DM")
DisconnectedToken = ("Delay" / "DL")
DelayToken = ("Duration" / "DR")
```

```
EmbedToken = ("Embed" / "EB")
EmergencyToken = ("Emergency" / "EM")
ErrorToken = ("Error" / "ER")
EventBufferToken = ("EventBuffer" / "EB")
EventsToken = ("Events" / "E")
FailoverToken = ("Failover" / "FL")
ForcedToken = ("Forced" / "FO")
GracefulToken = ("Graceful" / "GR")
H221Token = ("H221")
H223Token = ("H223")
H226Token = ("H226")
HandOffToken = ("HandOff" / "HO")
ImmAckRequiredToken = ("ImmAckRequired" / "IA")
InactiveToken = ("Inactive" / "IN")
IsolateToken = ("Inservice" / "IV")
InterruptByEventToken = ("IntByEvent" / "IBE")
InterruptByNewSignalsDescrToken
InterruptByNewSignalsDescrToken
```

```
RestartToken = ("Restart" / "RS")
RemoteToken = ("Remote" / "R")
ReservedGroupToken = ("ReservedGroup" / "RG")
ReservedValueToken = ("ReservedValue" / "RV")
SendonlyToken = ("SendOnly" / "SO")
SendrecvToken = ("SendReceive" / "SR")
ServiceSToken = ("Services" / "SV")
ServiceStatesToken = ("ServiceStates" / "SI")
ServiceChangeToken = ("ServiceChange" / "SC")
ServiceChangeToken = ("ServiceChange" / "RD")
V18Token
                                                 = ("V22")
 V22Token
V22Token
V22bisToken
                                                 = ("V22b")
V22D1STORCH
V32Token
V32DisToken
V34Token
                                                = ( v222
= ("V32")
= ("V32b")
= ("V34")
 V76Token
                                                 = ("V76")
                                                 = ("V90")
 V90Token
 V91Token
                                                 = ("V91")
 VersionToken
                                                                                                    / "V")
                                                 = ("Version"
```

ANNEX C TAGS FOR MEDIA STREAM PROPERTIES (NORMATIVE)

Parameters for Local descriptors and Remote descriptors are specified as tag-value pairs if binary encoding is used for the protocol. This annex contains the property names (PropertyID), the tags (Property Tag), type of the property (Type) and the values (Value). Values presented in the Value field when the field contains references shall be regarded as "information". The reference contains the normative values. If a value field does not contain a reference then the values in that field can be considered as "normative".

Tags are given as hexadecimal numbers in this annex. When setting the value of a property, a MGC may underspecify the value according to one of the mechanisms specified in section 7.1.1.

Cuervo, et al. Stan

Standards Track

[Page 112]

For type "enumeration" the value is represented by the value in brackets, e.g., Send(0), Receive(1).

When a type is smaller than one octet, the value shall be stored in the low-order bits of an octet string of size 1.

C.1 General Media Attributes

+	+	+	+
PropertyID	Tag	Type	Value
Media 	1001 	Enumeration	Audio(0), Video(1), Data(2)
Transmission mode	1002	Enumeration	Send(0), Receive(1), Send&Receive(2)
Number of Channels	1003	Unsigned Integer	0-255
Sampling rate	1004	Unsigned Integer	0-2^32
Bitrate	1005	Integer	(04294967295) Note - units of 100 bit/s
ACodec	1006	Octet String	Audio Codec Type
Reference: ITU-T Re Non-ITU codecs are organisation under	defined	d with the appi	
Samplepp	1007 	Unsigned Integer	Maximum samples or frames per packet: 0-65535
Silencesupp	1008	BOOLEAN	Silence Suppression: True/false
Encrypttype	1009 	Octet String	Ref.: rec. H.245
Encryptkey	100A 	Octet String	SIZE(065535) Encryption key
Ref.: rec. H.235			

Echocanc	100B 	Enumeration	Echo Canceller: Off(0), G.165(1), G168(2)	
Gain	100C	Unsigned Integer	Gain in db: 0-65535	
Jitterbuff	100D	Unsigned Integer	Jitter buffer size in ms: 0-65535	
PropDelay	100E	Unsigned Integer	Propagation Delay:	
Maximum propagation delay in milliseconds for the bearer connection between two media gateways. The maximum delay will be dependent on the bearer technology.				
RTPpayload	100F	integer	Payload type in RTP	
Profile for Audio and Video Conferences with Minimal Control Ref.: RFC 1890				

C.2 Mux Properties

+	+		+
PropertyID	Tag	Туре	Value
H.221	2001	Octet String	Ref.: rec. H.245, H222LogicalChannelParameters
H223	2002	Octet String	Ref.: rec. H.245, H223LogicalChannelParameters
V76	2003	Octet String	Ref.: rec. H.245, V76LogicalChannelParameters
H2250	2004	Octet String	Ref.: rec. H.245, H2250LogicalChannelParameters

C.3 General bearer properties

PropertyID	+ Tag	+ Type		
Mediatx	'	Enumeration	Media Transport Type:	
TDM Circuit(0),		•		
BIR	3002	4 OCTET	Value depends on transport technology	
NSAP	3003	1-20 OCTETS	See NSAP:	
Reference: ITU X.213 Annex A				

C.4 General ATM properties

PropertyID	+ Property Tag		Value
AESA	4001	20 OCTETS	ATM End System Address
VPVC Reference ITU-T	4002 Recommenda	2 x 16 bit integer ation Q.2931	VPCI/VCI
	Forum UNI R1(1), nrt-	4.0:	Service Category BR3(3), rt-VBR1(4), rt- ABR(9).
BCOB Reference: ITU	•		Broadband Bearer Class
BBTC Reference: ITU	4005 Recommenda	7 bit integer ation Q.2961	Broadband Transfer Capability
ATC	+ 4006 	 Enumeration 	I.371 ATM Traffic Capability
Reference: ITU DBR(0), SBR1(1			 IT(4), ABT/DT(5), ABR(6)

STC	4007	2 bits	Susceptibility to clipping
Reference: ITT 00 Susceptible 01 Not-suscept			
UPCC	4008	2 bits 	User Plane Connection configuration:
Reference: ITU 00 Pt-to-pt, 01 Pt-to-mpt	J Recommen	dation Q.2931	
PCR0	4009	24 bit integer	Peak Cell Rate (For
Reference: IT	J Recommen	1	CLP=0)
SCR0	400A	24 bit integer	Sustainable Cell Rate (For CLP=0)
Reference: ITT	Recommen	dation Q.2961 +	 ++
MBS0	400B	24 bit integer	Maximum Burst Size (For CLP=0)
Reference: IT	J Recommen	dation Q.2961	ˈ +
PCR1	400C	24 bit integer	Peak Cell Rate (For CLP=0+1)
Reference: ITT	Recommen	dation Q.2931 +	 ++
SCR1	400D	24 bit integer	Sustainable Cell Rate (For CLP=0+1)
Reference: IT	J Recommen		ˈ
MBS1	400E	24 bit integer	Maximum Burst Size (For CLP=0+1)
Reference: ITU	J Recommen	dation Q.2961 +	 ++
BEI Reference: ATN	400F	Boolean	Best Effort Indicator
0 do not	include :	BEI in ATM signa ATM signalling	alling
TI Reference: ITU 0 taggir 1 taggir	ng is not		Tagging
+		+	++

		4.0: d is allowed	Frame Discard
A2PCDV Reference: I	4012 TU-T Recomme	24 bit integer endation Q.2965	Acceptable 2-point CDV .2
C2PCDV Reference: I	4013 TU-T Recomme	24 bit integer endation Q.2965	+ Cumulative 2-point CDV
APPCDV Reference: A	4014 IM Forum UNI	24 bit integer	+ Acceptable P-P CDV
CPPCDV Reference: A	4015 IM Forum UNI	24 bit integer [4.0	Cumulative P-P CDV
ACLR Reference: I	4016 TU-T Recomme		Acceptable Cell Loss Ratio .2, ATM Forum UNI 4.0
MEETD Reference: I'	4017 TU-T Recomme	16 bit integer endation Q.2965	Maximum end-to-end transit delay .2, ATM Forum UNI 4.0
CEETD Reference: I'	4018 TU-T Recomme	_	Cumulative end-to-end transit delay .2, ATM Forum UNI 4.0
QosClass Reference: I' Qos C		Integer 0-5 endation Q.2965 Meaning	1 1
0 1 2 3 4 5		~	associated with the ATC in ITU Rec. Q.2961.2

AALType	401A 1 octet	AAL Type	
Reference:	ITU Recommendation Q.2931		
0000000	AAL for voice		ĺ
0000001	AAL type 1		İ
00000010	AAL type 2		İ
00000011	AAL type 3/4		ĺ
00000101	AAL type 5		İ
00010000	user defined AAL		İ
·	+_	+	

C.5 Frame Relay

+	+		++
PropertyID	Tag	Туре	Value
DLCI	5001	Unsigned Integer	Data link connection id
CID	5002	Unsigned Integer	sub-channel id.
SID/Noiselevel	5003	Unsigned Integer	silence insertion descriptor
Primary Payload Type	5004	Unsigned Integer	Primary Payload Type Covers FAX and codecs

C.6 IP

+			++
PropertyID	Tag	Туре	Value
IPv4	6001	32 BITS	Ipv4Address Ipv4Address:
Reference:	IETF RE	rC791	
IPv6	6002	128 BITS	IPv6 Address:
Reference:	IETF RE	rC2460	
Port	6003	Unsigned Integer	0-65535
Porttype	6004 6	enumerated	TCP(0), UDP(1), SCTP(2)

C.7 ATM AAL2

PropertyID	 Tag n	+ Type		Value			
AESA	7001	20 OCTETS AAL2 service address		e endpoint			
as defined in Reference: ITU Recommendation Q.2630.1 ESEA NSEA							
BIR	See C.3	4 OCTETS		Served user reference			
as define	ed in Ref	ference: ITU F	Recommendation	Q.2630.1 SUGR			
ALC	7002	12 OCTETS 		AAL2 link characteristics			
max/ave	erage CPS	ference: ITU B S-SDU bitrate S-SDU size	Recommendation,	Q.2630.1			
SSCS	7003	I.366.2: audio (8 OCTETS) multirate (3 OCTETS) or I.366.1: SAR-assured (14 OCTETS)/ unassured (7 OCTETS)		Service specific convergence sublayer information			
as defined in Reference: Q.2630.1 and used in I.366.1 and I.366.2 I.366.2: audio/multirate I.366.1: SAR-assured/unassured							
SUT	7004	1254 octet	is	Served user transport parameter			
as defined		erence: ITU Re BOOLEAN 	Q.2630.1 Test connection indicator				
as defined in Reference: ITU Recommendation Q.2630.1							
Timer_CU	7006	32 bit intege	er	Timer-CU:			

Milliseconds to hold partially filled cell before sending.							
	<u> </u> 	8 bit integer	Maximum Common Part Sublayer Service Data Unit				
Ref.: re	++ Ref.: rec. Q.2630.1						
CID	7008	8 bits	subchannel id, 0-255				
+							

C.8 ATM AAL1

PropertyID	Property Tag	Type	Value
BIR Ref.: Recomm	See Table C.3 endation Q	29 OCTETS	GIT (Generic Identifier Transport)
AAL1ST Reference: I 00000000 00000001 00000010 00000100 00000101	Null voiceba circuit high-qu	1 OCTET ndation Q.2931 nd signal transport transport ality audio signal ignal transport	
00000001 00000100 00000101	1	it/s it/s it/s it/s it/s it/s it/s it/s	CBR Rate

MULT Reference:	See Table C.9 ITU Recommer	 ndation Q.2931	Multiplier, or n x 64k/8k/300
SCRI Reference: 00000000 00000001	8003 ITU Recommer	1 OCTECT ndation Q.2931	Source Clock Frequency Recovery Method
00000000	Null	1 OCTECT ndation Q.2931	Error Correction Method
!	8005 ITU Recommer of SDT CBR s	16 bit integer ndation I.363.1 service	Structured Data Transfer Blocksize
PFCI Reference:	8006 ITU Recommer	8 bit integer ndation I.363.1	Partially filled cells identifier

C.9 Bearer Capabilities

The table entries referencing ITU-T Recommendation Q.931 refer to the encoding in the bearer capability information element of Q.931, not to the low layer information element.

PropertyID	Property Tag	Type	Value	
TMR	9001	1 OCTET	Transmission Medium Requirement (Q.763)	
Reference: ITU Recommendation Q.763				
Bit 8 7 6 5 4 3 2 1				
00000000 - speech				
00000001 - spare				
00000010 - 64 kbit/s unrestricted				
00000011 - 3.1 kHz audio				

Cuervo, et al. Standards Track

[Page 121]

```
00000100 - reserved for alternate speech (service 2)/64 kbit/s
         unrestricted (service 1)
     00000101 - reserved for alternate 64 kbit/s unrestricted
         (service 1)/speech (service 2)
     00000110 - 64 kbit/s preferred
     00000111 - 2 x 64 kbit/s unrestricted
     00001000 - 384 kbit/s unrestricted
     00001001 - 1536 kbit/s unrestricted
     00001010 - 1920 kbit/s unrestricted
     00001011 through 00001111- spare
     00010000 - 3 x 64 kbit/s unrestricted
     00010001 - 4 x 64 kbit/s unrestricted
     00010010 - 5 \times 64 \text{ kbit/s unrestricted}
     00010011 spare
     00010100 - 7 x 64 kbit/s unrestricted
     00010101 - 8 x 64 kbit/s unrestricted
     00010110 - 9 x 64 kbit/s unrestricted
     00010111 - 10 x 64 kbit/s unrestricted
     00011000 - 11 x 64 kbit/s unrestricted
     00011001 - 12 x 64 kbit/s unrestricted
     00011010 - 13 x 64 kbit/s unrestricted
     00011011 - 14 x 64 kbit/s unrestricted
     00011100 - 15 x 64 kbit/s unrestricted
     00011101 - 16 \times 64 \text{ kbit/s unrestricted}
     00011110 - 17 x 64 kbit/s unrestricted
     00011111 - 18 x 64 kbit/s unrestricted
     00100000 - 19 x 64 kbit/s unrestricted
     00100001 - 20 \times 64 \text{ kbit/s unrestricted}
     00100010 - 21 x 64 kbit/s unrestricted
     00100011 - 22 x 64 kbit/s unrestricted
     00100100 - 23x 64 kbit/s unrestricted
     00100101 - spare
     00100110 - 25 x 64 kbit/s unrestricted
     00100111 - 26 x 64 kbit/s unrestricted
     00101000 - 27 x 64 kbit/s unrestricted
     00101001 - 28 x 64 kbit/s unrestricted
     00101010 - 29 x 64 kbit/s unrestricted
     00101011 through 11111111 Spare
+-----
TMRSR | 9002 | 1 OCTET | Transmission Medium
                       Requirement Subrate
    0 - unspecified
     1 - 8kbit/s
    2 - 16kbit/s
    3 - 32kbit/s
+----+
```

```
Contcheck | 9003 | BOOLEAN | Continuity Check
Reference: ITU Recommendation Q.763
    0 - Not required on this circuit
   1 - Required on this circuit
+-----
 ITC | 9004 | 5 BITS | Information Transfer | Capability
    Reference: ITU Recommendation Q.763
    Bits 5 4 3 2 1
    00000 - Speech
    01000 - Unrestricted digital information
    01001 - Restricted digital information
    10000 - 3.1 kHz audio
    10001 - Unrestricted digital information with
          tones/announcements
    11000 - Video
   All other values are reserved.
+-----
 TransMode | 9005 | 2 BITS | Transfer Mode
   Reference: ITU Recommendation Q.931
    Bit 2 1
    00 - Circuit mode
   10 - Packet mode
 -----
 TransRate | 9006 | 5 BITS | Transfer Rate Reference: ITU Recommendation Q.931
   Bit 5 4 3 2 1
   00000 - This code shall be used for packet mode calls
   10000 - 64 kbit/s
   10001 - 2 x 64 kbit/s
   10011 -384 kbit/s
   10101 -1536 kbit/s
   10111 -1920 kbit/s
  11000 - Multirate (64 kbit/s base rate)
| MULT | 9007 | 7 BITS | Rate Multiplier
  Reference: ITU Recommendation Q.931
  Any value from 2 to n (maximum number of B-channels)
+----+
```

```
9008 | 5 BITS | User Information Layer
USI
                                       1 Protocol
   Reference: ITU Recommendation Q.931
   Bits 5 4 3 2 1
   00001 - CCITT standardized rate adaption V.110 and X.30.
   00010 - Recommendation G.711 u-law
   00011 - Recommendation G.711 A-law
   00100 - Recommendation G.721 32 kbit/s ADPCM and Recommendation
         I.460.
   00101 - Recommendations H.221 and H.242
   00110 - Recommendations H.223 and H.245
   00111 - Non-ITU-T standardized rate adaption.
   01000 - ITU-T standardized rate adaption V.120.
   01001 - CCITT standardized rate adaption X.31 HDLC flag
         stuffing.
   All other values are reserved.
______
syncasync 9009 BOOLEAN Synchronous/Asynchronous
   Reference: ITU Recommendation Q.931
   0 - Synchronous data
   1 - Asynchronous data
negotiation | 900A | BOOLEAN | Negotiation
  Reference: ITU Recommendation Q.931
   0 - In-band negotiation possible
   1 - In-band negotiation not possible
-----
Userrate | 900B | 5 BITS | User Rate Reference: ITU Recommendation Q.931
  Bits 5 4 3 2 1
   00000 - Rate is indicated by E-bits specified in Recommendation
         I.460 or may be negotiated in-band
   00001 - 0.6 kbit/s Recommendations V.6 and X.1
   00010 - 1.2 kbit/s Recommendation V.6
   00011 - 2.4 kbit/s Recommendations V.6 and X.1
   00100 - 3.6 kbit/s Recommendation V.6
   00101 - 4.8 kbit/s Recommendations V.6 and X.1
   00110 - 7.2 kbit/s Recommendation V.6
   00111 - 8 kbit/s Recommendation I.460
   01000 - 9.6 kbit/s Recommendations V.6 and X.1
   01001 - 14.4 kbit/s Recommendation V.6
   01010 - 16 kbit/s Recommendation I.460
   01011 - 19.2 kbit/s Recommendation V.6
   01100 - 32 kbit/s Recommendation I.460
   01101 - 38.4 kbit/s Recommendation V.110
```

01110 - 48 kbit/s Recommendations V.6 and X.1 01111 - 56 kbit/s Recommendation V.6 10010 - 57.6 kbit/s Recommendation V.14 extended 10011 - 28.8 kbit/s Recommendation V.110 10100 - 24 kbit/s Recommendation V.110 10101 - 0.1345 kbit/s Recommendation X.1 10110 - 0.100 kbit/s Recommendation X.1 10111 - 0.075/1.2 kbit/s Recommendations V.6 and X.1 11000 - 1.2/0.075 kbit/s Recommendations V.6 and X.1 11001 - 0.050 kbit/s Recommendations V.6 and X.1 11010 - 0.075 kbit/s Recommendations V.6 and X.1 11011 - 0.110 kbit/s Recommendations V.6 and X.1 11101 - 0.200 kbit/s Recommendations V.6 and X.1 11110 - 0.300 kbit/s Recommendations V.6 and X.1 11111 - 12 kbit/s Recommendations V.6 and X.1 11111 - 12 kbit/s Recommendation V.6 All other values are reserved.					
Bit 2 1 00 - Not used 01 - 8 kbit/ 10 - 16 kbit	Reference: ITU Recommendation Q.931				
0 - Not requi	ired to se	BOOLEAN ndation Q.931 nd data with network in	Network Independent Clock (NIC) on transmission rk independent clock ndependent clock		
nicrx 900E BOOLEAN Network independent clock (NIC) on reception Reference: ITU Recommendation Q.931 0 - Cannot accept data with network independent clock (i.e. sender does not support this optional procedure) 1 - Can accept data with network independent clock (i.e. sender does support this optional procedure)					
flowconttx 900F BOOLEAN Flow Control on transmission (Tx) Reference: ITU Recommendation Q.931 0 - Not required to send data with flow control mechanism 1 - Required to send data with flow control mechanism					

flowcontrx	9010 	BOOLEAN	Flow control on reception (Rx)		
Reference: ITU Recommendation Q.931 0 - Cannot accept data with flow control mechanism (i.e. sender does not support this optional procedure) 1 - Can accept data with flow control mechanism (i.e. sender does support this optional procedure)					
•	 Recomment Discount Particol Partic	BOOLEAN ndation Q.931 er not included er included	Rate adaption header/no header		
multiframe	9012 	BOOLEAN	Multiple frame establishment support in data link		
0 - Multiple allowed.	frame esta	ndation Q.931 ablishment not suppablishment supporte	ported. Only UI frames - ed		
0 Bit transpa	TU Recommen arent mode	BOOLEAN ndation Q.931 of operation ode of operation	Mode of operation 		
llidnegot Reference: I' 0 Default, Li 1 Full proto	LI = 256 or		Logical link identifier negotiation 		
assign 9015 BOOLEAN Assignor/assignee Reference: ITU Recommendation Q.931 0 Message originator is "Default assignee" 1 Message originator is "Assignor only"					
0- Negotiation temporary significant	on is done gnalling co	BOOLEAN BOOLEAN mdation Q.931 with USER INFORMAT onnection in-band using log:	_		

```
stopbits | 9017 | 2 BITS | Number of stop bits Reference: ITU Recommendation Q.931
  Bits 2 1
  00 - Not used
  01 - 1 bit
  10 - 1.5 bits
  11 - 2 bits
databits | 9018 | 2 BIT | Number of data bits excluding parity Bit
                                     | if present
  Reference: ITU Recommendation Q.931
  Bit 2 1
  00 - Not used
  01 - 5 bits
  10 - 7 bits
  11 - 8 bits
-----
parity | 9019 | 3 BIT | Parity information
 Reference: ITU Recommendation Q.931
  Bit 3 2 1
  000 - Odd
  010 - Even
  011 - None
  100 - Forced to 0
  101 - Forced to 1
  All other values are reserved.
 -----+----
duplexmode | 901A | BOOLEAN | Mode duplex
Reference: ITU Recommendation Q.931
  0 - Half duplex
  1 - Full duplex
-----
modem | 901B | 6 BIT | Modem Type
  Reference: ITU Recommendation Q.931
  Bits 6 5 4 3 2 1
  00000 through 000101 National Use
  010001 - Recommendation V.21
  010010 - Recommendation V.22
  010011 - Recommendation V.22 bis
  010100 - Recommendation V.23
  010101 - Recommendation V.26
  011001 - Recommendation V.26 bis
  010111 - Recommendation V.26 ter
   011000 - Recommendation V.27
  011001 - Recommendation V.27 bis
  011010 - Recommendation V.27 ter
   011011 - Recommendation V.29
```

	011101 - Recommendation V.32 011110 - Recommendation V.34 100000 through 101111 National Use 110000 through 111111 User Specified				
		l mmendation	Q.921/I.441 [3]	User information layer 2 protocol	
		logical lir	X.25 [5], link lay nk control (ISO/IEC		
İ	layer3prot	901D	 5 BIT 	User information layer	
	Reference: ITU Recommendation Q.931 Bit 5 4 3 2 1 00010 - Recommendation Q.931/I.451 00110 - Recommendation X.25, packet layer 01011 - ISO/IEC TR 9577 (Protocol identification in the network layer) All other values are reserved.				
	addlayer3prot	901E	OCTET	Additional User Information layer 3 protocol	
			rotocol (RFC 791) pint Protocol (RFC		
	DialledN	901F	30 OCTETS	Dialled Number	
ļ	DiallingN	9020	30 OCTETS	Dialling Number	
Ï	ECHOCI	9021	Enumeration	Echo Control Information	
	echo canceler off (0), incoming echo canceler on (1), outgoing echo canceler on (2), incoming and outgoing echo canceler on (3)				
İ	NCI	9022	1 OCTET	Nature of Connection Indicators	
	Reference: ITU Recommendation Q.763 Bits 8 7 6 5 4 3 2 1				
	Bits 2 1 Satellite Indicator 0 0 no satellite circuit in the connection				

- 0 1 one satellite circuit in the connection
- 1 0 two satellite circuits in the connection
- 1 1 spare

Bits 4 3 Continuity check indicator

- 0 0 continuity check not required
- 0 1 continuity check required on this circuit
- 1 0 continuity check performed on a previous circuit
- 1 1 spare

Bits 5 Echo control device indicator

- O outgoing echo control device not included
- 1 outgoing echo control device included

Bits 8 7 6 Spare

C.10 AAL5 Properties

PropertyID	Property Tag	Туре	Value
FMSDU	A001	32 bit integer	Forward Maximum CPCS- SDU Size:
	-SDU size s		ion from the calling
BMSDU 	A002 	32 bit integer	Backwards Maximum CPCS-SDU Size
Reference: ITU Recommendation Q.2931 Maximum CPCS-SDU size sent in the direction from the called user to the calling user.			
SSCS 	See	See table C.7	See table C.7
Additional va			'

C.11 SDP Equivalents

PropertyID	Property Tag	Туре	Value
SDP_V	B001	STRING	Protocol Version
SDP_0	B002	STRING	Owner/creator and session ID
SDP_S	В003	STRING	Sesson name
SDP_I	В004	STRING	Session identifier
SDP_U	В005	STRING	URI of descriptor
SDC_E	В006	STRING	email address
SDP_P	В007	STRING	phone number
SDP_C	В008	STRING	Connection information
SDP_B	в009	STRING	Bandwidth Information
SDP_Z	B00A	STRING	time zone adjustment
SDP_K	воов	STRING	Encryption Key
SDP_A	B00C	STRING	Zero or more session
SDP_T	B00D	STRING	Active Session Time
SDP_R	B00E	STRING	Zero or more repeat
Reference in all cases: IETF RFC2327, "Session Description Protocol"			

Cuervo, et al. Standards Track [Page 130]

C.12 H.245

PropertyID	 Property Tag	Туре	Value
OLC	C001	octet string	The value of H.245 OpenLogicalChannel structure.
OLCack	C002	octet string	The value of H.245 OpenLogicalChannelAck structure.
OLCcnf	C003	octet string	The value of H.245 OpenLogicalChannelConfirm
OLCrej	C004 	octet string	The value of H.245 OpenLogicalChannelReject structure.
CLC	C005 	octet string	The value of H.245 CloseLogicalChannel structure.
CLCack	C006 	octet string	The value of H.245 CloseLogicalChannelAck structure.
Reference in		ITU-T Recomme	+ ndation H.245 +

ANNEX D TRANSPORT OVER IP (NORMATIVE)

D.1 Transport over IP/UDP using Application Level Framing

Protocol messages defined in this document may be transmitted over UDP. When no port is provided by the peer (see section 7.2.8), commands should be sent to the default port number, 2944 for textencoded operation or 2945 for binary-encoded operation. Responses must be sent to the address and port from which the corresponding commands were sent.

Implementors using IP/UDP with ALF should be aware of the restrictions of the MTU on the maximum message size.

Cuervo, et al.

Standards Track

[Page 131]

D.1.1 Providing At-Most-Once Functionality

Messages, being carried over UDP, may be subject to losses. In the absence of a timely response, commands are repeated. Most commands are not idempotent. The state of the MG would become unpredictable if, for example, Add commands were executed several times. The transmission procedures shall thus provide an "At- Most-Once" functionality.

Peer protocol entities are expected to keep in memory a list of the responses that they sent to recent transactions and a list of the transactions that are currently outstanding. The transaction identifier of each incoming message is compared to the transaction identifiers of the recent responses sent to the same MId. If a match is found, the entity does not execute the transaction, but simply repeats the response. If no match is found, the message will be compared to the list of currently outstanding transactions. If a match is found in that list, indicating a duplicate transaction, the entity does not execute the transaction (see section D.1.4 for procedures on sending TransactionPending).

The procedure uses a long timer value, noted LONG-TIMER in the following. The timer should be set larger than the maximum duration of a transaction, which should take into account the maximum number of repetitions, the maximum value of the repetition timer and the maximum propagation delay of a packet in the network. A suggested value is 30 seconds.

The copy of the responses may be destroyed either LONG-TIMER seconds after the response is issued, or when the entity receives a confirmation that the response has been received, through the "Response Acknowledgement parameter". For transactions that are acknowledged through this parameter, the entity shall keep a copy of the transaction-id for LONG-TIMER seconds after the response is issued, in order to detect and ignore duplicate copies of the transaction request that could be produced by the network.

D.1.2 Transaction identifiers and three-way handshake

D.1.2.1 Transaction identifiers

Transaction identifiers are 32 bit integer numbers. A Media Gateway Controller may decide to use a specific number space for each of the MGs that they manage, or to use the same number space for all MGs that belong to some arbitrary group. MGCs may decide to share the load of managing a large MG between several independent processes. These processes will share the same transaction number space. There are multiple possible implementations of this sharing, such as

Cuervo, et al. Standards Track [Page 132]

having a centralized allocation of transaction identifiers, or preallocating non-overlapping ranges of identifiers to different processes. The implementations shall guarantee that unique transaction identifiers are allocated to all transactions that originate from a logical MGC (identical mId). MGs can simply detect duplicate transactions by looking at the transaction identifier and mId only.

D.1.2.2 Three-way handshake

The TransactionResponse Acknowledgement parameter can be found in any message. It carries a set of "confirmed transaction-id ranges". Entities may choose to delete the copies of the responses to transactions whose id is included in "confirmed transaction-id ranges" received in the transaction response messages. They should silently discard further commands when the transaction-id falls within these ranges.

The "confirmed transaction-id ranges" values shall not be used if more than LONG-TIMER seconds have elapsed since the MG issued its last response to that MGC, or when a MG resumes operation. In this situation, transactions should be accepted and processed, without any test on the transaction-id.

Messages that carry the "Transaction Response Acknowledgement" parameter may be transmitted in any order. The entity shall retain the "confirmed transaction-id ranges" received for LONG-TIMER seconds.

In the binary encoding, if only the firstAck is present in a response acknowledgement (see Annex A.2), only one transaction is acknowledged. If both firstAck and lastAck are present, then the range of transactions from firstAck to lastAck is acknowledged. In the text encoding, a horizontal dash is used to indicate a range of transactions being acknowledged (see Annex B.2).

D.1.3 Computing retransmission timers

It is the responsibility of the requesting entity to provide suitable time outs for all outstanding transactions, and to retry transactions when time outs have been exceeded. Furthermore, when repeated transactions fail to be acknowledged, it is the responsibility of the requesting entity to seek redundant services and/or clear existing or pending connections. Implementations SHALL ensure that the algorithm used to calculate retransmission timing performs an exponentially increasing backoff of the retransmission timeout for each retransmission or repetition after the first one.

The specification purposely avoids specifying any value for the retransmission timers. These values are typically network dependent. The retransmission timers should normally estimate the timer value by measuring the time spent between the sending of a command and the return of a response.

Note - One possibility is to use the algorithm implemented in TCP-IP, which uses two variables:

- * The average acknowledgement delay, AAD, estimated through an exponentially smoothed average of the observed delays.
- * The average deviation, ADEV, estimated through an exponentially smoothed average of the absolute value of the difference between the observed delay and the current average. The retransmission timer, in TCP, is set to the sum of the average delay plus N times the average deviation. The maximum value of the timer should however be bounded for the protocol defined in this document, in order to guarantee that no repeated packet would be received by the gateways after LONG-TIMER seconds. A suggested maximum value is 4 seconds.

After any retransmission, the entity SHOULD do the following:

- * It should double the estimated value of the average delay, AAD
- * It should compute a random value, uniformly distributed between 0.5 AAD and AAD
- * It should set the retransmission timer to the sum of that random value and N times the average deviation.

This procedure has two effects. Because it includes an exponentially increasing component, it will automatically slow down the stream of messages in case of congestion. Because it includes a random component, it will break the potential synchronization between notifications triggered by the same external event.

D.1.4 Provisional responses

Executing some transactions may require a long time. Long execution times may interact with the timer based retransmission procedure. This may result either in an inordinate number of retransmissions, or in timer values that become too long to be efficient. Entities that can predict that a transaction will require a long execution time may send a provisional response, "Transaction Pending". They SHOULD send this response if they receive a repetition of a transaction that is still being executed.

Cuervo, et al.

Standards Track

[Page 134]

Entities that receive a Transaction Pending shall switch to a different repetition timer for repeating requests. The root termination has a property (ProvisionalResponseTimerValue), which can be set to the requested maximum number of milliseconds between receipt of a command and transmission of the TransactionPending response. Upon receipt of a final response following receipt of provisional responses, an immediate confirmation shall be sent, and normal repetition timers shall be used thereafter. An entity that sends a provisional response, SHALL include the immAckRequired field in the ensuing final response, indicating that an immediate confirmation is expected. Receipt of a Transaction Pending after receipt of a reply shall be ignored.

D.1.5 Repeating Requests, Responses and Acknowledgements

The protocol is organized as a set of transactions, each of which is composed request and a response, commonly referred to as an acknowledgement. The protocol messages, being carried over UDP, may be subject to losses. In the absence of a timely response, transactions are repeated. Entities are expected to keep in memory a list of the responses that they sent to recent transactions, i.e. a list of all the responses they sent over the last LONG-TIMER seconds, and a list of the transactions that are currently being executed.

The repetition mechanism is used to guard against three types of possible errors:

- * transmission errors, when for example a packet is lost due to noise on a line or congestion in a queue;
- * component failure, when for example an interface to a entity becomes unavailable;
- * entity failure, when for example an entire entity become unavailable.

The entities should be able to derive from the past history an estimate of the packet loss rate due to transmission errors. In a properly configured system, this loss rate should be kept very low, typically less than 1%. If a Media Gateway Controller or a Media Gateway has to repeat a message more than a few times, it is very legitimate to assume that something else than a transmission error is occurring. For example, given a loss rate of 1%, the probability that five consecutive transmission attempts fail is 1 in 100 billion, an event that should occur less than once every 10 days for a Media Gateway Controller that processes 1 000 transactions per second. (Indeed, the number of repetition that is considered excessive should be a function of the prevailing packet loss rate.)

Cuervo, et al. Standards Track [Page 135]

We should note that the "suspicion threshold", which we will call "Max1", is normally lower than the "disconnection threshold", which should be set to a larger value.

A classic retransmission algorithm would simply count the number of successive repetitions, and conclude that the association is broken after retransmitting the packet an excessive number of times (typically between 7 and 11 times.) In order to account for the possibility of an undetected or in-progress "failover", we modify the classic algorithm so that if the Media Gateway receives a valid ServiceChange message announcing a failover, it will start transmitting outstanding commands to that new MGC. Responses to commands are still transmitted to the source address of the command.

In order to automatically adapt to network load, this document specifies exponentially increasing timers. If the initial timer is set to 200 milliseconds, the loss of a fifth retransmission will be detected after about 6 seconds. This is probably an acceptable waiting delay to detect a failover. The repetitions should continue after that delay not only in order to perhaps overcome a transient connectivity problem, but also in order to allow some more time for the execution of a failover - waiting a total delay of 30 seconds is probably acceptable.

It is, however, important that the maximum delay of retransmissions be bounded. Prior to any retransmission, it is checked that the time elapsed since the sending of the initial datagram is no greater than T-MAX. If more than T-MAX time has elapsed, the MG concludes that the MGC has failed, and it begins its recovery process. The MG shall use a ServiceChange with ServiceChangeMethod set to Disconnected so that the new MGC will be aware that the MG lost one or more transactions. The value T-MAX is related to the LONG-TIMER value: the LONG-TIMER value is obtained by adding to T-MAX the maximum propagation delay in the network.

D.2 Using TCP

Protocol messages as defined in this document may be transmitted over TCP. When no port is specified by the other side (see section 7.2.8), the commands should be sent to the default port. The defined protocol has messages as the unit of transfer, while TCP is a stream-oriented protocol. TPKT, according to RFC1006 SHALL be used to delineate messages within the TCP stream.

In a transaction-oriented protocol, there are still ways for transaction requests or responses to be lost. As such, it is recommended that entities using TCP transport implement application

Cuervo, et al. Standards Track

[Page 136]

level timers for each request and each response, similar to those specified for application level framing over UDP.

D.2.1 Providing the At-Most-Once functionality

Messages, being carried over TCP, are not subject to transport losses, but loss of a transaction request or its reply may nonetheless be noted in real implementations. In the absence of a timely response, commands are repeated. Most commands are not idempotent. The state of the MG would become unpredictable if, for example, Add commands were executed several times.

To guard against such losses, it is recommended that entities follow the procedures in section ${\tt D.1.1}$

D.2.2 Transaction identifiers and three way handshake

For the same reasons, it is possible that transaction replies may be lost even with a reliable delivery protocol such as TCP. It is recommended that entities follow the procedures in section D.1.2.2.

D.2.3 Computing retransmission timers

With reliable delivery, the incidence of loss of a transaction request or reply is expected to be very low. Therefore, only simple timer mechanisms are required. Exponential back-off algorithms should not be necessary, although they could be employed where, as in an MGC, the code to do so is already required, since MGCs must implement ALF/UDP as well as TCP.

D.2.4 Provisional responses

As with UDP, executing some transactions may require a long time. Entities that can predict that a transaction will require a long execution time may send a provisional response, "Transaction Pending". They should send this response if they receive a repetition of a transaction that is still being executed.

Entities that receive a Transaction Pending shall switch to a longer repetition timer for that transaction.

Entities shall retain Transactions and replies until they are confirmed. The basic procedure of section D.1.4 should be followed, but simple timer values should be sufficient. There is no need to send an immediate confirmation upon receipt of a final response.

D.2.5 Ordering of commands

TCP provides ordered delivery of transactions. No special procedures are required. It should be noted that ALF/UDP allows sending entity to modify its behavior under congestion, and in particular, could reorder transactions when congestion is encountered. TCP could not achieve the same results.

ANNEX E BASIC PACKAGES (NORMATIVE)

This Annex contains definitions of some packages for use with the Megaco protocol.

E.1 Generic

PackageID: g (0x0001)

Version: 1
Extends: None

Description: Generic package for commonly encountered items.

E.1.1 Properties

None

E.1.2 Events

Cause

EventID: cause (0x0001)

Generic error event

ObservedEvents Descriptor Parameters:

General Cause

ParameterID: Generalcause (0x0001)

Description: This parameter groups the failures into six

groups, which the MGC may act upon.

Possible values: Enumerated,

"NR" Normal Release (0x0001)

"UR" Unavailable Resources (0x0002)

"FT" Failure, Temporary (0x0003)

"FP" Failure, Permanent (0x0004)

"IW" Interworking Error (0x0005)

"UN" Unsupported (0x0006)

Failure Cause

ParameterID: Failurecause (0x0002)

Description: The Release Cause is the value generated by the Released equipment, i.e. a released network connection. The concerned value is defined in the appropriate bearer control protocol.

Possible Values: OCTET STRING

Signal Completion

EventID: sc (0x0002)

Indicates termination of one or more signals for which the notifyCompletion parameter was set to "ON". For further procedural description, see sections 7.1.11, 7.1.17, and 7.2.7.

ObservedEvents Descriptor parameters:

Signal Identity

ParameterID: SigID (0x0001)

This parameter identifies the signals which have terminated.

Type: list

Possible values: a list of signals and/or sequential signal lists which have terminated. A signal outside of a sequential signal list shall be identified using the pkgdName syntax without wildcarding. An individual signal inside of a sequential signal list shall be identified using the sequential signal list syntax with the correct signal list identifier, enclosing the name of the specific signal which terminated in pkgdName syntax.

Termination Method

ParameterID: Meth (0x0002)

Indicates the means by which the signal terminated.

Type: enumeration

Possible values:

"TO" (0x0001) Duration expired "EV" (0x0002) Interrupted by event

"SD" (0x0003) Halted by new Signals Descriptor

"NC" (0x0004) Not completed, other cause

E.1.3 Signals

None

E.1.4 Statistics

None

E.2 Base Root Package

Base Root Package

PackageID: root (0x0002)

Version: 1 Extends: None

Description: This package defines Gateway wide properties.

E.2.1 Properties

MaxNrOfContexts

PropertyID: maxNumberOfContexts (0x0001)

The value of this property gives the maximum number of contexts that can exist at any time. The NULL context is not included in this number.

Type: Double

Possible values: 1 and up

Defined in: TerminationState

Cuervo, et al. Standards Track [Page 140]

MaxTerminationsPerContext

PropertyID: maxTerminationsPerContext (0x0002)

The maximum number of allowed terminations in a context, see section

6.1

Type: Integer

Possible Values: any integer

Defined In: TerminationState

normalMGExecutionTime

PropertyId: normalMGExecutionTime (0x0003)

Settable by the MGC to indicate the interval within which the MGC expects a response to any transaction from the MG (exclusive of $\,$

network delay)

Type: Integer

Possible Values: any integer, represents milliseconds

Defined in: TerminationState

normalMGCExecutionTime

PropertyId: normalMGCExecutionTime (0x0004)

Settable by the MGC to indicate the interval within which the MG should expects a response to any transaction from the MGC (exclusive

of network delay)

Type: Integer

Possible Values: any integer, represents milliseconds

Defined in: TerminationState

ProvisionalResponseTimerValue

PropertyId: ProvisionalResponseTimerValue (0x0005)

Cuervo, et al.

Standards Track

[Page 141]

Indicates the time within which to expect a Pending Response if a Transaction cannot be completed. Initially set to normalMGExecutionTime or normalMGCExecutionTime as appropriate, plus network delay, but may be lowered.

Type: Integer

Possible Values: any integer, represents milliseconds

Defined in: TerminationState

E.2.2 Events

None

E.2.3 Signals

None

E.2.4 Statistics

None

E.2.5 Procedures

None

E.3 Tone Generator Package

PackageID: tonegen (0x0003)

Version: 1 Extends: None

Description:

This package defines signals to generate audio tones. This package does not specify parameter values. It is intended to be extendable. Generally, tones are defined as an individual signal with a parameter, ind, representing "interdigit" time delay, and a tone id to be used with playtones. A tone id should be kept consistent with any tone generation for the same tone. MGs are expected to be provisioned with the characteristics of appropriate tones for the country in which the MG is located.

E.3.1 Properties

None

Cuervo, et al. Standards Track

[Page 142]

E.3.2 Events

None

E.3.3 Signals

Play tone

SignalID: pt (0x0001)

Plays audio tone over an audio channel

Signal Type: Brief

Duration: Provisioned

Additional Parameters:

Tone id list

ParameterID: tl (0x0001)

Type: list of tone ids.

List of tones to be played in sequence. The list SHALL contain

one or more tone ids.

Inter signal duration

ParameterID: ind (0x0002)

Type: integer.

Timeout between two consecutive tones in milliseconds

No tone ids are specified in this package. Packages that extend this package can add possible values for tone id as well as adding individual tone signals.

E.3.4 Statistics

None

E.3.5 Procedures

None

Cuervo, et al. Standards Track

[Page 143]

E.4 Tone Detection Package

PackageID: tonedet (0x0004)

Version: 1 Extends: None

This Package defines events for audio tone detection. Tones are selected by name (tone id). MGs are expected to be provisioned with the characteristics of appropriate tones for the country in which the MG is located.

This package does not specify parameter values. It is intended to be extendable.

E.4.1 Properties

None

E.4.2 Events

Start tone detected ------EventID: std, 0x0001

Detects the start of a tone. The characteristics of positive tone detection is implementation dependent.

EventsDescriptor parameters:

Tone id list

ParameterID: tl (0x0001)

Type: list of tone ids

Possible values: The only tone id defined in this package is "wild card" which is "*" in text encoding and 0x0000 in binary. Extensions to this package would add possible values for tone id. If tl is "wild card", any tone id is detected.

ObservedEventsDescriptor parameters:

Tone id

ParameterID: tid (0x0003)

Type: Enumeration

Cuervo, et al.

Standards Track

[Page 144]

Possible values: "wildcard" as defined above is the only value defined in this package. Extensions to this package would add additional possible values for tone id.

End tone detected

EventID: etd, 0x0002

Detects the end of a tone.

EventDescriptor parameters:

Tone id list

ParameterID: tl (0x0001)

Type: enumeration or list of enumerated types

Possible values: No possible values are specified in this package. Extensions to this package would add possible values for tone id.

ObservedEventsDescriptor parameters:

Tone id

ParameterID: tid (0x0003)

Type: Enumeration

Possible values: "wildcard" as defined above is the only value defined in this package. Extensions to this package would add possible values for tone id

Duration

ParameterId: dur (0x0002)

Type: integer, in milliseconds

This parameter contains the duration of the tone from first detection until it stopped.

Detects that a tone has been playing for at least a certain amount of time

EventDescriptor parameters:

Tone id list

ParameterID: tl (0x0001)

Type: enumeration or list

Possible values: "wildcard" as defined above is the only value defined in this package. Extensions to this package would add possible values for tone id

Duration:

ParameterID: dur (0x0002)

Type: integer, duration to test against

Possible values: any legal integer, expressed in milliseconds.

ObservedEventsDescriptor parameters:

Tone id

ParameterID: tid (0x0003)

Possible values: No possible values are specified in this package. Extensions to this package would add possible values for tone id.

E.4.3 Signals

None

E.4.4 Statistics

None

E.4.5 Procedures

None

Cuervo, et al.

Standards Track

[Page 146]

E.5 Basic DTMF Generator Package

PackageID: dg (0x0005)

Version: 1

Extends: tonegen version 1

This package defines the basic DTMF tones as signals and extends the allowed values of parameter tl of playtone in tonegen.

E.5.1 Properties

None

E.5.2 Events

None

E.5.3 Signals

dtmf character 0
----SignalID: d0 (0x0010)

Generate DTMF 0 tone. The physical characteristic of DTMF 0 is defined in the gateway.

Signal Type: Brief

Duration: Provisioned

Additional Parameters:

None

Additional Values:

d0 (0x0010) is defined as a toneid for playtone.

The other dtmf characters are specified in exactly the same way. A table with all signal names and signal IDs is included. Note that each dtmf character is defined as both a signal and a toneid, thus extending the basic tone generation package. Also note that dtmf SignalIds are different from the names used in a digit map.

Cuervo, et al.

Standards Track

[Page 147]

Signal Name	Signal ID/tone id
dtmf character 0 dtmf character 1 dtmf character 2 dtmf character 3 dtmf character 4 dtmf character 5 dtmf character 6 dtmf character 7 dtmf character 8 dtmf character 9 dtmf character * dtmf character # dtmf character A dtmf character B dtmf character B dtmf character C	d0 (0x0010) d1 (0x0011) d2 (0x0012) d3 (0x0013) d4 (0x0014) d5 (0x0015) d6 (0x0016) d7 (0x0017) d8 (0x0018) d9 (0x0019) ds (0x0020) do (0x0021) da (0x001a) db (0x001b) dc (0x001c) dd (0x001d)

E.5.4 Statistics

None

E.5.5 Procedures

None

E.6 DTMF detection Package

PackageID: dd (0x0006)

Version: 1

Extends: tonedet version 1

This package defines the basic DTMF tones detection. This Package extends the possible values of tone id in the "start tone detected" "end tone detected" and "long tone detected" events.

Additional tone id values are all tone ids described in package dg (basic DTMF generator package).

The following table maps DTMF events to digit map symbols as described in section 7.1.14.

Cuervo, et al.

Standards Track

[Page 148]

+ DTMF	 Event Symbol					
+ d0	++ "0"					
d0	0 "1"					
d1	_ !					
	"2"					
d3	"3"					
d4	"4"					
d5	"5"					
d6	"6"					
d7	"7"					
d8	"8"					
d9	"9"					
da	"A" or "a"					
db	"B" or "b"					
dc	"C" or "c"					
dd	"D" or "d"					
ds	"E" or "e"					
do	"F" or "f"					
+	++					

E.6.1 Properties

None

E.6.2 Events

DTMF digits

EventIds are defined with the same names as the SignalIds defined in the table found in section E.5.3.

DigitMap Completion Event
----EventID: ce, 0x0001

Generated when a digit map completes as described in section 7.1.14.

EventsDescriptor parameters: digit map processing is activated only if a digit map parameter is present, specifying a digit map by name or by value. Other parameters such as a KeepActive flag or embedded Events or Signals Descriptors may be present.

Cuervo, et al.

Standards Track

[Page 149]

ObservedEventsDescriptor parameters:

DigitString

ParameterID: ds (0x0001)

Type: string of digit map symbols (possibly empty) returned as a quotedString.

Possible values: a sequence of the characters "0" through "9", "A" through "F", and the long duration modifier "Z".

Description: the portion of the current dial string as described in section 7.1.14 which matched part or all of an alternative event sequence specified in the digit map.

Termination Method

ParameterID: Meth (0x0003)

Type: enumeration

Possible values:

"UM" (0x0001) Unambiguous match "PM" (0x0002) Partial match, completion by timer

expiry or unmatched event

"FM" (0x0003) Full match, completion by timer expiry

or unmatched event

Description: indicates the reason for generation of the event. See the procedures in section 7.1.14.

E.6.3 Signals

None

E.6.4 Statistics

None

E.6.5 Procedures

None

Cuervo, et al.

Standards Track

[Page 150]

E.7 Call Progress Tones Generator Package

PackageID: cg, 0x0007

Version: 1

Extends: tonegen version 1

This package defines the basic call progress tones as signals and extends the allowed values of the tl parameter of playtone in tonegen

•

E.7.1 Properties

None

E.7.2 Events

None

E.7.3 Signals

Dial Tone

SignaID: dt (0x0030)

Generate dial tone. The physical characteristic of dial tone is available in the gateway.

Signal Type: Timeout

Duration: Provisioned

Additional Parameters:

None

Additional Values

dt (0x0030) is defined as a tone id for playtone The other tones of this package are defined in exactly the same way. A table with all signal names and signal IDs is included. Note that each tone is defined as both a signal and a toneid, thus extending the basic tone generation package.

Signal Name	Signal ID/tone id
Dial Tone Ringing Tone Busy Tone Congestion Tone Special Information Tone Warning Tone Payphone Recognition Tone Call Waiting Tone Caller Waiting Tone	dt (0x0030) rt (0x0031) bt (0x0032) ct (0x0033) sit(0x0034) wt (0x0035) pt (0x0036) cw (0x0037) cr (0x0038)

E.7.4 Statistics

None

E.7.5 Procedures

NOTE - The required set of tone ids corresponds to those defined in Recommendation E.180/Q.35 [ITU-T Recommendation E.180/Q.35 (1998)]. See E.180 for definition of the meanings of these tones.

E.8 Call Progress Tones Detection Package

PackageID: cd (0x0008)

Version: 1

Extends: tonedet version 1

This package defines the basic call progress detection tones. This Package extends the possible values of tone id in the "start tone detected", "end tone detected" and "long tone detected" events.

Additional values

tone id values are defined for start tone detected, end tone detected and long tone detected with the same values as those in package cg (call progress tones generation package).

The required set of tone ids corresponds to Recommendation E.180/Q.35 [ITU-T Recommendation E.180/Q.35 (1998)]. See Recommendation E.180/Q.35 for definition of the meanings of these tones.

E.8.1 Properties

none

Cuervo, et al. Standards Track

[Page 152]

E.8.2 Events

Events are defined as in the call progress tones generator package (cg) for the tones listed in the table of section E.7.3

E.8.3 Signals

none

E.8.4 Statistics

none

E.8.5 Procedures

none

E.9 Analog Line Supervision Package

PackageID: al, 0x0009

Version: 1 Extends: None

This package defines events and signals for an analog line.

E.9.1 Properties

None

E.9.2 Events

onhook

EventID: on (0x0004)

Detects handset going on hook. Whenever an events descriptor is activated that requests monitoring for an on-hook event and the line is already on-hook, then the MG shall behave according to the setting of the "strict" parameter.

EventDescriptor parameters

Strict Transition

ParameterID: strict (0x0001)

Type: enumeration

Cuervo, et al.

Standards Track

[Page 153]

Possible values: "exact" (0x00), "state" (0x01), "failWrong" (0x02)

"exact" means that only an actual hook state transition to onhook is to be recognized;

"state" means that the event is to be recognized either if the hook state transition is detected or if the hook state is already on-hook;

"failWrong" means that if the hook state is already on-hook, the command fails and an error is reported.

ObservedEventsDescriptor parameters

Initial State

ParameterID: init (0x0002)

Type: Boolean

Possible values:

True means that the event was reported because the line was already on-hook when the events descriptor containing this event was activated;

False means that the event represents an actual state transition to on-hook.

offhook

EventID: of (0x0005)

Detects handset going off hook. Whenever an events descriptor is activated that requests monitoring for an off-hook event and the line is already off-hook, then the MG shall behave according to the setting of the "strict" parameter.

EventDescriptor parameters

Strict Transition

ParameterID: strict (0x0001)

Type: enumeration

Cuervo, et al.

Standards Track

[Page 154]

Possible values: "exact" (0x00), "state" (0x01), "failWrong" (0x02)

"exact" means that only an actual hook state transition to off-hook is to be recognized;

"state" means that the event is to be recognized either if the hook state transition is detected or if the hook state is already off-hook;

"failWrong" means that if the hook state is already off-hook, the command fails and an error is reported.

ObservedEventsDescriptor parameters

Initial State

ParameterID: init (0x0002)

Type: Boolean

Possible values:

True means that the event was reported because the line was already off-hook when the events descriptor containing this event was activated;

False means that the event represents an actual state transition to off-hook.

flashhook

EventID: fl, 0x0006

Detects handset flash. A flash occurs when an onhook is followed by an offhook between a minimum and maximum duration.

EventDescriptor parameters

Minimum duration

ParameterID: mindur (0x0004)

Type: integer in milliseconds

Default value is provisioned

Cuervo, et al. Standards Track

[Page 155]

Maximum duration

ParameterID: maxdur (0x0005)

Type: integer in milliseconds

Default value is provisioned

ObservedEventsDescriptor parameters

None

E.9.3 Signals

ring

SignalID: ri, 0x0002

Applies ringing on the line

Signal Type: TimeOut

Duration: Provisioned

Additional Parameters:

Cadence

ParameterID: cad (0x0006)

Type: list of integers representing durations of alternating on and off segments, constituting a complete ringing cycle starting with an on. Units in milliseconds.

Default is fixed or provisioned. Restricted function MGs may ignore cadence values they are incapable of generating.

Frequency

ParameterID: freq (0x0007)

Type: integer in Hz

Default is fixed or provisioned. Restricted function MGs may ignore frequency values they are incapable of generating.

Cuervo, et al.

Standards Track

[Page 156]

E.9.4 Statistics

None

E.9.5 Procedures

If the MGC sets an EventsDescriptor containing a hook state transition event (on-hook or off-hook) with the "strict" (0x0001) parameter set to "failWrong", and the hook state is already what the transition implies, the execution of the command containing that EventsDescriptor fails. The MG SHALL include error code 540 "Unexpected initial hook state" in its reponse.

E.9.6 Error Code

This package defines a new error code:

540 - Unexpected initial hook state
The procedure for use of this code is given in section E.9.5.

E.10 Basic Continuity Package

PackageID: ct (0x000a)

Version: 1 Extends: None

This package defines events and signals for continuity test. The continuity test includes provision of either a loopback or transceiver functionality.

E.10.1 Properties

None

E.10.2 Events

Completion

EventID: cmp, 0x0005

This event detects test completion of continuity test.

EventDescriptor parameters

None

ObservedEventsDescriptor parameters

Cuervo, et al.

Standards Track

[Page 157]

```
Result
```

ParameterID: res (0x0008)

Type: Enumeration

Possible values: success (0x0001), failure (0x0000)

E.10.3 Signals

Continuity test

SignalID: ct (0x0003)

Initiates sending of continuity test tone on the termination to which it is applied.

Signal Type: TimeOut

Default value is provisioned

Additional Parameters:

None

Respond

SignalID: rsp (0x0004)

The signal is used to respond to a continuity test . See section $\hbox{E.10.5}$ for further explanation.

Signal Type: On/Off

Default duration is provisioned

Additional Parameters:

None.

E.10.4 Statistics

None

E.10.5 Procedures

When a MGC wants to initiate a continuity test, it sends a command to the MG containing

- * a signals descriptor with the ct signal, and
- * an events descriptor containing the cmp event.

Upon reception of a command containing the ct signal and cmp event, the MG initiates the continuity test tone for the specified termination. If the return tone is detected and any other required conditions are satisfied before the signal times out, the cmp event shall be generated with the value of the result parameter equal to success. In all other cases, the cmp event shall be generated with the value of the result parameter equal to failure.

When a MGC wants the MG to respond to a continuity test, it sends a command to the MG containing a signals descriptor with the rsp signal. Upon reception of a command with the rsp signal, the MG either applies a loopback or (for 2-wire circuits) awaits reception of a continuity test tone. In the loopback case, any incoming information shall be reflected back as outgoing information. In the 2-wire case, any time the appropriate test tone is received, the appropriate response tone should be sent. The MGC determines when to remove the rsp signal.

When a continuity test is performed on a termination, no echo devices or codecs shall be active on that termination.

Performing voice path assurance as part of continuity testing is provisioned by bilateral agreement between network operators.

E.11 Network Package

PackageID: nt (0x000b)

Version: 1 Extends: None

This package defines properties of network terminations independent of network type.

E.11.1 Properties

Maximum Jitter Buffer
----PropertyID: jit (0x0007)

This property puts a maximum size on the jitter buffer.

Cuervo, et al. Standards Track [Page 159]

Type: integer in milliseconds

Possible Values: This property is specified in milliseconds.

Defined In: LocalControlDescriptor

Characteristics: read/write

E.11.2 Events

network failure

EventID: netfail, 0x0005

The termination generates this event upon detection of a failure due to external or internal network reasons.

EventDescriptor parameters

None

ObservedEventsDescriptor parameters

cause

ParameterID: cs (0x0001)

Type: String

Possible values: any text string

This parameter may be included with the failure event to provide diagnostic information on the reason of failure.

quality alert

EventID: qualert, 0x0006

This property allows the MG to indicate a loss of quality of the network connection. The MG may do this by measuring packet loss, interarrival jitter, propogation delay and then indicating this using a percentage of quality loss.

Cuervo, et al.

Standards Track

[Page 160]

EventDescriptor parameters

Threshold

ParameterId: th (0x0001)

Type: integer

Possible Values: threshold for percent of quality loss measured, calculated based on a provisioned method, that could take into consideration packet loss, jitter, and delay for example. Event is triggered when calculation exceeds the threshold.

ObservedEventsDescriptor parameters

Threshold

ParameterId: th (0x0001)

Type: integer

Possible Values: percent of quality loss measured, calculated based on a provisioned method, that could take into consideration packet loss, jitter, and delay for example.

E.11.3 Signals

none

E.11.4 Statistics

Duration

StatisticsID: dur (0x0001)

Description: Provides duration of time the termination has been in

the context.

Type: Double, in milliseconds

Octets Sent

StatisticID: os (0x0002)

Type: double

Possible Values: any 64 bit integer

Cuervo, et al. Standards Track [Page 161]

Octets Received

StatisticID: or (0x0003)

Type: double

Possible Values: any 64 bit integer

E.11.5 Procedures

none

E.12 RTP Package

PackageID: rtp (0x000c)

Version: 1

Extends: Network Package version 1

This package is used to support packet based multimedia data transfer by means of the Real-time Transport Protocol (RTP) [RFC 1889].

E.12.1 Properties

None

E.12.2 Events

Payload Transition

EventID: pltrans, 0x0001

This event detects and notifies when there is a transition of the RTP payload format from one format to another.

EventDescriptor parameters

None

 ${\tt ObservedEventsDescriptor\ parameters}$

rtppayload

ParameterID: rtppltype, 0x01

Type: list of enumerated types.

Possible values: The encoding method shall be specified by using one or several valid encoding names, as defined in the RTP AV Profile or registered with IANA.

Cuervo, et al. Standards Track

[Page 162]

E.12.3 Signals

None

E.12.4 Statistics

Packets Sent

StatisticID: ps (0x0004)

Type: double

Possible Values: any 64 bit integer

Packets Received

StatisticID: pr (0x0005)

Type: double

Possible Values: any 64 bit integer

Packet Loss

StatisticID: pl (0x0006)

Describes the current rate of packet loss on an RTP stream, as defined in IETF RFC 1889. Packet loss is expressed as percentage value: number of packets lost in the interval between two reception reports, divided by the number of packets expected during that interval.

Type: double

Possible Values: a 32 bit whole number and a 32 bit fraction.

Jitter

StatisticID: jit (0x0007)

Requests the current value of the interarrival jitter on an RTP stream as defined in IETF RFC 1889. Jitter measures the variation in interarrival time for RTP data packets.

Delay

StatisticID:delay (0x0008)

Cuervo, et al.

Standards Track

[Page 163]

Requests the current value of packet propagation delay expressed in timestamp units. Same as average latency.

E.12.5 Procedures

none

E.13 TDM Circuit Package

PackageID: tdmc (0x000d)

Version: 1

Extends: Network Package version 1

This package is used to support TDM circuit terminations.

E.13.1 Properties

Echo Cancellation

PropertyID: ec (0x0008)

By default, the telephony gateways always perform echo cancellation. However, it is necessary, for some calls, to turn off these operations.

Type: boolean

Possible Values:

"on" (when the echo cancellation is requested) and

"off" (when it is turned off.)

The default is "on".

Defined In: LocalControlDescriptor

Characteristics: read/write

Gain Control

PropertyID: gain (0x000a)

Gain control, or usage of of signal level adaptation and noise level reduction is used to adapt the level of the signal. However, it is necessary, for example for modem calls, to turn off this function.

Type: enumeration (integer)

Cuervo, et al.

Standards Track

[Page 164]

Possible Values:

The gain control parameter may either be specified as "automatic" (0xffffffff), or as an explicit number of decibels of gain (any other integer value). The default is provisioned in the MG.

Defined In: LocalControlDescriptor

Characteristics: read/write

E.13.2 Events

none

E.13.3 Signals

none

E.13.4 Statistics

None

E.13.5 Procedures

None

APPENDIX A EXAMPLE CALL FLOWS (INFORMATIVE)

All Megaco implementors must read the normative part of this document carefully before implementing from it. No one should use the examples in this section as stand-alone explanations of how to create protocol messages.

The examples in this section use SDP for encoding of the Local and Remote stream descriptors. SDP is defined in RFC 2327. If there is any discrepancy between the SDP in the examples, and RFC 2327, the RFC should be consulted for correctness. Audio profiles used are those defined in RFC 1890, and others registered with IANA. For example, G.711 A-law is called PCMA in the SDP, and is assigned profile 0. G.723 is profile 4, and H263 is profile 34. See also

http://www.isi.edu/in-notes/iana/assignments/rtp-parameters

A.1 Residential Gateway to Residential Gateway Call

This example scenario illustrates the use of the elements of the protocol to set up a Residential Gateway to Residential Gateway call over an IP-based network. For simplicity, this example assumes that both Residential Gateways involved in the call are controlled by the same Media Gateway Controller.

A.1.1 Programming Residential GW Analog Line Terminations for Idle Behavior

The following illustrates the API invocations from the Media Gateway Controller and Media Gateways to get the Terminations in this scenario programmed for idle behavior. Both the originating and terminating Media Gateways have idle AnalogLine Terminations programmed to look for call initiation events (i.e.-offhook) by using the Modify Command with the appropriate parameters. The null Context is used to indicate that the Terminations are not yet involved in a Context. The ROOT termination is used to indicate the entire MG instead of a termination within the MG.

In this example, MG1 has the IP address 124.124.124.222, MG2 is 125.125.125.111, and the MGC is 123.123.123.4. The default Megaco port is 55555 for all three.

Cuervo, et al. Standards Track [Page 166]

```
1. An MG registers with an MGC using the ServiceChange command:
MG1 to MGC:
MEGACO/1 [124.124.124.222]
Transaction = 9998 {
    Context = - {
        ServiceChange = ROOT {Services {
            Method=Restart,
            ServiceChangeAddress=55555, Profile=ResGW/1}
   }
2. The MGC sends a reply:
MGC to MG1:
MEGACO/1 [123.123.123.4]:55555
Reply = 9998 {
   Context = - {ServiceChange = ROOT {
     Services {ServiceChangeAddress=55555, Profile=ResGW/1} } }
3. The MGC programs a Termination in the NULL context. The
terminationId is A4444, the streamId is 1, the requestId in the
Events descriptor is 2222. The mId is the identifier of the sender of this message, in this case, it is the IP address and port
[123.123.123.4]:55555. Mode for this stream is set to SendReceive.
"al" is the analog line supervision package.
MGC to MG1:
MEGACO/1 [123.123.123.4]:55555
Transaction = 9999 {
    Context = - {
        Modify = A4444 {
            Media { Stream = 1 {
                      LocalControl {
                          Mode = SendReceive,
                          tdmc/gain=2, ; in dB,
                          tdmc/ec=on
                      },
                      Local {
v=0
c=IN IP4 $
m=audio $ RTP/AVP 0
a=fmtp:PCMU VAD=X-NNVAD ; special voice activity
                         ; detection algorithm
```

```
}
}
Events = 2222 {al/of}
}
}
```

The dialplan script could have been loaded into the MG previously. Its function would be to wait for the OffHook, turn on dialtone and start collecting DTMF digits. However in this example, we use the digit map, which is put into place after the offhook is detected (step 5 below).

Note that the embedded EventsDescriptor could have been used to combine steps 3 and 4 with steps 8 and 9, eliminating steps 6 and 7.

4. The MG1 accepts the Modify with this reply:

```
MG1 to MGC:
MEGACO/1 [124.124.124.222]:55555
Reply = 9999 {
   Context = - {Modify = A4444}}
```

- 5. A similar exchange happens between MG2 and the MGC, resulting in an idle Termination called A5555.
- A.1.2 Collecting Originator Digits and Initiating Termination

The following builds upon the previously shown conditions. It illustrates the transactions from the Media Gateway Controller and originating Media Gateway (MG1) to get the originating Termination (A4444) through the stages of digit collection required to initiate a connection to the terminating Media Gateway (MG2).

6. MG1 detects an offhook event from User 1 and reports it to the Media Gateway Controller via the Notify Command.

```
MG1 to MGC:
MEGACO/1 [124.124.124.222]:55555
Transaction = 10000 {
   Context = - {
      Notify = A4444 {ObservedEvents = 2222 {
            19990729T22000000:al/of}}
   }
}
```

```
7. And the Notify is acknowledged.
MGC to MG1:
MEGACO/1 [123.123.123.4]:55555
Reply = 10000 {
   Context = - {Notify = A4444}
8. The MGC Modifies the termination to play dial tone, to look for
digits according to Dialplan0 and to look for the on-hook event now.
MGC to MG1:
MEGACO/1 [123.123.123.4]:55555
Transaction = 10001 {
   Context = - {
        Modify = A4444 {
            Events = 2223 {
                al/on, dd/ce {DigitMap=Dialplan0}
            Signals {cg/dt},
            DigitMap= Dialplan0{
(0 | 00 | [1-7]xxx | 8xxxxxxx | Fxxxxxxx | Exx | 91xxxxxxxxxx | 9011x.) }
        }
9. And the Modify is acknowledged.
MG1 to MGC:
MEGACO/1 [124.124.124.222]:55555
Reply = 10001 {
   Context = - {Modify = A4444}
}
10. Next, digits are accumulated by MG1 as they are dialed by User 1.
Dialtone is stopped upon detection of the first digit. When an
appropriate match is made of collected digits against the currently
programmed Dialplan for A4444, another Notify is sent to the Media
Gateway Controller.
MG1 to MGC:
MEGACO/1 [124.124.124.222]:55555
Transaction = 10002 {
  Context = - {
      Notify = A4444 {ObservedEvents =2223 {
         19990729T22010001:dd/ce{ds="916135551212",Meth=FM}}}
   }
```

11. And the Notify is acknowledged.

```
MGC to MG1:
MEGACO/1 [123.123.123.4]:55555
Reply = 10002 {
    Context = - {Notify = A4444}}
```

12. The controller then analyses the digits and determines that a connection needs to be made from MG1 to MG2. Both the TDM termination A4444, and an RTP termination are added to a new context in MG1. Mode is ReceiveOnly since Remote descriptor values are not yet specified. Preferred codecs are in the MGC's preferred order of choice.

```
MGC to MG1:
MEGACO/1 [123.123.123.4]:55555
Transaction = 10003 {
    Context = $ {
       Add = A4444,
       Add = $ {
           Media {
             Stream = 1 {
                  LocalControl {
                      Mode = ReceiveOnly,
                      nt/jit=40 ; in ms
                  Local {
v=0
c=IN IP4 $
m=audio $ RTP/AVP 4
a=ptime:30
c=IN IP4 $
m=audio $ RTP/AVP 0
             }
          }
       }
   }
}
```

 ${\tt NOTE}$ - The MGC states its preferred parameter values as a series of sdp blocks in Local. The MG fills in the Local Descriptor in the Reply.

```
13. MG1 acknowledges the new Termination and fills in the Local IP
address and UDP port. It also makes a choice for the codec based on
the MGC preferences in Local. MG1 sets the RTP port to 2222.
MEGACO/1 [124.124.124.222]:55555
Reply = 10003 {
  Context = 2000 {
     Add = A4444,
     Add=A4445{
         Media {
             Stream = 1 {
                 Local {
v=0
c=IN IP4 124.124.124.222
m=audio 2222 RTP/AVP 4
a=ptime:30
a=recvonly
                 } ; RTP profile for G.723 is 4
         }
      }
   }
14. The MGC will now associate A5555 with a new Context on MG2, and
establish an RTP Stream (i.e, A5556 will be assigned), SendReceive
connection through to the originating user, User 1. The MGC also sets
ring on A5555.
MGC to MG2:
MEGACO/1 [123.123.123.4]:55555
Transaction = 50003 {
   Context = $ {
       Add = A5555 { Media {
            Stream = 1 {
                LocalControl {Mode = SendReceive} }},
             Events=1234\{al/of\},
            Signals {al/ri}
            },
       Add = $ {Media {
            Stream = 1 {
                 LocalControl {
                   Mode = SendReceive,
                   nt/jit=40 ; in ms
                 },
                 Local {
v=0
c=IN IP4 $
m=audio $ RTP/AVP 4
```

[Page 172]

Cuervo, et al.

```
a=ptime:30
                 Remote {
v=0
c=IN IP4 124.124.124.222
m=audio 2222 RTP/AVP 4
a=ptime:30
                 } ; RTP profile for G.723 is 4
          }
      }
   }
15. This is acknowledged. The stream port number is different from
the control port number. In this case it is 1111 (in the SDP).
MG2 to MGC:
MEGACO/1 [124.124.124.222]:55555
Reply = 50003 {
   Context = 5000 {
    Add = A5555,
      Add = A5556{
         Media {
            Stream = 1 {
               Local {
v=0
c=IN IP4 125.125.125.111
m=audio 1111 RTP/AVP 4
            } ; RTP profile for G723 is 4
       }
   }
}
16. The above IPAddr and UDPport need to be given to MG1 now.
MGC to MG1:
MEGACO/1 [123.123.123.4]:55555
Transaction = 10005 {
 Context = 2000 {
   Modify = A4444 {
     Signals {cg/rt}
   Modify = A4445 {
       Media {
           Stream = 1 {
```

Standards Track

```
Remote {
v=0
c=IN IP4 125.125.125.111
m=audio 1111 RTP/AVP 4
           } ; RTP profile for G723 is 4
   }
 }
}
MG1 to MGC:
MEGACO/1 [124.124.124.222]:55555
Reply = 10005 {
  Context = 2000 {Modify = A4444, Modify = A4445}
17. The two gateways are now connected and User 1 hears the RingBack.
The MG2 now waits until User2 picks up the receiver and then the
two-way call is established.
From MG2 to MGC:
MEGACO/1 [125.125.125.111]:55555
Transaction = 50005 {
   Context = 5000 {
      Notify = A5555 {ObservedEvents =1234 {
         19990729T22020002:al/of}}
From MGC to MG2:
MEGACO/1 [123.123.123.4]:55555
Reply = 50005 {
   Context = - {Notify = A5555}
From MGC to MG2:
MEGACO/1 [123.123.123.4]:55555
Transaction = 50006 {
  Context = 5000 {
     Modify = A5555 {
        Events = 1235 \{al/on\},
        Signals { } ; to turn off ringing
     }
   }
```

```
}
From MG2 to MGC:
MEGACO/1 [125.125.125.111]:55555
Reply = 50006 {
Context = 5000 {Modify = A4445}
18. Change mode on MG1 to SendReceive, and stop the ringback.
MGC to MG1:
MEGACO/1 [123.123.123.4]:55555
Transaction = 10006 {
   Context = 2000 {
     Modify = A4445 {
        Media {
            Stream = 1 {
               LocalControl {
                 Mode=SendReceive
            }
     Modify = A4444 {
        Signals { }
from MG1 to MGC:
MEGACO/1 [124.124.124.222]:55555
Reply = 10006 {
   Context = 2000 {Modify = A4445, Modify = A4444}}
19. The MGC decides to Audit the RTP termination on MG2.
MEGACO/1 [123.123.123.4]:55555
Transaction = 50007 {
  Context = - {AuditValue = A5556{
     Audit{Media, DigitMap, Events, Signals, Packages, Statistics
} }
   }
}
```

[Page 175]

Cuervo, et al.

```
20. The MG2 replies.
MEGACO/1 [125.125.125.111]:55555
Reply = 50007 {
  Context = - {
AuditValue = A5556 {
         Media {
             TerminationState { ServiceStates = InService,
                Buffer = OFF },
             Stream = 1 {
                LocalControl { Mode = SendReceive,
                   nt/jit=40 },
                 Local {
v=0
c=IN IP4 125.125.125.111
m=audio 1111 RTP/AVP 4
a=ptime:30
                Remote {
v=0
c=IN IP4 124.124.124.222
m=audio 2222 RTP/AVP 4
a=ptime:30
                } } } ,
         Events,
         Signals,
         DigitMap,
          Packages {nt-1, rtp-1},
          Statistics { rtp/ps=1200, ; packets sent
                       nt/os=62300, ; octets sent
                       rtp/pr=700, ; packets received
                      nt/or=45100, ; octets received
                      rtp/pl=0.2, ; % packet loss
                       rtp/jit=20,
                       rtp/delay=40 } ; avg latency
      }
   }
21. When the MGC receives an onhook signal from one of the MGs, it
brings down the call. In this example, the user at MG2 hangs up
first.
From MG2 to MGC:
MEGACO/1 [125.125.125.111]:55555
Transaction = 50008 {
  Context = 5000 {
```

Standards Track

```
Notify = A5555 {ObservedEvents =1235 {
         19990729T24020002:al/on}
}
From MGC to MG2:
MEGACO/1 [123.123.123.4]:55555
Reply = 50008 {
   Context = - {Notify = A5555}
22. The MGC now sends both MGs a Subtract to take down the call. Only
the subtracts to MG2 are shown here. Each termination has its own set
of statistics that it gathers. An MGC may not need to request both to
be returned. A5555 is a physical termination, and A5556 is an RTP
termination.
From MGC to MG2:
MEGACO/1 [123.123.123.4]:55555
Transaction = 50009 {
   Context = 5000 {
     Subtract = A5555 {Audit{Statistics}},
     Subtract = A5556 {Audit{Statistics}}
From MG2 to MGC:
MEGACO/1 [125.125.125.111]:55555
Reply = 50009 {
   Context = 5000 {
    Subtract = A5555 {
         Statistics {
            nt/os=45123, ; Octets Sent
             nt/dur=40 ; in seconds
       Subtract = A5556 {
         Statistics {
            rtp/ps=1245, ; packets sent
            nt/os=62345, ; octets sent
             rtp/pr=780, ; packets received
             nt/or=45123, ; octets received
             rtp/pl=10, ; % packets lost
             rtp/jit=27,
```

```
rtp/delay=48 ; average latency
     }
}
```

23. The MGC now sets up both MG1 and MG2 to be ready to detect the $\,$ next off-hook event. See step 1. Note that this could be the default state of a termination in the null context, and if this were the case, no message need be sent from the MGC to the MG. Once a termination returns to the null context, it goes back to the default termination values for that termination.

Standards Track Cuervo, et al.

[Page 177]

Authors' Addresses

Fernando Cuervo Nortel Networks P.O. Box 3511, Station C Ottawa, ON K1Y 4H7 Canada

E-mail: cuervo@nortelnetworks.com

Nancy Greene Nortel Networks P.O. Box 3511, Station C Ottawa, ON K1Y 4H7 Canada

E-mail: ngreene@nortelnetworks.com

Christian Huitema*
Microsoft Corporation
One Microsoft Way
Redmond, WA 98052-6399
USA

E-mail: huitema@microsoft.com

* The contribution of Christian Huitema was developed while he was employed by Telcordia Technologies.

Abdallah Rayhan Nortel Networks P.O. Box 3511, Station C Ottawa, ON K1Y 4H7 Canada

E-mail: arayhan@nortelnetworks.com

Brian Rosen Marconi 1000 FORE Drive Warrendale, PA 15086 USA

E-mail: brian.rosen@marconi.com

John Segers
Lucent Technologies, Room HE 303
Dept. Forward Looking Work
P.O. Box 18, 1270 AA Huizen
The Netherlands
E-mail: jsegers@lucent.com

[Page 179]

Full Copyright Statement

Copyright (C) The Internet Society (2000). All Rights Reserved.

This document and translations of it may be copied and furnished to others, and derivative works that comment on or otherwise explain it or assist in its implementation may be prepared, copied, published and distributed, in whole or in part, without restriction of any kind, provided that the above copyright notice and this paragraph are included on all such copies and derivative works. However, this document itself may not be modified in any way, such as by removing the copyright notice or references to the Internet Society or other Internet organizations, except as needed for the purpose of developing Internet standards in which case the procedures for copyrights defined in the Internet Standards process must be followed, or as required to translate it into languages other than English.

The limited permissions granted above are perpetual and will not be revoked by the Internet Society or its successors or assigns.

This document and the information contained herein is provided on an "AS IS" basis and THE INTERNET SOCIETY AND THE INTERNET ENGINEERING TASK FORCE DISCLAIMS ALL WARRANTIES, EXPRESS OR IMPLIED, INCLUDING BUT NOT LIMITED TO ANY WARRANTY THAT THE USE OF THE INFORMATION HEREIN WILL NOT INFRINGE ANY RIGHTS OR ANY IMPLIED WARRANTIES OF MERCHANTABILITY OR FITNESS FOR A PARTICULAR PURPOSE.

Acknowledgement

Funding for the RFC Editor function is currently provided by the Internet Society.